

JEWELLERY SHOP WEBSITE USING PHP
A MINI-PROJECT REPORT

Submitted by

YOKESH.R

200701303

in partial fulfillment of the award of the degree

of

BACHELOR OF ENGINEERING

IN

COMPUTER SCIENCE AND ENGINEERING



BONAFIDE CERTIFICATE

Certified that this project **“JEWELLERY SHOP WEBSITE”** is the bonafide work of **“YOKESH.R (200701303)”** who carried out the project work under my supervision.

Submitted for the Practical Examination held on _____.

SIGNATURE

Mr.M.JAGADEESH, M.Tech.,(Ph.D.,)

ASSISTANT PROFESSOR

FACULTY INCHARGE,

Dept. of Computer Science and Engg.,

Rajalakshmi Engineering College,

Chennai.

INTERNAL EXAMINER

EXTERNAL EXAMINER

ABSTRACT

The purpose of College Event Management System is to automate the existing manual system by the help of computerized equipments and full-fledged computer software, fulfilling their requirements, so that their valuable data/information can be stored for a longer period with easy accessing and manipulation of the same. The required software and hardware are easily available and easy to work with. On college and university campuses, events are happening all the time, whether student- or faculty-focused, and often through in-house or third parties and vendors.

College Event Management System, as described above, can lead to error free, secure, reliable and fast management system. It can assist the user to concentrate on their other activities rather to concentrate on the record keeping. Thus it will help organization in better utilization of resources. The organization can maintain computerized records without redundant entries. That means that one need not be distracted by information that is not relevant, while being able to reach the information

The aim is to automate its existing manual system by the help of computerized equipments and full-fledged computer software, fulfilling their requirements, so that their valuable data/information can be stored for a longer period with easy accessing and manipulation of the same. Basically the project describes how to manage for good performance and better services for the clients. The registered details of the event are shown clearly which makes it easier to modify the entered details.

ACKNOWLEDGEMENT

We thank the almighty God for the successful completion of the project. We would like to extend our sincere thanks to our Chairman, **Mr. S. MEGANATHAN, B.E, F.I.E**, for his sincere endeavor in educating us in his premier institution.

We express our gratitude to our beloved and respected Chairperson, **Dr. (Mrs.) THANGAM MEGANATHAN, M.A., M.Phil., Ph.D.**, and our Vice-Chairman **Mr.M. ABHAY SHANKAR, B.E., M.S**, for their enthusiastic motivation which inspired us a lot towards completing this project.

Our sincere thanks to **Dr. S.N. MURUGESAN, M.E., Ph.D.**, our beloved Principal for his kind support and facilities provided to complete our work in time.

We thank our Head of the Department, **Dr. P. KUMAR, M.E., Ph.D.**, for his invaluable guidance and encouragement for the successful completion of this project.

We convey our sincere and deepest gratitude to our internal guide, **Mr.M.JAGADEESH M.Tech., Ph.D.**, for his valuable guidance, ideas and advice throughout the course of the project.

Finally, we express our gratitude to our parents and friends for extending their full support.

YOKESH.R

200701303

TABLE OF CONTENTS

CHAPTER NO	TITLE	PAGE NO
1	INTRODUCTION	
1.1	INTRODUCTION	1
1.2	SCOPE OF THE WORK	2
1.3	PROBLEM STATEMENT	3
1.4	AIM AND OBJECTIVE	3
2	SYSTEM SPECIFICATIONS	
2.1	HARDWARE SPECIFICATIONS	4
2.2	SOFTWARE SPECIFICATIONS	4
3	MODULE DESCRIPTION	5
4	SOURCE CODE	6
5	OUTPUT SCREENSHOTS	48
6	CONCLUSION	50
7	FUTURE SCOPE	50
8	REFERENCES	51

1.INTRODUCTION

Online Jewellery Shop is basically used to build an application program which help people to find and buy latest design of *jewellery* with different categories like Gold Silver, Diamond . It is useful in the way that it makes an easier way to buy products online.Today most of the *jewellery shop* is useful for shopping site. The admin have lots of paper work and they are using desktop, spread sheet like MS Excel application to manage data in soft copy about user record. In this proposed *jewellery System* it will run in server and user can handle whole the registration activities. It has facilities to generate various types of reports (like pdf, excel) which are required by the management during event organizing.This application maintains the centralized database so that any changes done at a location reflects immediately. This is an online tool so more than one user can login into system and use the tool simultaneously.The aim of this application is to reduce the manual effort needed to manage transactions and historical data used in various gods owns. Also this application provides an interface to users to view the details about events.

1.2 SCOPE OF THE WORK:

The scope of this system is to provide user comfortable environment of Purchasing and selling products and services over the internet without the need of good physically to the market is what online shopping all about. Online shopping is just like are tail store shopping that we do by going to the market, but it is done through the internet. Online shopping has made shopping painless and added more fun. Online stores offer product description, pictures, comparisons, price and much more. and the benefits of online shopping is that by having direct access to consumer, the online stores can offer products that cater to the needs of consumer, cookies can be used for tracking the customer selection over the internet or what is of their interest when they visit the site again. Online shopping makes use of digital technology for managing the flow of information, products, and payment between consumer, site owners and suppliers. Online shopping can be either B2B (business to business) or B2C (business to consumer) Shopping cart is one of the important facility provided in online shopping, this lets customer to browse different goods and services and once they select an item to purchase they can place the item in shopping cart, and continue browsing till the final selection have in the database. Limited access is available to the operator. As this is generic software it can be used by a wide variety of outlets (Retailers and Wholesalers) to automate the process of manually maintaining the records related to the subject of maintaining the stock and cash flow.

1.3 PROBLEM STATEMENT

Shopping cart is one of the important facility provided in online shopping, this lets customer to browse different goods and services and once they select an item to purchase they can place the item in shopping cart, and continue browsing till the final selection have in the database. Limited access is available to the operator. As this is generic software it can be used by a wide variety of outlets (Retailers and Wholesalers) to automate the process of manually maintaining the records related to the subject of maintaining the stock and cash flow

1.4 AIM AND OBJECTIVE:

An Online Jewellery Shop The main goal of this project was to create shopping cart, which allows customers to shop and purchase the Jewellery products online. Moreover, the project is also designed in such a way it lets managers manage the products information. Customers can orders products, and they will be contacted to further process the order

2.SYSTEM SPECIFICATIONS

2.1 HARDWARE SPECIFICATIONS:

Processor	:	I3 8th gen (minimum)
Memory Size	:	8 GB (Minimum)
SSD	:	256 GB (Minimum)

2.2 SOFTWARE SPECIFICATIONS:

Operating System	:	WINDOWS 11
Front – End	:	PHP
Back – End	:	MYSQL
Language	:	SQL

3.MODULE DESCRIPTION

HOME:

It displays the jewellery shop website and contains information regarding it .

CART:

It displays the information about what jewellery we have selected in it.

LOGIN:

It contains the information about user details ,account access,etc.,

ADMIN:

Admin has the power to change contents in th website and can view purchase order and details about the user

VIEW PRODUCT:

It contains all the information of the product regarding size,quantity,rate.

SEARCH:

This module is used to enter the event name and display the registered details of the particular event.

VIEW ORDER:

Users can view the order summary of the products what they have purchased.

4.SOURCE CODE:

Index.php:

```
<!DOCTYPE html>

<html lang="en">

<?php session_start() ?>

<?php

    include 'header.php'

?>

<body class="hold-transition layout-fixed layout-navbar-fixed layout-footer-fixed sidebar-collapse">

<div class="wrapper">

    <?php include 'topbar.php' ?>

    <!-- Content Wrapper. Contains page content -->

    <div class="content-wrapper">

        <div class="toast" id="alert_toast" role="alert" aria-live="assertive" aria-atomic="true">

            <div class="toast-body text-white">

                </div>

            </div>

        </div>

        <div id="toastsContainerTopRight" class="toasts-top-right fixed"></div>

    <!-- Content Header (Page header) -->

    <div class="content-header">
```

```

<div class="container-md">

  <div class="row mb-2">

    <div class="col-sm-6">

      <!-- <h1 class="m-0"><?php echo $title ?></h1> -->

    </div><!-- /.col -->

  </div><!-- /.row -->

  <hr class="border-primary">

</div><!-- /.container-fluid -->

</div>

<!-- /.content-header -->

<!-- Main content -->

<section class="content">

  <div class="container-md">

    <?php

      $page = isset($_GET['page']) ? $_GET['page'] : 'home';

      include $page.'.php';

    ?>

  </div><!-- /. container-fluid -->

</section>

<!-- /.content -->

```

```

<div class="modal fade" id="confirm_modal" role='dialog'>

<div class="modal-dialog modal-md" role="document">

  <div class="modal-content">

    <div class="modal-header">

      <h5 class="modal-title">Confirmation</h5>

    </div>

    <div class="modal-body">

      <div id="delete_content"></div>

    </div>

    <div class="modal-footer">

      <button type="button" class="btn btn-primary" id='confirm' onclick="">Continue</button>

      <button type="button" class="btn btn-secondary" data-dismiss="modal">Close</button>

    </div>

  </div>

</div>

</div>

<div class="modal fade" id="uni_modal" role='dialog'>

<div class="modal-dialog modal-md" role="document">

  <div class="modal-content">

    <div class="modal-header">

      <h5 class="modal-title"></h5>

    </div>

```

```

<div class="modal-body">

</div>

<div class="modal-footer">

    <button type="button" class="btn btn-primary" id='submit' onclick="$('#uni_modal
form').submit() ">Save</button>

    <button type="button" class="btn btn-secondary" data-dismiss="modal">Cancel</button>

</div>

</div>

</div>

</div>

<div class="modal fade" id="uni_modal_right" role='dialog'>

<div class="modal-dialog modal-full-height modal-md" role="document">

<div class="modal-content">

<div class="modal-header">

<h5 class="modal-title"></h5>

<button type="button" class="close" data-dismiss="modal" aria-label="Close">

<span class="fa fa-arrow-right"></span>

</button>

</div>

<div class="modal-body">

</div>

</div>

</div>

```

```

</div>

<div class="modal fade" id="viewer_modal" role='dialog'>

  <div class="modal-dialog modal-md" role="document">

    <div class="modal-content">

      <button type="button" class="btn-close" data-dismiss="modal"><span class="fa fa-
times"></span></button>

      <img src="" alt="">

    </div>

  </div>

</div>

</div>

<!-- /.content-wrapper -->


<!-- Control Sidebar -->

<aside class="control-sidebar control-sidebar-dark">

  <!-- Control sidebar content goes here -->

</aside>

<!-- /.control-sidebar -->


<!-- Main Footer -->

<footer class="main-footer">

  <strong>Copyright &copy; 2020 <a href="https://1sourcecodr.blogspot.com/">1 source
code</a>.</strong>

```

All rights reserved.

```
<div class="float-right d-none d-sm-inline-block">
```

```
<b>Online Jewelry Shop</b>
```

```
</div>
```

```
</footer>
```

```
</div>
```

```
<!-- ./wrapper -->
```

```
<!-- REQUIRED SCRIPTS -->
```

```
<!-- jQuery -->
```

```
<!-- Bootstrap -->
```

```
<?php include 'footer.php' ?>
```

```
</body>
```

```
</html>
```

Header.php:


```

<head>

<meta charset="utf-8">

<meta name="viewport" content="width=device-width, initial-scale=1">

<?php

ob_start();

$title = isset($_GET['page']) ? ucwords(str_replace("_", " ", $_GET['page'])) : "Home";

?>

<title><?php echo $title ?> | Online Jewelry Shop System</title>

<?php ob_end_flush() ?>

<!-- Google Font: Source Sans Pro -->

<link rel="stylesheet"
href="https://fonts.googleapis.com/css?family=Source+Sans+Pro:300,400,400i,700&display=fallb
ack">

<!-- Font Awesome Icons -->

<link rel="stylesheet" href="assets/plugins/fontawesome-free/css/all.min.css">

<!-- overlayScrollbars -->

<link rel="stylesheet" href="assets/plugins/overlayScrollbars/css/OverlayScrollbars.min.css">

<!-- DataTables -->

<link rel="stylesheet" href="assets/plugins/datatables-bs4/css/dataTables.bootstrap4.min.css">

<link rel="stylesheet" href="assets/plugins/datatables-responsive/css/dataTables.bootstrap4.min.css">

<link rel="stylesheet" href="assets/plugins/datatables-buttons/css/buttons.bootstrap4.min.css">

<!-- Select2 -->

```

```
<link rel="stylesheet" href="assets/plugins/select2/css/select2.min.css">

<link rel="stylesheet" href="assets/plugins/select2-bootstrap4-theme/select2-bootstrap4.min.css">

<!-- SweetAlert2 -->

<link rel="stylesheet" href="assets/plugins/sweetalert2-theme-bootstrap-4/bootstrap-4.min.css">

<!-- Toastr -->

<link rel="stylesheet" href="assets/plugins/toastr/toastr.min.css">

<!-- dropzonejs -->

<link rel="stylesheet" href="assets/plugins/dropzone/min/dropzone.min.css">

<!-- iCheck for checkboxes and radio inputs -->

<link rel="stylesheet" href="assets/plugins/ichack-bootstrap/ichack-bootstrap.min.css">

<!-- Theme style -->

<link rel="stylesheet" href="assets/dist/css/adminlte.min.css">

<link rel="stylesheet" href="assets/dist/css/styles.css">

<script src="assets/plugins/jquery/jquery.min.js"></script>

<!-- jQuery UI 1.11.4 -->

<script src="assets/plugins/jquery-ui/jquery-ui.min.js"></script>

<!-- summernote -->

<link rel="stylesheet" href="assets/plugins/summernote/summernote-bs4.min.css">

</head>
```

Footer.php:

```

<!-- SweetAlert2 -->

<script src="assets/plugins/sweetalert2/sweetalert2.min.js"></script>

<!-- Toastr -->

<script src="assets/plugins/toastr/toastr.min.js"></script>

<!-- Select2 -->

<script src="assets/plugins/select2/js/select2.full.min.js"></script>

<!-- Summernote -->

<script src="assets/plugins/summernote/summernote-bs4.min.js"></script>

<!-- dropzonejs -->

<script src="assets/plugins/dropzone/min/dropzone.min.js"></script>

<script src="assets/plugins/bs-custom-file-input/bs-custom-file-input.min.js"></script>

<script>

    $(document).ready(function(){

        $('.select2').select2({

            placeholder:"Please select here",

            width: "100%"

        });

    })

    window.start_load = function(){

        $('body').prepend('<div id="preloader2"></div>')

    }

    window.end_load = function(){

```

```

$('#preloader2').fadeOut('fast', function() {

    $(this).remove();

})

}

window.viewer_modal = function($src = ""){

    start_load()

    var t = $src.split('.')

    t = t[1]

    if(t=='mp4'){

        var view = $("<video src='"+$src+"' controls autoplay></video>")

    }else{

        var view = $("<img src='"+$src+"' />")

    }

    $('#viewer_modal .modal-content video,#viewer_modal .modal-content img').remove()

    $('#viewer_modal .modal-content').append(view)

    $('#viewer_modal').modal({

        show:true,

        backdrop:'static',

        keyboard:false,

        focus:true

    })

    end_load()

```

```

}

window.uni_modal = function($title = " , $url="", $size=""){

    start_load()

    $.ajax({

        url:$url,

        error:err=>{

            console.log()

            alert("An error occurred")

        },

        success:function(resp){

            if(resp){

                $('#uni_modal .modal-title').html($title)

                $('#uni_modal .modal-body').html(resp)

                if($size != ""){

                    $('#uni_modal .modal-dialog').addClass($size)

                }else{

                    $('#uni_modal .modal-dialog').removeAttr("class").addClass("modal-dialog modal-
md")

                }

                $('#uni_modal').modal({

                    show:true,

                    backdrop:'static',

```

```

        keyboard:false,

        focus:true

    })

    end_load()

}

}

})

}

window._conf = function($msg=",$func=",$params = []){

    $('#confirm_modal #confirm').attr('onclick',$func+"("+ $params.join(',')+")")

    $('#confirm_modal .modal-body').html($msg)

    $('#confirm_modal').modal('show')

}

window.alert_toast= function($msg = 'TEST',$bg = 'success' ,$pos=""){

var Toast = Swal.mixin({

    toast: true,

    position: $pos || 'top-end',

    showConfirmButton: false,

    timer: 5000

});

    Toast.fire({

```

```

        icon: $bg,

        title: $msg

    })

}

window.load_cart = function(){

$.ajax({

    url:'admin/ajax.php?action=get_cart_count',

    success:function(resp){

        if(resp){

            resp =JSON.parse(resp)

            $('#cart-count').html(resp.count)

            if(Object.keys(resp.list).length > 0 ){

                var ul = $('<ul class="list-group"></ul>')

                Object.keys(resp.list).map(k=>{

                    var li = $('<li class="list-group-item"><div class="item d-flex justify-content-between align-items-center"></div></li>')

                    li.find('.item').append('<div class="cart-img"></div>')

                    li.find('.item').append('<div class="cart-title"><b>'+resp.list[k].pname+'</b></div>')

                    li.find('.item').append('<span><span class="badge badge-primary cart-qty"><b>'+resp.list[k].qty+'</b></span></span>')

                    ul.append(li)

                })

                $('#cart_product').html(ul)

```

```

    }else{

        $('#cart_product').html('<div class="d-block text-center bg-light"><b>No items.</b></div>')

    }

}

}

}))

}

$(function () {

    bsCustomFileInput.init();

load_cart()

    $('#summernote').summernote({

        height: 300,

        toolbar: [

            [ 'style', [ 'style' ] ],

            [ 'font', [ 'bold', 'italic', 'underline', 'strikethrough', 'superscript', 'subscript', 'clear' ] ],

            [ 'fontname', [ 'fontname' ] ],

            [ 'fontsize', [ 'fontsize' ] ],

            [ 'color', [ 'color' ] ],

            [ 'para', [ 'ol', 'ul', 'paragraph', 'height' ] ],

            [ 'table', [ 'table' ] ],

            [ 'view', [ 'undo', 'redo', 'fullscreen', 'codeview', 'help' ] ]

        ]

```



```
}}
```

```
}}
```

```
$('.number').on('input keyup keypress',function(){  
  
    var val = $(this).val()  
  
    val = val.replace(/[^0-9]/, "");  
  
    val = val.replace(/,/g, "");  
  
    val = val > 0 ? parseFloat(val).toLocaleString("en-US") : 0;  
  
    $(this).val(val)  
  
    })
```

```
</script>
```

```
<script src="assets/plugins/bootstrap/js/bootstrap.bundle.min.js"></script>
```

```
<!-- overlayScrollbars -->
```

```
<script src="assets/plugins/overlayScrollbars/js/jquery.overlayScrollbars.min.js"></script>
```

```
<!-- AdminLTE App -->
```

```
<script src="assets/dist/js/adminlte.js"></script>
```

```
<!-- PAGE assets/plugins -->
```

```
<!-- jQuery Mapael -->
```

```
<script src="assets/plugins/jquery-mousewheel/jquery.mousewheel.js"></script>
```

```
<script src="assets/plugins/raphael/raphael.min.js"></script>
```

```
<script src="assets/plugins/jquery-mapael/jquery.mapael.min.js"></script>
```

```

<script src="assets/plugins/jquery-mapael/maps/usa_states.min.js"></script>

<!-- ChartJS -->

<script src="assets/plugins/chart.js/Chart.min.js"></script>


<!-- AdminLTE for demo purposes -->

<script src="assets/dist/js/demo.js"></script>

<!-- AdminLTE dashboard demo (This is only for demo purposes) -->

<script src="assets/dist/js/pages/dashboard2.js"></script>

<!-- DataTables & Plugins -->

<script src="assets/plugins/datatables/jquery.dataTables.min.js"></script>

<script src="assets/plugins/datatables-bs4/js/dataTables.bootstrap4.min.js"></script>

<script src="assets/plugins/datatables-responsive/js/dataTables.responsive.min.js"></script>

<script src="assets/plugins/datatables-responsive/js/responsive.bootstrap4.min.js"></script>

<script src="assets/plugins/datatables-buttons/js/dataTables.buttons.min.js"></script>

<script src="assets/plugins/datatables-buttons/js/buttons.bootstrap4.min.js"></script>

<script src="assets/plugins/jszip/jszip.min.js"></script>

<script src="assets/plugins/pdfmake/pdfmake.min.js"></script>

<script src="assets/plugins/pdfmake/vfs_fonts.js"></script>

<script src="assets/plugins/datatables-buttons/js/buttons.html5.min.js"></script>

<script src="assets/plugins/datatables-buttons/js/buttons.print.min.js"></script>

<script src="assets/plugins/datatables-buttons/js/buttons.colVis.min.js"></script>

```

Cart.php:

```
<?php include 'admin/db_connect.php' ?>
```

```
<style type="text/css">
```

```
.img-field{
```

```
    width: calc(25%);
```

```
    max-height: 25vh;
```

```
    overflow: hidden;
```

```
    display: flex;
```

```
    justify-content: center
```

```
}
```

```
.detail-field{
```

```
    width: calc(50%);
```

```
}
```

```
.amount-field{
```

```
    width: calc(25%);
```

```
    text-align:right;
```

```
    display: flex;
```

```
    align-items: center;
```

```
    justify-content: center;
```

```
}
```

```
.img-field img{
```

```
    max-width: 100%;
```

```
    max-height: 100%;
```

```

    }

.qty-input{

    width: 75px;

    text-align: center;

}

input::-webkit-outer-spin-button,

input::-webkit-inner-spin-button {

    -webkit-appearance: none;

    margin: 0;

}

</style>

<div class="col-lg-12">

    <?php

        $qry = $conn->query("SELECT c.*,p.item_code,p.name as pname FROM cart c inner join
products p on p.id = c.product_id where c.user_id ={'$_SESSION['login_id']}");

        $total = 0;

    ?>

    <div class="row">

        <div class="col-md-8">

            <?php if($qry->num_rows > 0): ?>

                <ul class="list-group">

                    <?php

```

```

while($row= $qry->fetch_array()):

    $total += $row['qty']*$row['price'];

    $size = $conn->query("SELECT * FROM sizes where id = {$row['size_id']}");

    $size = $size->num_rows>0 ? $size->fetch_array()['size'] : 'N/A';

    $colour = $conn->query("SELECT * FROM colours where id = {$row['colour_id']}");

    $colour = $colour->num_rows>0 ? $colour->fetch_array()['color'] : 'N/A';

    $img = array();

    if(isset($row['item_code']) && !empty($row['item_code'])):

        if(is_dir('assets/uploads/products/'.$row['item_code'])):

            $_fs = scandir('assets/uploads/products/'.$row['item_code']);

            foreach($_fs as $k => $v):

                if(is_file('assets/uploads/products/'.$row['item_code'].'/'.$v)
&& !in_array($v,array(' ','..'))):

                    $img[] = 'assets/uploads/products/'.$row['item_code'].'/'.$v;

                endif;

            endforeach;

        endif;

    endif;

?>

<li class="list-group-item" data-id="<?php echo $row['id'] ?>" data-price="<?php echo
$row['price'] ?>">

    <div class="d-flex w-100">

        <div class="img-field mr-4 img-thumbnail rounded">

```

```

rounded">
    " alt="" class="img-fluid

</div>

<div class="detail-field">

    <p>Product Name: <b><?php echo $row['pname'] ?></b></p>

    <p>Price: <b><?php echo number_format($row['price'],2) ?></b></p>

    <p>Size: <b><?php echo $size ?></b></p>

    <p>Color: <b><?php echo $colour ?></b></p>

    <div class="d-flex col-sm-5">

        <span class="btn btn-sm btn-info btn-flat btn-minus"><b><i class="fa fa-
minus"></i></b></span>

        <input type="number" name="qty" id="" class="form-control form-control-sm
qty-input" value="<?php echo $row['qty'] ?>">

        <span class="btn btn-sm btn-info btn-flat btn-plus"><b><i class="fa fa-
plus"></i></b></span>

    </div>

</div>

<div class="amount-field">

    <b class="amount"><?php echo
number_format($row['qty']*$row['price'],2) ?></b>

</div>

    <span class="float-right"><button class="btn btn-sm btn-outline-danger rem_item"
type="button" data-id="<?php echo $row['id'] ?>"><i class="fa fa-trash"></i></button></span>

</div>

</li>

```

```

        <?php endwhile; ?>

    </ul>

    <?php else: ?>

        <center><b>No Item</b></center>

    <?php endif; ?>

</div>

<div class="col-md-4">

    <div class="card mb-4">

        <div class="card-header bg-primary text-white"><b>Total Amount</b></div>

        <div class="card-body">

            <h4 class="text-right"><b id="tamount"><?php echo
number_format($total,2) ?></b></h4>

        </div>

    </div>

    <button class="btn btn-block btn-primary" id="checkout" type="button">Checkout</button>

</div>

</div>

</div>

<script>

    $(''.btn-minus').click(function(){

        start_load()

        var qty = $(this).siblings('input').val()

        qty = qty > 1 ? parseInt(qty) - 1 : 1;

```

```

var input = $(this).siblings('input')

var id = $(this).closest('li').attr('data-id')

$.ajax({

    url:'admin/ajax.php?action=update_cart',

    method:'POST',

    data:{id:id,qty:qty},

    success:function(resp){

        if(resp == 1){

            input.val(qty).trigger('change')

            calc()

            end_load()

        }

    }

})

$('.btn-plus').click(function(){

    start_load()

    var qty = $(this).siblings('input').val()

    qty = parseInt(qty) + 1;

    var input = $(this).siblings('input')

    var id = $(this).closest('li').attr('data-id')

    $.ajax({

```



```

url:'admin/ajax.php?action=update_cart',

method:'POST',

data:{id:id,qty:qty},

success:function(resp){

    if(resp == 1){

        input.val(qty).trigger('change')

        calc()

        end_load()

    }

}

})

})

function calc(){

    $('.qty-input').each(function(){

        var li = $(this).closest('li')

        var price = li.attr('data-price')

        var qty = $(this).val()

        var amount = parseFloat(qty) * parseFloat(price);

        li.find('.amount').text(parseFloat(amount).toLocaleString('en-US',{style:"decimal",maximumFractionDigits:2,minimumFractionDigits:2}))

    })

    var total = 0;

    $('.amount').each(function(){

```

```

        var amount = $(this).text()

        amount = amount.replace(/,/g, "");

        total += parseFloat(amount)

    })

    $('#tamount').text(parseFloat(total).toLocaleString('en-US', {style: "decimal", maximumFractionDigits: 2, minimumFractionDigits: 2}))

    load_cart()

}

$('.rem_item').click(function(){

    _conf("Are you sure to remove this item from cart?", "delete_cart", [$(this).attr('data-id')])

})

function delete_cart($id){

    start_load()

    $.ajax({

        url: 'admin/ajax.php?action=delete_cart',

        method: 'POST',

        data: {id: $id},

        success: function(resp){

            if(resp == 1){

                alert_toast("Item removed from cart", "success");

                setTimeout(function(){ location.reload() }, 750)

            }

        }

    })
}

```

```

    })

}

$('#checkout').click(function(){

    uni_modal('Checkout','manage_order.php');

})

</script>

```

View product.php:

```

<?php

include 'admin/db_connect.php';

$qry = $conn->query("SELECT p.*, c.name as cname,c.description as cdesc FROM products p
inner join categories c on c.id = p.category_id where p.item_code = '{$_GET['c']}' ")-
>fetch_array();

foreach($qry as $k => $v){

    if($k == 'title')

        $k = 'ftitle';

    $$k = $v;

}

$img = array();

if(isset($item_code) && !empty($item_code)):

    if(is_dir('assets/uploads/products/'.$item_code)):

        $_fs = scandir('assets/uploads/products/'.$item_code);

        foreach($_fs as $k => $v):

```

```

        if(is_file('assets/uploads/products/'.$item_code.'/'.$v) && !in_array($v,array('!','..'))):

            $img[] = 'assets/uploads/products/'.$item_code.'/'.$v;

        endif;

    endforeach;

endif;

endif;

?>

<style>

input::-webkit-outer-spin-button,

input::-webkit-inner-spin-button {

    -webkit-appearance: none;

    margin: 0;

}

#qty{

    width: 50px;

    text-align: center

}

</style>

<div class="col-lg-12">

    <div class="card card-solid">

        <div class="card-body">

```

```

<div class="row">

    <div class="col-12 col-sm-6">

        <h3 class="d-inline-block d-sm-none"><?php echo $name ?></h3>

        <div class="col-12">

            " class="product-image img-
thumbnail" alt="Product Image">

        </div>

        <div class="col-12 product-image-thumbs">

            <?php

            foreach($img as $k => $v):

                ?>

                <div class="product-image-thumb <?php echo $k == 0 ? 'active' : " ?>"></div>

            <?php endforeach; ?>

        </div>

    </div>

    <div class="col-12 col-sm-6">

        <h3 class="my-3"><?php echo ucwords($name) ?></h3>

        <p>Category: <?php echo ucwords($cname) ?></p>

        <hr>

```

<h4>Available Sizes</h4>

<?php

\$sizes = \$conn->query("SELECT * FROM sizes where product_id = \$id");

\$size_arr = array();

while(\$row = \$sizes->fetch_assoc()){

 \$size_arr[\$row['id']] = \$row['size'];

}

?>

<div class="form-group">

 <select name="size_id" id="size_id" class="custom-select">

 <?php if(count(\$size_arr) == 0): ?>

 <option value="0">N/A</option>

 <?php else: ?>

 <?php foreach(\$size_arr as \$k => \$v): ?>

 <option value="<?php echo \$k ?>"><?php echo \$v ?></option>

 <?php endforeach; ?>

 <?php endif; ?>

 </select>

</div>

<h4>Available Colors</h4>

```

<?php

$colours = $conn->query("SELECT * FROM colours where product_id = $id");

$colour_arr = array();

while($row = $colours->fetch_assoc()){

    $colour_arr[$row['id']] = $row['color'];

}

?>

```

```

<div class="form-group">

    <select name="colour_id" id="colour_id" class="custom-select">

        <?php if(count($colour_arr) == 0): ?>

            <option value="0">N/A</option>

        <?php else: ?>

            <?php foreach($colour_arr as $k => $v): ?>

                <option value="<?php echo $k ?>"><?php echo $v ?></option>

            <?php endforeach; ?>

        <?php endif; ?>

    </select>

</div>

```

```

<div class="bg-gray disabled py-2 px-3 mt-4">

    <h2 class="mb-0">

```

```

        <?php echo number_format($price,2) ?>

    </h2>

</div>

<div class="mt-4 d-flex w-100">

    <div class="d-flex col-sm-5">

        <span class="btn btn-primary btn-lg btn-flat btn-minus"><b><i class="fa fa-minus"></i></b></span>

        <input type="number" name="qty" id="qty" value="1">

        <span class="btn btn-primary btn-lg btn-flat btn-plus"><b><i class="fa fa-plus"></i></b></span>

    </div>

    <div class="btn btn-primary btn-lg btn-flat" id="add_to_cart">

        <i class="fas fa-cart-plus fa-lg mr-2"></i>

        Add to Cart

    </div>

    <!-- <div class="btn btn-default btn-lg btn-flat">

        <i class="fas fa-heart fa-lg mr-2"></i>

        Add to Wishlist

    </div> -->

```


</div>

</div>

</div>

<div class="row mt-4">

<nav class="w-100">

<div class="nav nav-tabs" id="product-tab" role="tablist">

Description

Category Description

</div>

</nav>

<div class="tab-content p-3" id="nav-tabContent">

<div class="tab-pane fade show active" id="product-desc" role="tabpanel" aria-labelledby="product-desc-tab"><?php echo html_entity_decode(\$description) ?></div>

<div class="tab-pane fade" id="product-cat-desc" role="tabpanel" aria-labelledby="product-cat-desc-tab"> <?php echo html_entity_decode(\$cdesc) ?></div>

</div>

</div>

```

<!-- /.card-body -->

</div>

</div>

<script>

$(document).ready(function(){

    $('.btn-minus').click(function(){

        var qty = $(this).siblings('input').val()

        qty = qty > 1 ? parseInt(qty) - 1 : 1;

        $(this).siblings('input').val(qty).trigger('change')

    })

    $('.btn-plus').click(function(){

        var qty = $(this).siblings('input').val()

        qty = parseInt(qty) + 1;

        $(this).siblings('input').val(qty).trigger('change')

    })

    $('#add_to_cart').click(function(){

        if('<?php echo !isset($_SESSION["login_id"]) ?>' == 1){

            location.href='login.php'

            return false

        }

        start_load()

```

```

$.ajax({

    url:'admin/ajax.php?action=add_to_cart',

    method:'POST',

    data:{product_id: '<?php echo $id ?>',price: '<?php echo $price ?>', qty:$('#qty').val(),
    colour_id:$('#colour_id').val(), size_id:$('#size_id').val()},

    success:function(resp){

        if(resp == 1){

            alert_toast("Product successfully added to cart.", "success")

            end_load()

            load_cart()

        }

    }

})

})

})

</script>

```

Vieworder.php:

```
<?php include 'admin/db_connect.php' ?>
```

```
<style type="text/css">
```

```
.img-field{
```

```
    width: calc(25%);
```

```
    max-height: 25vh;
```

```
    overflow: hidden;
```

```
    display: flex;
```

```
    justify-content: center
```

```
}
```

```
.detail-field{
```

```
    width: calc(50%);
```

```
}
```

```
.amount-field{
```

```
    width: calc(25%);
```

```
    text-align:right;
```

```
    display: flex;
```

```
    align-items: center;
```

```
    justify-content: center;
```

```
}
```

```
.img-field img{
```

```
    max-width: 100%;
```

```
    max-height: 100%;
```

```

}

.qty-input{

    width: 75px;

    text-align: center;

}


input::-webkit-outer-spin-button,

input::-webkit-inner-spin-button {

    -webkit-appearance: none;

    margin: 0;

}

</style>

<div class="col-lg-12">

    <?php

        $qry = $conn->query("SELECT o.*,p.item_code,p.name as pname FROM order_items o inner
join products p on p.id = o.product_id where o.order_id = {$_GET['id']}");

        $total = 0;

    ?>

    <div class="row">

        <div class="col-md-8">

            <?php if($qry->num_rows > 0): ?>

                <ul class="list-group">

                    <?php

```

```

while($row= $qry->fetch_array()):

    $total += $row['qty']*$row['price'];

    $size = $conn->query("SELECT * FROM sizes where id = {$row['size_id']}");

    $size = $size->num_rows>0 ? $size->fetch_array()['size'] : 'N/A';

    $colour = $conn->query("SELECT * FROM colours where id = {$row['colour_id']}");

    $colour = $colour->num_rows>0 ? $colour->fetch_array()['color'] : 'N/A';

    $img = array();

    if(isset($row['item_code']) && !empty($row['item_code'])):

        if(is_dir('assets/uploads/products/'.$row['item_code'])):

            $_fs = scandir('assets/uploads/products/'.$row['item_code']);

            foreach($_fs as $k => $v):

                if(is_file('assets/uploads/products/'.$row['item_code'].'/'.$v)
&& !in_array($v,array(' ','..'))):

                    $img[] = 'assets/uploads/products/'.$row['item_code'].'/'.$v;

                endif;

            endforeach;

        endif;

    endif;

?>

<li class="list-group-item" data-id="<?php echo $row['id'] ?>" data-price="<?php echo
$row['price'] ?>">

    <div class="d-flex w-100">

        <div class="img-field mr-4 img-thumbnail rounded">

```

```

rounded">
    " alt="" class="img-fluid

</div>

<div class="detail-field">

    <p>Product Name: <b><?php echo $row['pname'] ?></b></p>

    <p>Price: <b><?php echo number_format($row['price'],2) ?></b></p>

    <p>Size: <b><?php echo $size ?></b></p>

    <p>Color: <b><?php echo $colour ?></b></p>

    <p>QTY: <b><?php echo number_format($row['qty']) ?></b></p>

</div>

<div class="amount-field">

    <b class="amount"><?php echo
number_format($row['qty']*$row['price'],2) ?></b>

</div>

</div>

</li>

<?php endwhile; ?>

</ul>

<?php else: ?>

    <center><b>No Item</b></center>

<?php endif; ?>

</div>

```

```

<div class="col-md-4">

    <div class="card mb-4">

        <div class="card-header bg-primary text-white"><b>Total Amount</b></div>

        <div class="card-body">

            <h4 class="text-right"><b id="tamount"><?php echo
number_format($total,2) ?></b></h4>

            </div>

        </div>

    </div>

</div>

</div>

<div class="modal-footer display p-0 m-0">

    <button type="button" class="btn btn-secondary" data-dismiss="modal">Close</button>

</div>

<style>

    #uni_modal .modal-footer{

        display: none

    }

    #uni_modal .modal-footer.display{

        display: flex

    }

</style>

<script>

```


</script>

Login.php:

<!DOCTYPE html>

<html lang="en">

<?php include 'header.php' ?>

<body class="hold-transition login-page">

<div class="login-box">

<div class="login-logo">

Online Jewelry Shop

</div>

<!-- /.login-logo -->

<div class="card">

<div class="card-body login-card-body">

<p class="login-box-msg">Sign in to start your session</p>

<form action="" id="login-form">

<div class="input-group mb-3">

<input type="email" class="form-control" name="email" required placeholder="Email">

<div class="input-group-append">

<div class="input-group-text">

```

        <span class="fas fa-envelope"></span>

    </div>

</div>

</div>

<div class="input-group mb-3">

    <input type="password" class="form-control" name="password" required
placeholder="Password">

    <div class="input-group-append">

        <div class="input-group-text">

            <span class="fas fa-lock"></span>

        </div>

    </div>

</div>

<div class="row">

    <div class="col-8">

        <div class="icheck-primary">

            <input type="checkbox" id="remember">

            <label for="remember">

                Remember Me

            </label>

        </div>

    </div>

</div>

<!-- /.col -->

```

```

<div class="col-4">

    <button type="submit" class="btn btn-primary btn-block">Sign In</button>

</div>

<!-- /.col -->

</div>

</form>

<p class="mb-0">

    <a href="signup.php" class="text-center">Create Account</a>

</p>

</div>

<!-- /.login-card-body -->

</div>

</div>

<!-- /.login-box -->

<script>

$(document).ready(function(){

    $('#login-form').submit(function(e){

        e.preventDefault()

        start_load()

        if($(this).find('.alert-danger').length > 0 )

            $(this).find('.alert-danger').remove();

        $.ajax({

```

```

url:'admin/ajax.php?action=login2',

method:'POST',

data:$(this).serialize(),

error:err=>{

    console.log(err)

    end_load();

},

success:function(resp){

    if(resp == 1){

        location.href ='index.php?page=home';

    }else{

        $('#login-form').prepend('<div class="alert alert-danger">Username or password is
incorrect.</div>')

        end_load();

    }

}

})

})

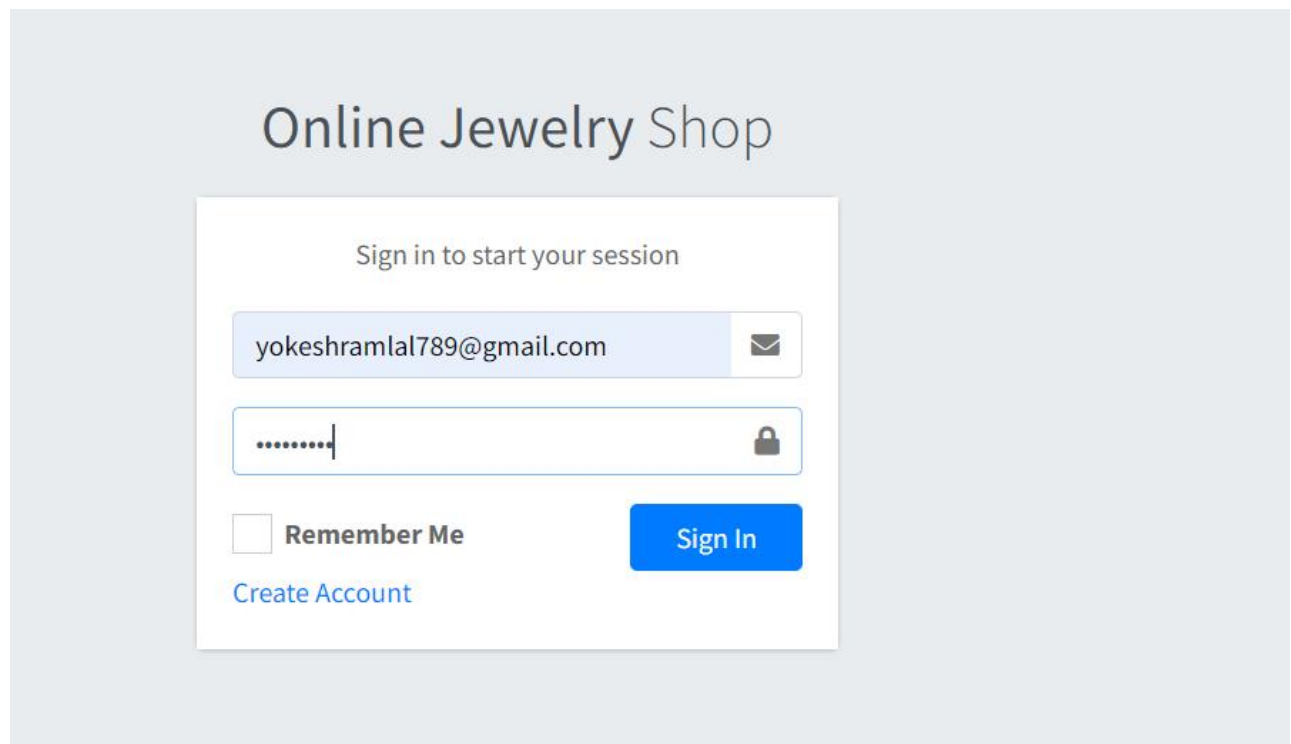
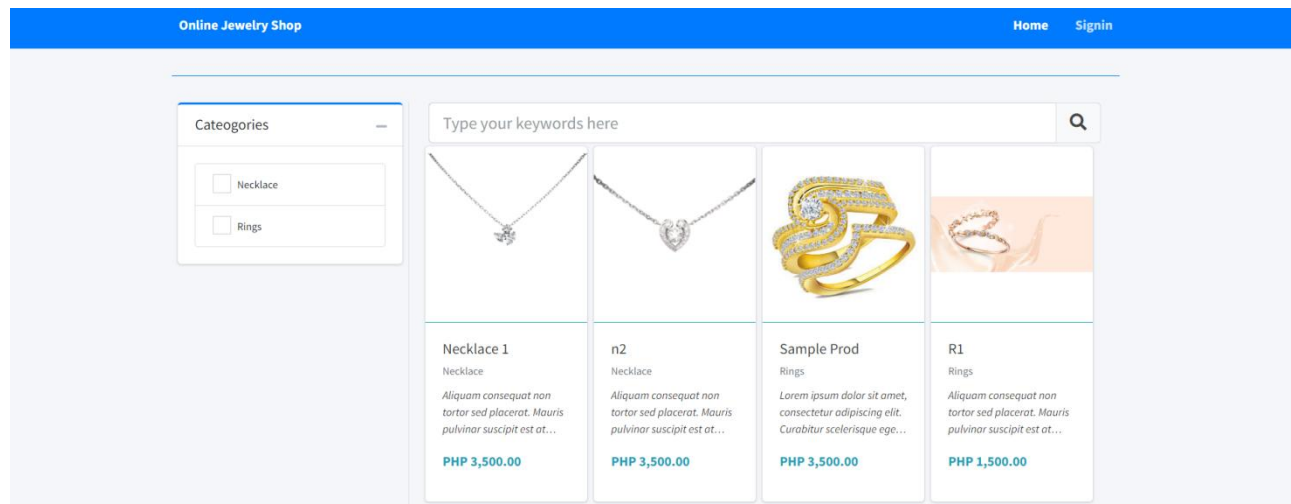
})

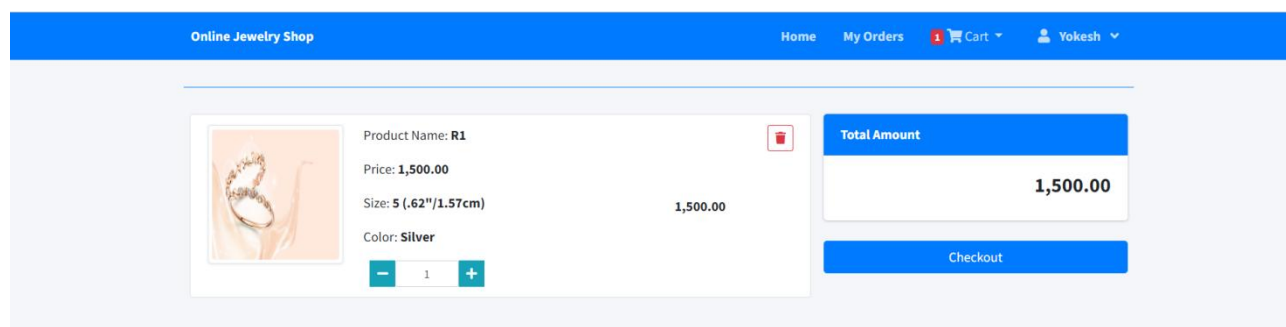
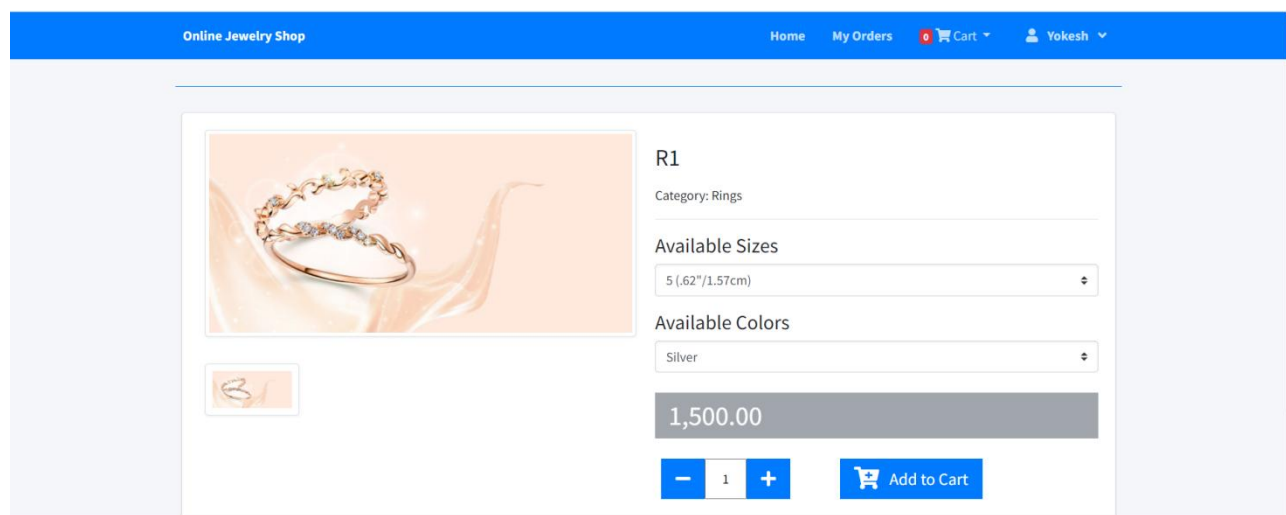
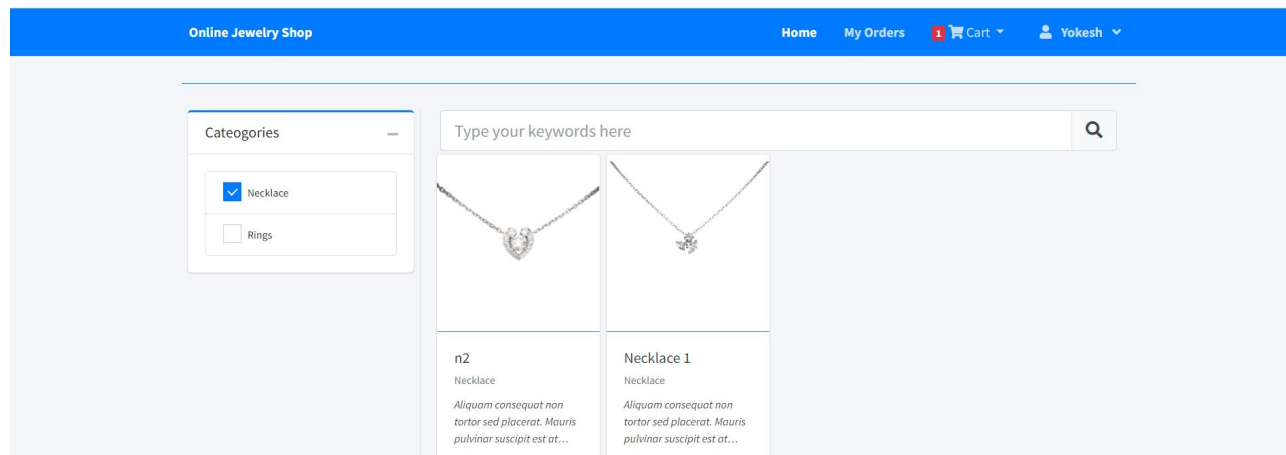
</script>

<?php include 'footer.php' ?>

```

6.SNAPSHOT





5.CONCLUSION

My project is only a humble venture to satisfy the needs to manage their project work. Several user friendly coding have also adopted. This package shall prove to be a powerful package in satisfying all the requirements of the college. The objective of software planning is to provide a frame work that enables the manger to make reasonable estimates made within a limited time frame at the beginning of the software project and should be updated regularly as the project progresses. At the end it is concluded that we have made effort on following points...A description of the background and context of the project and its relation to work already done in the area. Made statement of the aims and objectives of the project. The description of Purpose, Scope, and applicability. We define the problem on which we are working in the project.

6.FUTURE SCOPE:

In a nutshell, it can be summarized that the future scope of the project circles around maintaining information. We can add printer in future.. We can give more advance software for Jewellery shop website including more facilities We will host the platform on online servers to make it accessible worldwide-integrate multiple load balances to distribute the loads of the system Implement the backup mechanism for taking backup of code-base and database on regular basis on different servers.

7.REFERENCES

1. <https://www.php.net>
2. <https://www.w3schools.com/> , <https://www.tutorialspoint.com/>
3. <https://dev.mysql.com/doc/>