

C95: Check all the labels and controls (including text boxes, buttons, and links) are available and functional on the Login page

Type	Priority	Estimate	References
Usability	High	None	None
Automation Type			
None			

Preconditions

User accessed <https://altex.ro/home/> page which contains the Account section with the Login option

Steps

1	Go to https://altex.ro/home/ , click on "Cont"	A new tab pop up with the "email adress" and "password" fields,"Login" button "Reset password" and "Registration links
2	Check all these functions and begin with: 1.Fill in the fields with valid data as following and click on "Autentificare" Email adress: yonikzza@gmail.com Password:Altex69 2.Click on the "Resot password" 3.Click on the "Registraion"	1. The fields are filled in,the password one is encrypted and the log in process is done successfully, user being redirect to their account 2. Reset password function is working and the user is redirected to a new page where they can reset their new password 3. Registration function is working and the user is redirected to a new page where they can create a new account

C96: Check if the font type and size of the labels and written text on different elements are clearly visible

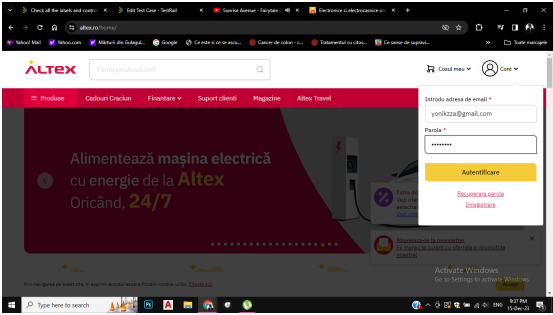
Type	Priority	Estimate	References
Usability	Medium	None	None
Automation Type			
None			

Preconditions

User accessed <https://altex.ro/home/> page which contains the Account section with the login option

Steps

1	Go to https://altex.ro/home/ , click on "Cont"	A new tab pop up with the "email adress" and "password" fields,"Login" button"Reset password" and "Registration links
2	Check all these elements visually	The font type and size of the labels and written text on different elements are clearly visible

A screenshot of a web browser displaying the Altex website. The browser has multiple tabs open, including 'Check for updates and...', 'Tab No.1 Case - TestRail', 'Serviciu Baza - TestRail', and 'Serviciu de mentenanță...'. The Altex website features a red header with the logo and navigation links: 'Produse', 'Cădușul Clientului', 'Finanțare', 'Suport client', 'Magazine', and 'Altex Travel'. A search bar is present in the header. The main content area has a dark background with a large image of an electric car and the text 'Alimentează mașina electrică cu energie de la Altex Oricând, 24/7'. On the right side, there is a login form with fields for 'Introdu adresa de email' (containing 'yorkkz@gmail.com') and 'Parola', an 'Autentificare' button, and links for 'Recuperează parola' and 'Inregistrare'. A Windows security notification is visible in the bottom right corner of the browser window.

C97: Check if the size, color, and UI of the different elements

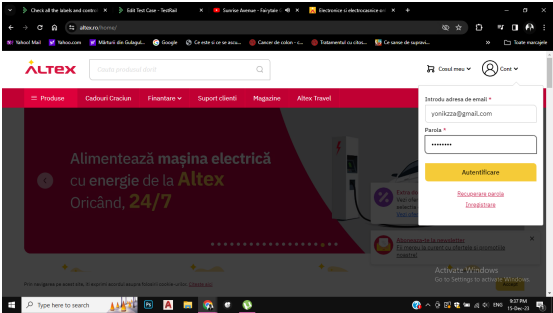
Type	Priority	Estimate	References
Usability	Medium	None	None
Automation Type			
None			

Preconditions

User accessed <https://altex.ro/home/> page which contains the Account section with the login option

Steps

1	Go to https://altex.ro/home/ , click on "Cont"	A new tab pop up with the "email adress" and "password" fields,"Login" button "Reset password" and "Registration links
2	Check all these elements visually	The size, color, and UI of the different elements are all right



C98: Check if the placeholders are displaying and dissapearing properly in the login section

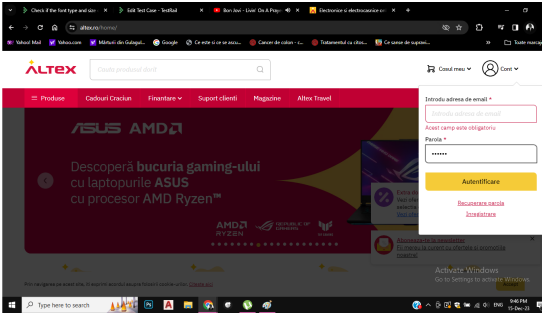
Type	Priority	Estimate	References
Usability	Medium	None	None
Automation Type	None		

Preconditions

User accessed <https://altex.ro/home/> page which contains the Account section with the login option

Steps

1	Go to https://altex.ro/home/ , click on "Cont"	A new tab pops up with the "email adress" and "password" fields
2	Check if the place holders in the email adress and password are displayed correctly and if they dissapear when you fill in the fields	The place holders are displayed correctly and dissapeared when the fields are filled in



C99: Check if the login page is responsive or not

Type	Priority	Estimate	References
Usability	High	None	None
Automation Type			
None			

Preconditions

User accessed <https://altex.ro/home/> page which contains the Account section with the login option

Steps

1	Go to https://altex.ro/home/ , click on "Cont"	A new tab pop up with the "email adress" and "password" fields,"Login" button "Reset password" and "Registration links
2	Check all these functions and begin with: 1.Fill in the fields with valid data as following and click on "Autentificare" Email adress: yonikzza@gmail.com Password:Altex69 2.Click on the "Reset password" option 3.Click on the "Registration" option	The login page is responsive as following: 1.The fields are filled in,the password one is encrypted and the log in process is done successfully, user being redirect to their account 2.Reset password function is working and the user is redirected to a new page where they can reset their new password 3.Registration function is working and the user is redirected to a new page where they can create a new account