

## Mini Project 10: Create Interface for Portfolio Editors (UX)

### Part A -- The 5 Step Process

#### Step 1 - Existing Users

Moozilla

← → ↻ http://moqups.com

Logout

Existing Users (not paid)	Paid Customers (Not Picked Up)	Paid Customers (Picked Up)	Paid Customer (Completed)	Live Customer List
---------------------------	--------------------------------	----------------------------	---------------------------	--------------------

Q Search...

Existing Users

yonis.mohamoud@live.co.uk

+ Add to "Paid Customers" List

Anthony@hotmail.com

+ Add to "Paid Customers" List

Jimmy@googlemail.com

+ Add to "Paid Customers" List

Cancel

Save

#### Step 2: Paid Customers (Not Picked Up)

Moozilla

← → ↻ http://moqups.com

Logout

Existing Users (not paid)	Paid Customers (Not Picked Up)	Paid Customers (Picked Up)	Paid Customer (Completed)	Live Customer List
---------------------------	--------------------------------	----------------------------	---------------------------	--------------------

Q Search...

Paid Customers (Not Picked Up)

yonis.mohamoud@live.co.uk

+ Add to "Picked Up" List

Select an Assignee ▼

anthony@hotmail.com

+ Add to "Picked Up" List

Select an Assignee ▼

jimmy@googlemail.com

+ Add to "Picked Up" List

Select an Assignee ▼

Cancel

Save

### Step 3: Paid Customers (Picked Up)

Mozilla

← → ↻ http://moqups.com

Logout

Existing Users (not paid)	Paid Customers (Not Picked Up)	Paid Customers (Picked Up)	Paid Customer (Completed)	Live Customer List
---------------------------	--------------------------------	----------------------------	---------------------------	--------------------

🔍 Search...

Paid Customers (Picked Up)

[yonis.mohamoud@live.co.uk](#)

+ Add to "Completed" List

Assignee: **Editor 1**

Reassign

[anthony@hotmail.com](#)

+ Add to "Completed" List

Assignee: **Editor 3**

Reassign

[jimmy@googlemail.com](#)

+ Add to "Completed" List

Assignee: **Editor 2**

Reassign

Cancel

Save

### Step 4: Paid Customers (Completed)

Mozilla

← → ↻ http://moqups.com

Logout

Existing Users (not paid)	Paid Customers (Not Picked Up)	Paid Customers (Picked Up)	Paid Customer (Completed)	Live Customers
---------------------------	--------------------------------	----------------------------	---------------------------	----------------

🔍 Search...

Paid Customers (Completed)

[yonis.mohamoud@live.co.uk](#)

+ Add to "Live Customers" list

Assignee: **Editor 1**

[anthony@hotmail.com](#)

+ Add to "Live Customers" list

Assignee: **Editor 3**

[jimmy@googlemail.com](#)

+ Add to "Live Customers" list

Assignee: **Editor 2**

Cancel

Save

## Step 5: Live Customers

Moozilla

← → 🔍 http://moqups.com

Logout

Existing Users (not paid)	Paid Customers (Not Picked Up)	Paid Customers (Picked Up)	Paid Customer (Completed)	Live Customers
---------------------------	--------------------------------	----------------------------	---------------------------	----------------

🔍 Search...

Live Customers

[yonis.mohamoud@live.co.uk](#)

[anthony@hotmail.com](#)

[jimmy@googlemail.com](#)

Assignee: **Editor 1**

Assignee: **Editor 3**

Assignee: **Editor 2**

Cancel

Save

## Part B - User Profile

### Scenario 1: Step 1 Theme 1 Accordion is open

Moozilla


http://moqups.com

[< Back](#)


### Yonis Mohamoud Profile

Step 1: Theme


Theme 1




Theme 2



Theme 3



Theme 4



Cancel

Save

Step 2: Personal Details

Step 3: Summary

Step 4: Additional Information

Step 5: Sample Work

Step 6: Additional Experience

Scenario 2: Step 2: Personal Details Accordion is open

← → ↻

Mozilla

http://moqups.com

[< Back](#)

## Yonis Mohamoud Profile

Step 1: Theme

Step 2: Personal Details

Step 3: Summary

First Name \*

Last Name \*

Email Address \*

Phone Number

LinkedIn Link

Attach your resume

Choose file

No file chosen

Add a Profile Picture

Choose file

No file chosen

Cancel

Save

Scenario 3: Step 3 Summary Accordion is open

[< Back](#)

## Yonis Mohamoud Profile

Step 1: Theme



Step 2: Personal Details



Step 3: Summary



Portfolio Page Heading

Portfolio Page Sub-Heading

Heading

Summary Section

Name of button

Cancel

Save

Scenario 4: Step 4 Accordion is open

Step 1: Theme

Step 2: Personal Details

Step 3: Summary

Step 4: Additional Information

Field of research

Summary Section

Include an image

Choose file

No file chosen

Cancel

Save

Step 5: Sample Work

Step 6: Additional Experience

Scenario 5: Sample 5 Work accordion is open

Step 4: Additional Information

Step 5: Sample Work

Sample Work 1

Heading

Title of work

Author(s)

Date of publication:

dd/mm/yyyy

Name of Publication:  
Only required for published  
academic papers

Description of sample work

Attach your sample work

Choose file

No file chosen

Add URL links of your work

Include an Image for this section

Choose file

No file chosen

Name of button

Cancel

Save



## Scenario 6: Step 6: Additional Experience accordion is open

← → ↻

http://mooqps.com

Mozilla

[< Back](#)

### Yonis Mohamoud Profile

Step 1: Theme

Step 2: Personal Details

Step 3: Summary

Step 4: Additional Information

Step 5: Sample Work

Step 6: Additional Experience

Heading

Summary of your experience

Include an Image for this section

Choose file

No file chosen

Name of button

Portfolio Page Heading  
(2nd page)

Portfolio Page Sub-Heading  
(2nd page)

#### Details of Experience 1

Heading

Provide Supporting Information

Attach a Document

Choose file

No file chosen

Include an Image

Choose file

No file chosen

Name of button

Cancel

Save