

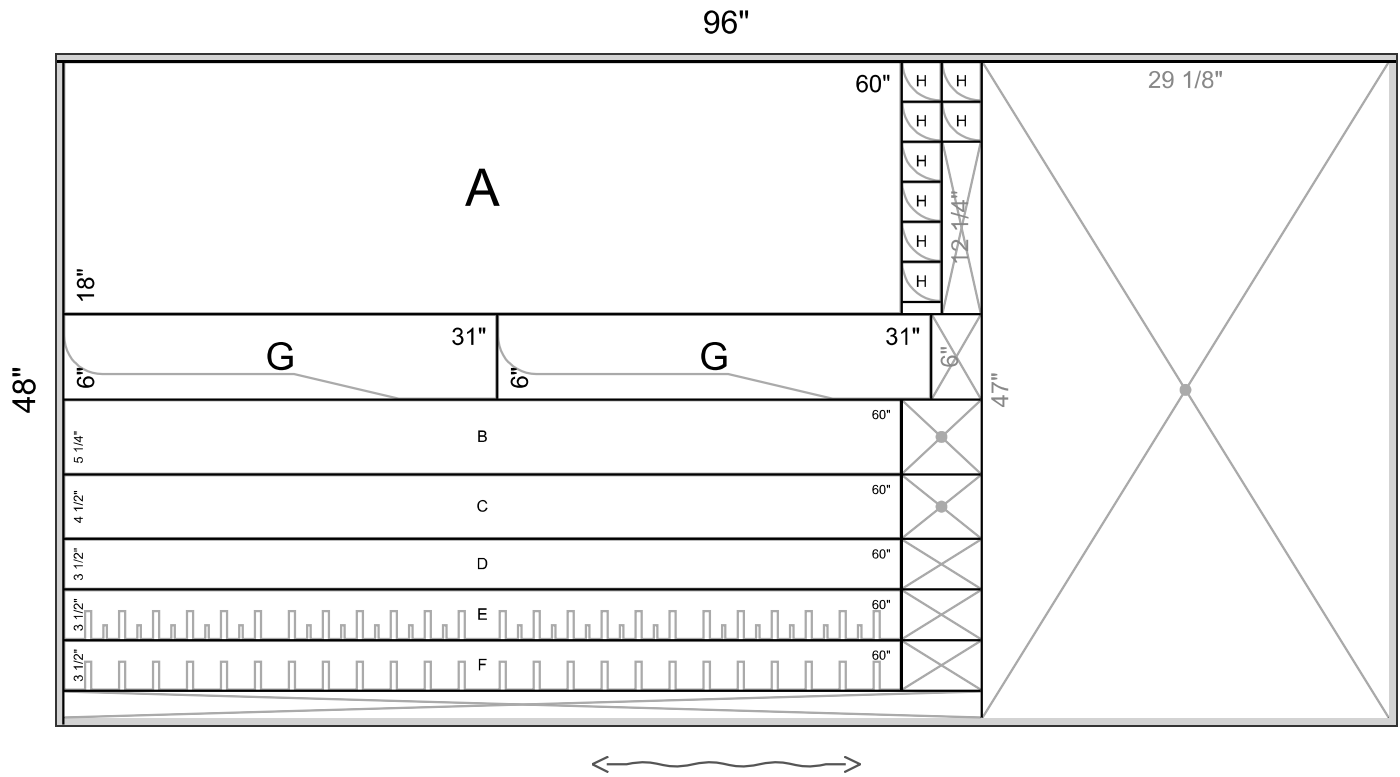


Clamp Storage Shelf.skp

Summary					
<div>Settings</div> <ul style="list-style-type: none">• Optimization Level : Medium• Preferred Direction : All possibilities• Blade Thickness : 1/8"• Trimming : 1/2"• Shape of Parts : Displaying front face			<div>Statistics</div> <ul style="list-style-type: none">• Number of Cuts : 21• Length of Cuts : 61.812500 '• Overall Efficiency : 61.09%• Leftovers to keep : 3 (L x W > 4" x 4")		
Panel	Qty.	Length	Width	Σ Area	# Parts
  Birch Plywood / 3/4" - Standard Panel	1	96"	48"	32.0000 ft²	16



No.	Designation	Qty.	Finished	
			L	W
A	Back Panel (Top)	1	60"	18"
B	Top	1	60"	5 1/4"
C	Top Shelf	1	60"	4 1/2"
D	Back Panel (Bottom)	1	60"	3 1/2"
E	Bottom Hanger	1	60"	3 1/2"
F	Top Hanger	1	60"	3 1/2"
G	Side	2	31"	6"
H	Support	8	2 3/4"	2 3/4"

 Grain follows length | Trimming : 1/2" | 16 parts

Length of Cuts : 61.812500 ' | Efficiency : 61.09%