

Slime Packet

Overview

"Customizable Slime Pack" offers game developers a comprehensive and reliable solution for seamlessly integrating slime characters into their games. With its solid foundation, this asset provides a standardized and efficient approach to incorporating slime characters, saving developers valuable time and effort. The pack's versatility allows for easy customization, empowering developers to tailor the slime characters to fit their unique game aesthetics and mechanics. Whether you need gooeey adversaries, friendly companions, or quirky NPCs, "Customizable Slime Pack" is the go-to resource for adding captivating and dynamic slime characters to your game world.

Features

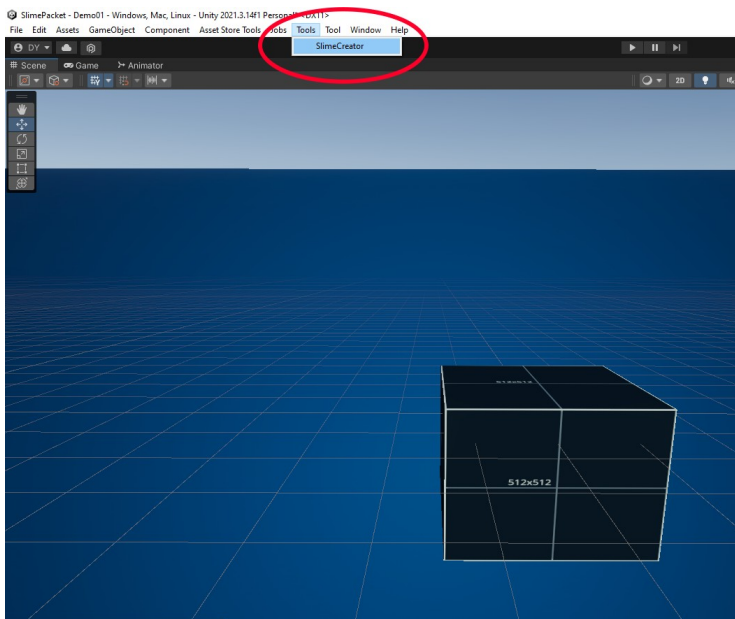
- ★ Slime Creator Tool: Empowers developers to create and customize slimes with ease.
- ★ Fully Customizable Slimes: Tailor every aspect of the slimes to suit your game's unique requirements.
- ★ Changable Faces: Choose from a selection of 8 different face textures to give your slimes distinct personalities.
- ★ Fully Customizable Materials for URP: Take advantage of the asset's comprehensive material customization options specifically designed for Universal Render Pipeline (URP).
- ★ Low Polygon Count, Mobile Friendly: Optimized with a low polygon count, ensuring excellent performance on mobile platforms.
- ★ Three Different Slime Shapes: Explore and utilize three distinct slime shapes, allowing for variety in your game's slime characters.
- ★ Game Ready Animator: Seamlessly integrate the slimes into your game with the provided animator, saving you time and effort.
- ★ Blend Tree 360 Degree Animations: Enjoy smooth and comprehensive animations with the asset's blend tree, providing seamless transitions and complete coverage across all angles.

Usage

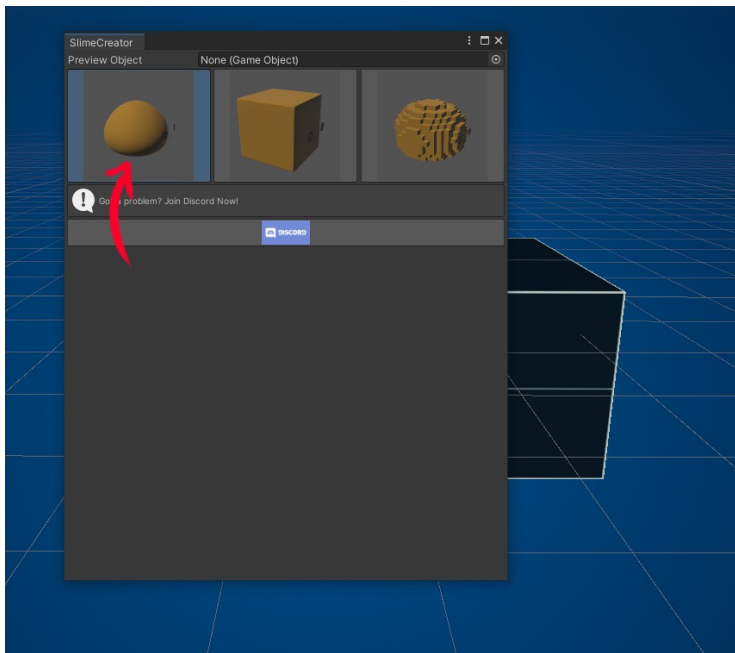
Slime Creator Tool

The "Slime Creator Tool" is a user-friendly asset that simplifies the process of creating and customizing slimes for game developers. With intuitive controls and a range of customization options, you can easily design unique slimes to fit your game's needs. The tool allows for instant integration, so you can quickly use your customized slimes in your game without delay. Save time and effortlessly bring your slime characters to life with the efficient and versatile "Slime Creator Tool."

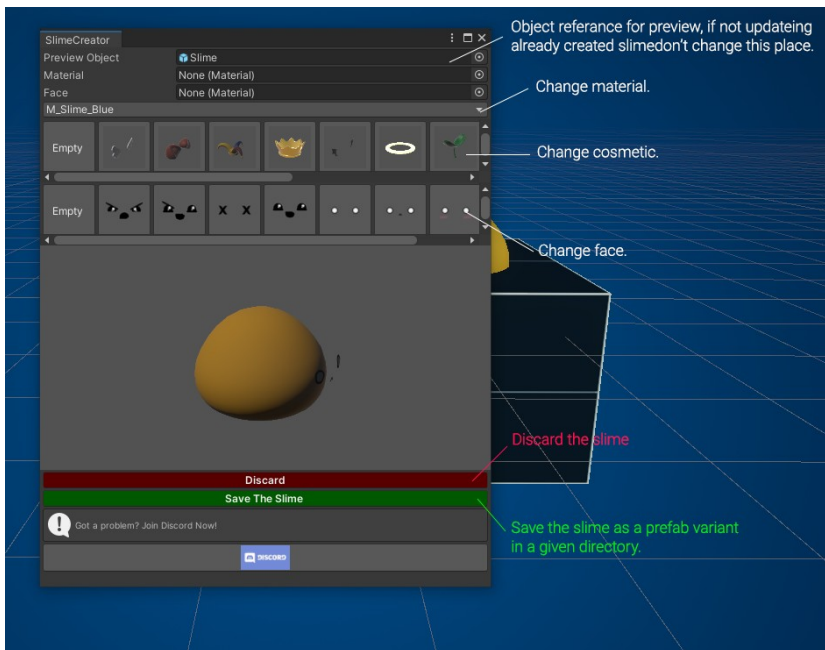
- 1) Open Slime Creator Tool: Tools>SlimeCreator



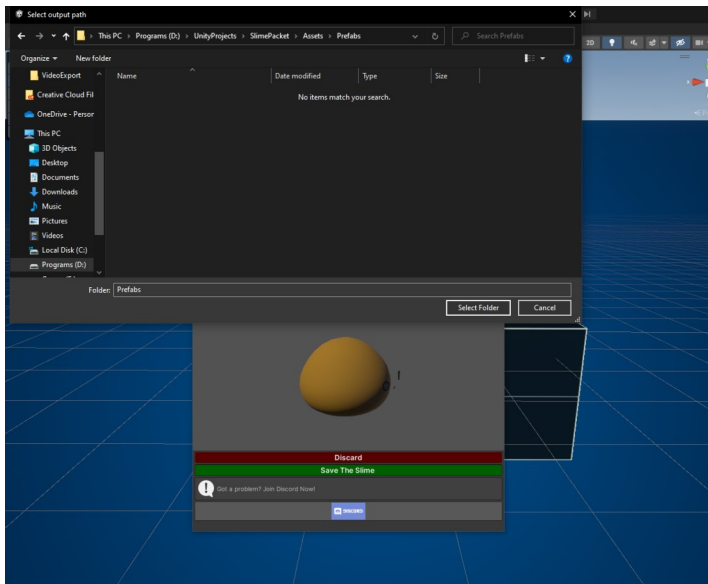
2) Choose the slime type that aligns with your specific requirements.



3) Customize your slime as you wish.



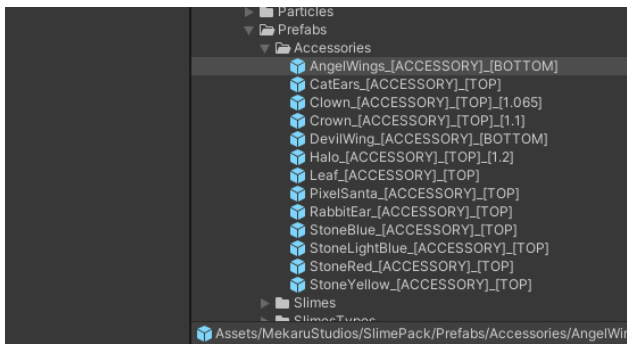
4) Press “Save The Slime” button and select a destination path for saving the prefab variant.



Adding New Cosmetics, Materials and Slime Types

To incorporate new cosmetics, it is essential to adhere to a specific naming rule when assigning names to the cosmetic items. Please ensure that you follow this naming convention when introducing additional cosmetics to maintain consistency and compatibility within the system.

ADDING COSMETICS



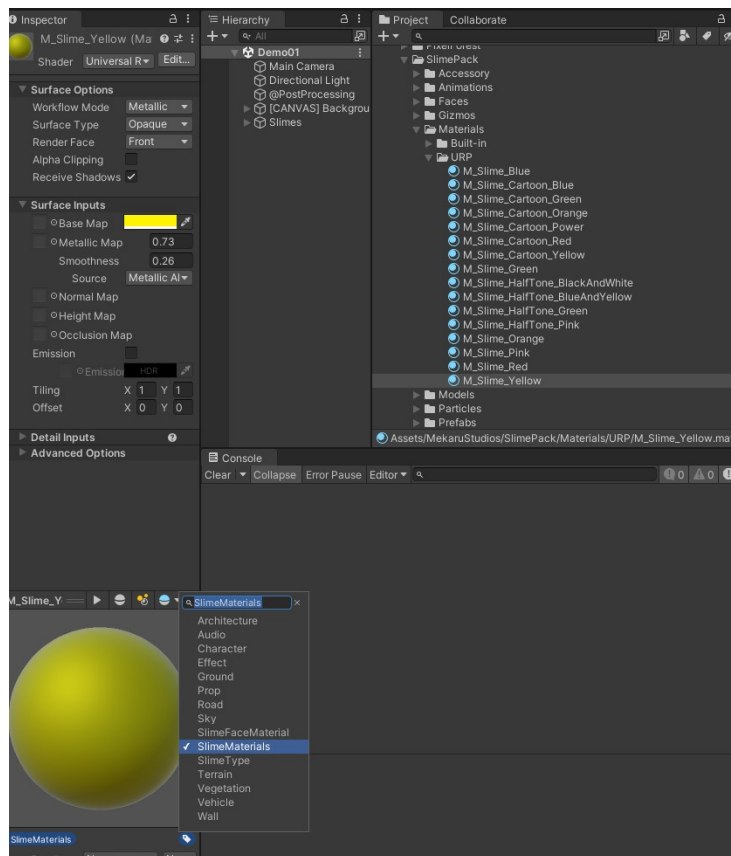
Naming rule for objects which attached to the body of the slime: `$AssetName_[ACCESSORY]_[BOTTOM]`

Naming rule for objects which attached to the top of the slime: `$AssetName_[ACCESSORY]_[TOP]`

Extra `_[float]` parameter for height offset: `$AssetName_[ACCESSORY]_[TOP]_[1.1]`

ADDING SLIME MATERIALS

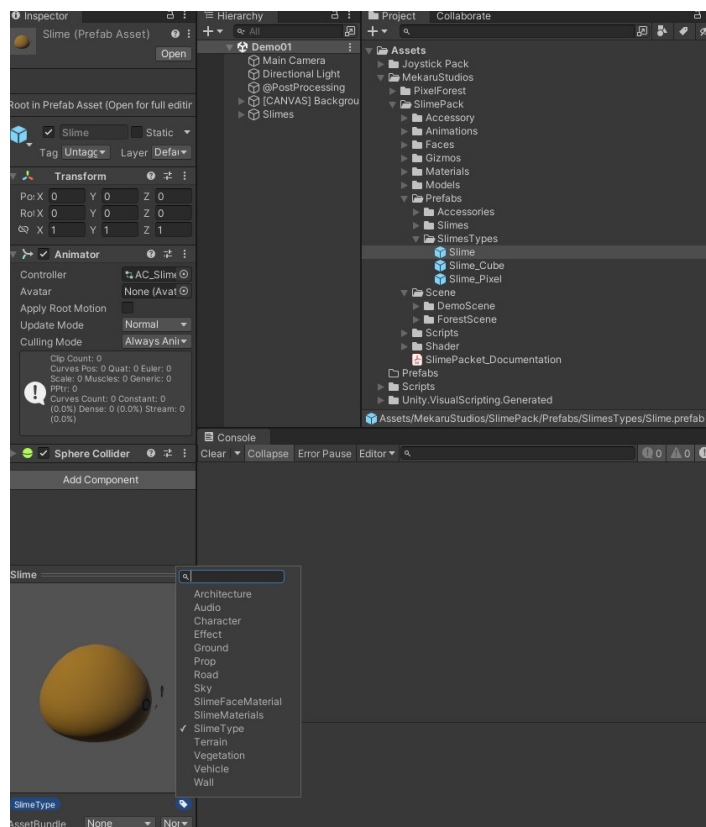
To add new materials, simply assign the "SlimeMaterials" tag to the material asset. This tagging ensures seamless integration and compatibility within the system, allowing for easy identification and utilization of the materials.



SLIME TYPES

Adding custom slime types to the Slime Creator Tool may not be a straightforward process due to the requirement for the

bone hierarchy and face renderer to match the existing slime types. However, it can be beneficial to gain an understanding of how the creator tool identifies slime types. The tool utilizes prefab tags, as illustrated in the provided photo, to locate and differentiate between various slime types.



Support and Contact

➔ [Discord](#) | We are always ready to help about any problem.

We value your feedback and are committed to continuously improving and expanding our product. With plans to introduce new animations, cosmetics, and special shaders, we aim to provide you with endless customization options to suit your unique needs. So you can join our discord channel, and help us to release new updates which fits your needs!

Also can contact us from support@mekarustudios.com address.

Review

*We value your feedback! If you've enjoyed using our product from the Unity Asset Store, we kindly invite you to share your experience by leaving a review. Your insights and thoughts play a crucial role in helping us enhance the asset and provide an even better experience for all users. Join the community of satisfied users and let your voice be heard. Take a moment to review our product on the Unity Asset Store today and help us continue to deliver high-quality assets that meet your needs. **Thank you for your support!***

