


# Trending history of YouTube

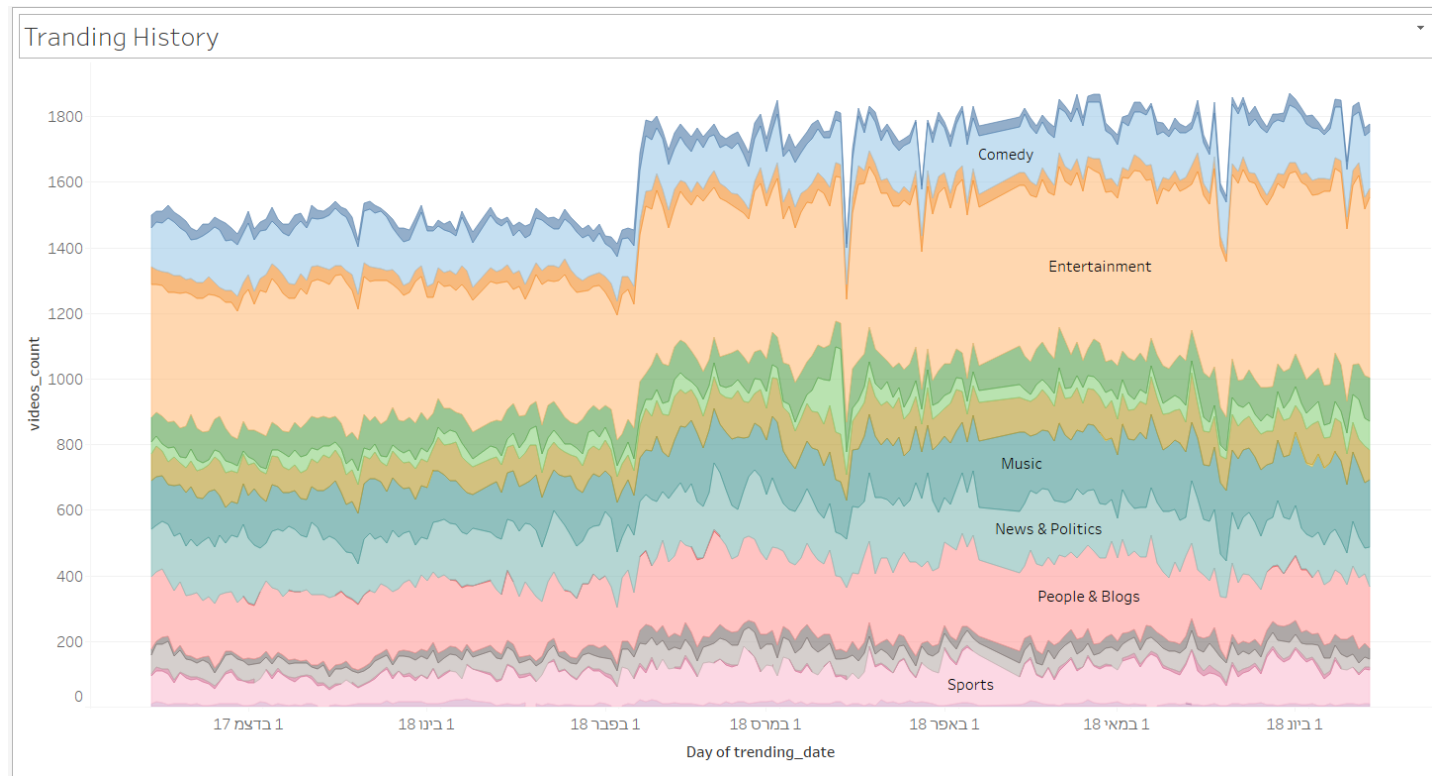


---

Which video categories trended most often?

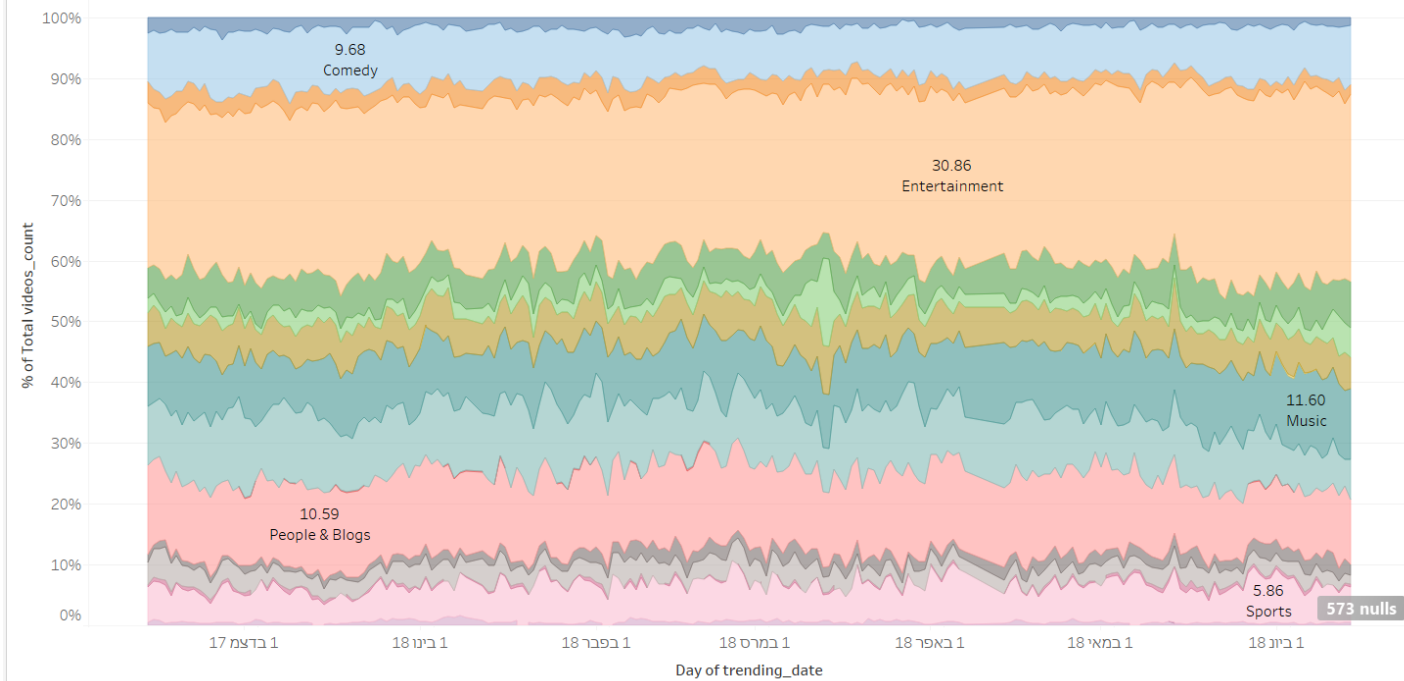


The graphs are showing that Entertainment is the largest and used more often




And we see  
again that it's  
30.86% of all  
the category  
viewed

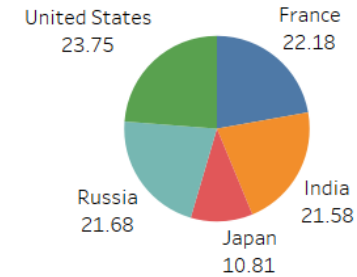
Trending History %



How were they  
distributed among  
regions?



This pie chart and table showing the distribution among different countries



Trending by Country and Category

category_title	region				
	France	United Sta..	India	Russia	Japan
Entertainment	19,020	19,638	32,924	11,692	11,734
People & Blogs	9,346	6,122	4,988	18,452	5,792
Music	7,658	12,874	7,714	3,664	2,480
News & Politics	6,526	4,818	10,346	9,858	2,654
Comedy	8,446	6,870	6,814	5,968	1,372
Sports	8,002	4,250	1,424	3,684	3,606
Howto & Style	4,668	8,280	1,674	3,928	1,574
Film & Animation	3,768	4,680	3,298	5,676	2,140
Science & Technology	1,588	4,722	1,096	2,226	300
Education	1,480	3,284	2,360	1,326	212
Gaming	2,786	1,606	132	2,050	1,834
Autos & Vehicles	1,220	758	138	3,116	538
Pets & Animals	468	1,832	6	1,154	2,250
Travel & Events	204	804	16	510	276
Shows	198	114	410	388	
Nonprofits & Activis..		106			
Movies	22		32	2	
Trailers	4				



Conclusion



---

India are the most significance amount of people watching entertainment videos on YouTube.

---

The most common category of video watched on YouTube is entertainment.

---

India as the highest usage of entertainment category content from YouTube.

---

YouTube is very popular in USA.

---

People from Russia watch often user & blog content.

---