



Overall



Vehicle Type



Revenue



Cancellation



Ratings

Date

01-07-2024



31-07-2024



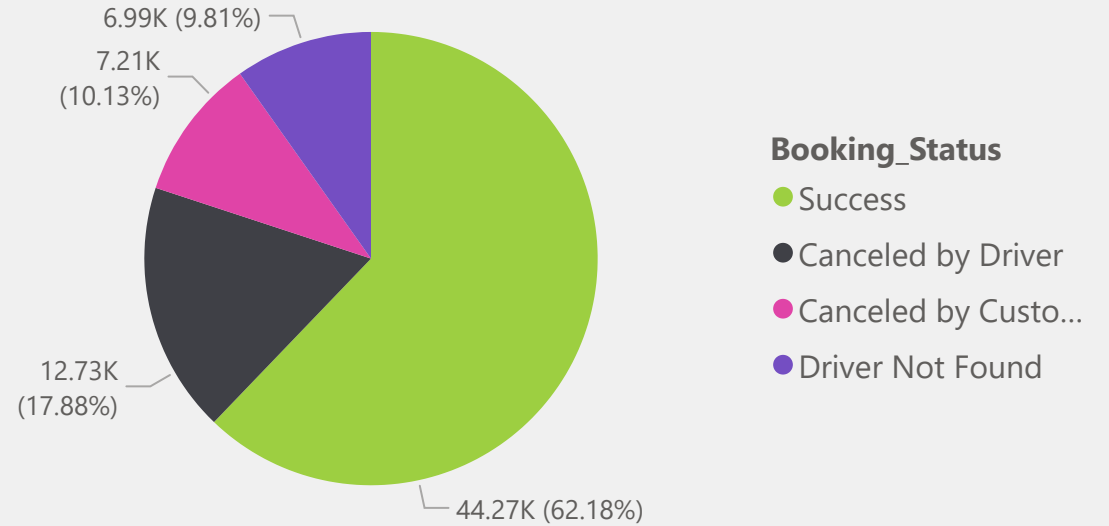
Total Bookings

71201

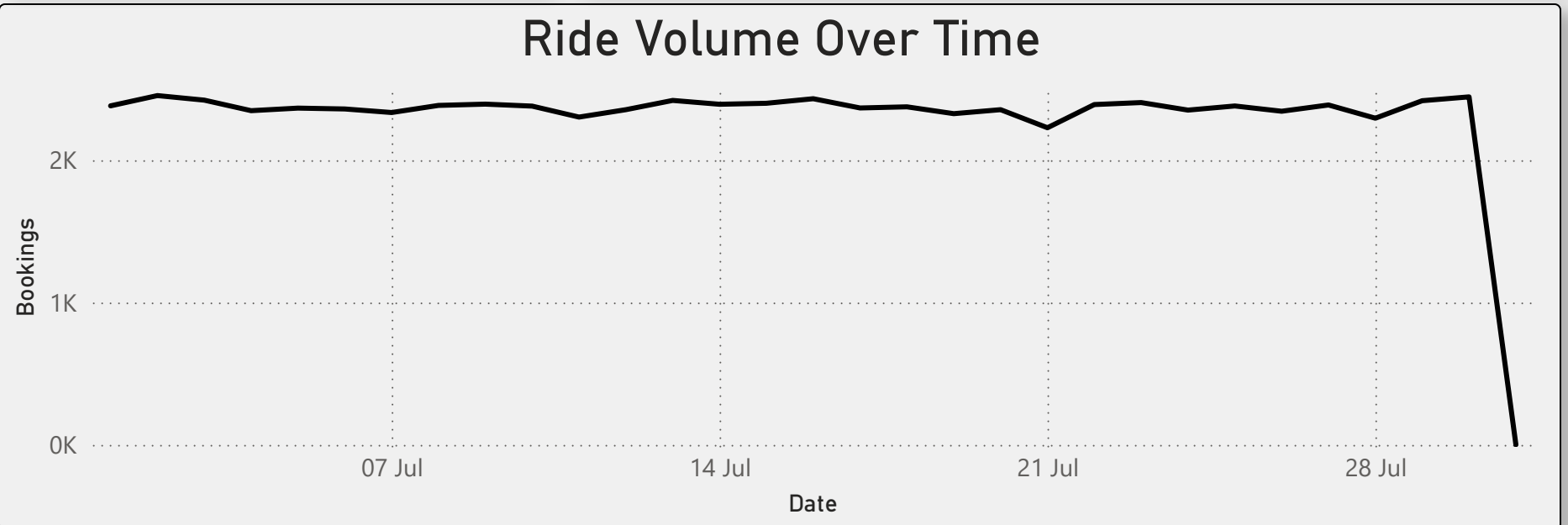
Total Booking Value

24M

## Booking Status Breakdown



## Ride Volume Over Time





Overall



Vehicle Type



Revenue



Cancellation



Ratings

01-07-2024



31-07-2024



Vehicle Type	Total Booking Value	Success Booking Value	Avg. Distance Travelled	Total Distance Travelled
 Prime Sedan	5.76M	3.59M	24.87	161.21K
 Prime SUV	5.48M	3.36M	24.83	153.66K
 Prime Plus	5.57M	3.45M	25.00	156.40K
 Mini	5.49M	3.39M	24.98	156.00K
 Auto	5.54M	3.45M	10.05	63.21K
 Bike	5.54M	3.46M	25.08	160.51K
 E-Bike	5.67M	3.52M	25.05	160.54K



Overall



Vehicle Type



Revenue

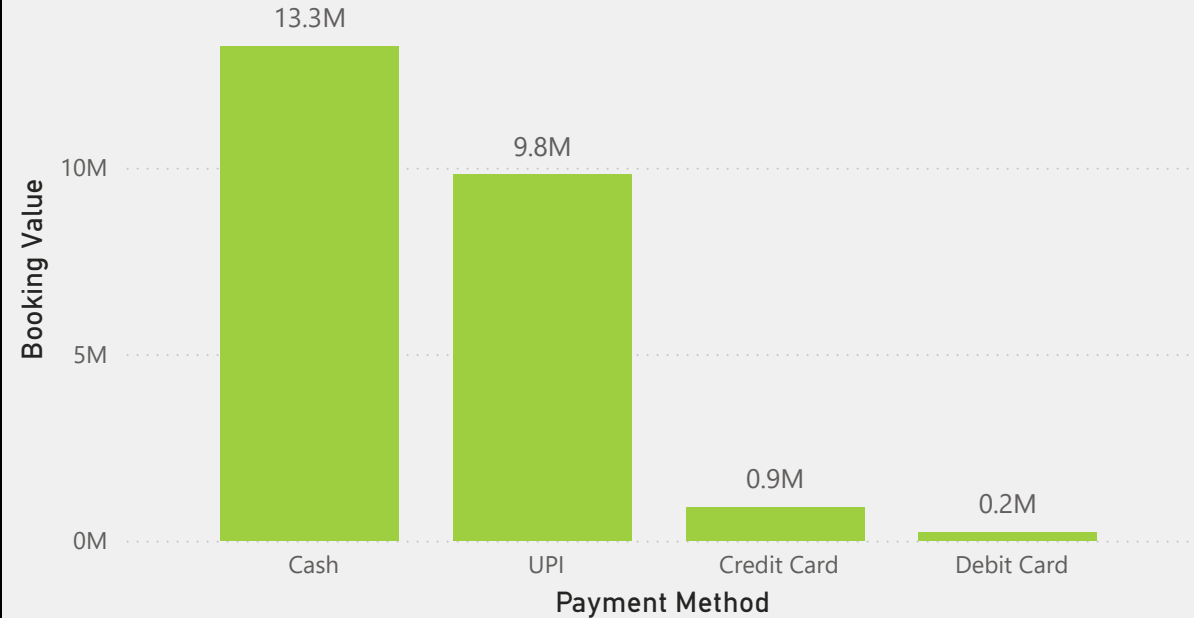


Cancellation



Ratings

## Revenue by Payment Method



01-07-2024



31-07-2024



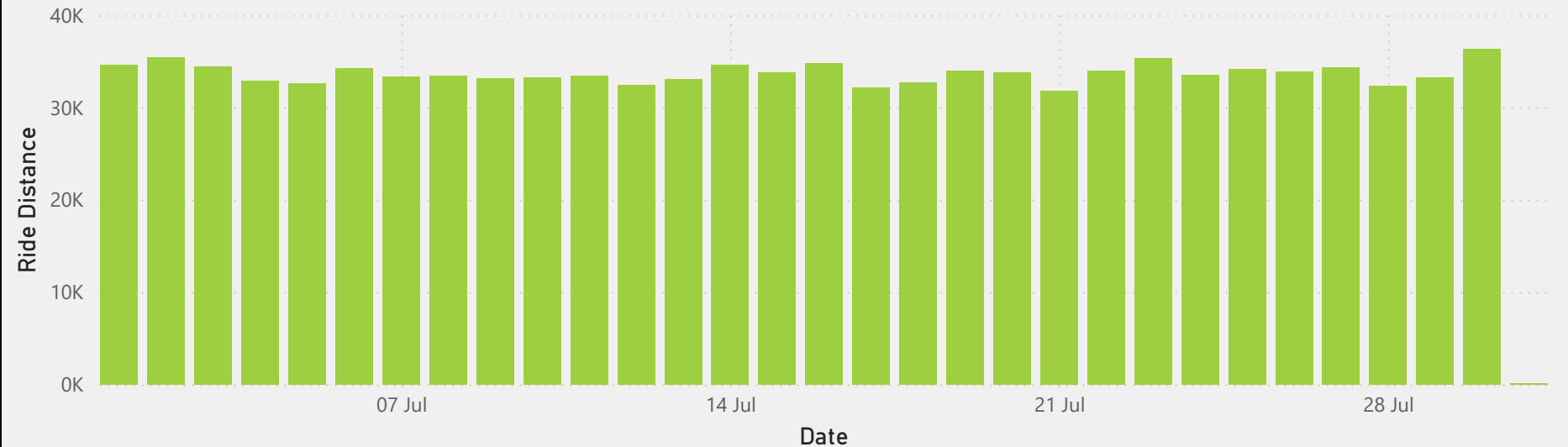
## Top 5 Customers by Total Booking Value

Customer\_ID Sum of Booking\_Value

CID635848	4976
CID792698	4457
CID825950	4729
CID889014	4685
CID933539	5314

**Total** **24161**

## Ride Distance Distribution Per Day





Overall



Vehicle Type



Revenue



Cancellation




Ratings

Date

01-07-2024



31-07-2024



Total Bookings

71201

Succeeded Bookings

44271

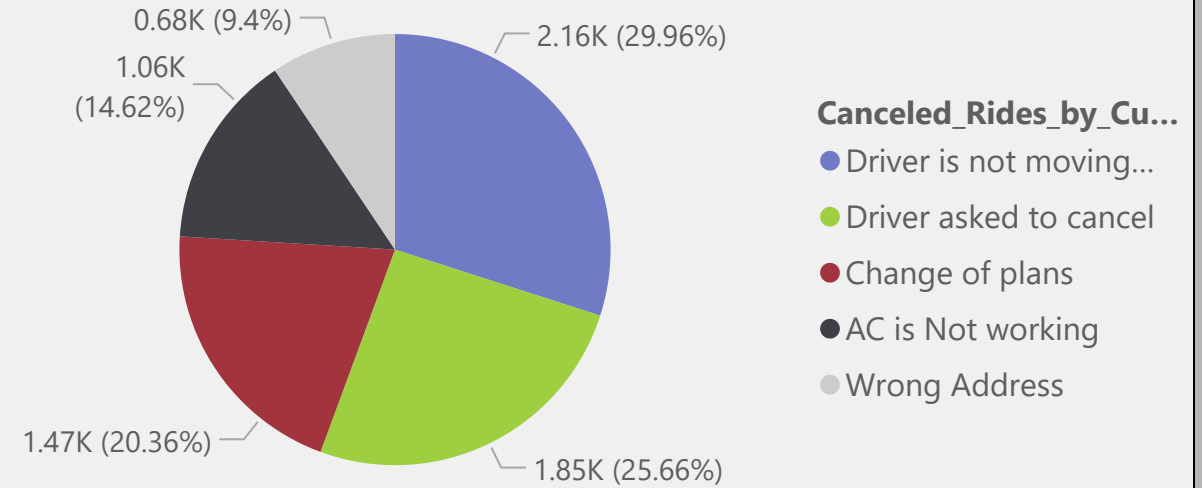
Cancelled Bookings

19942

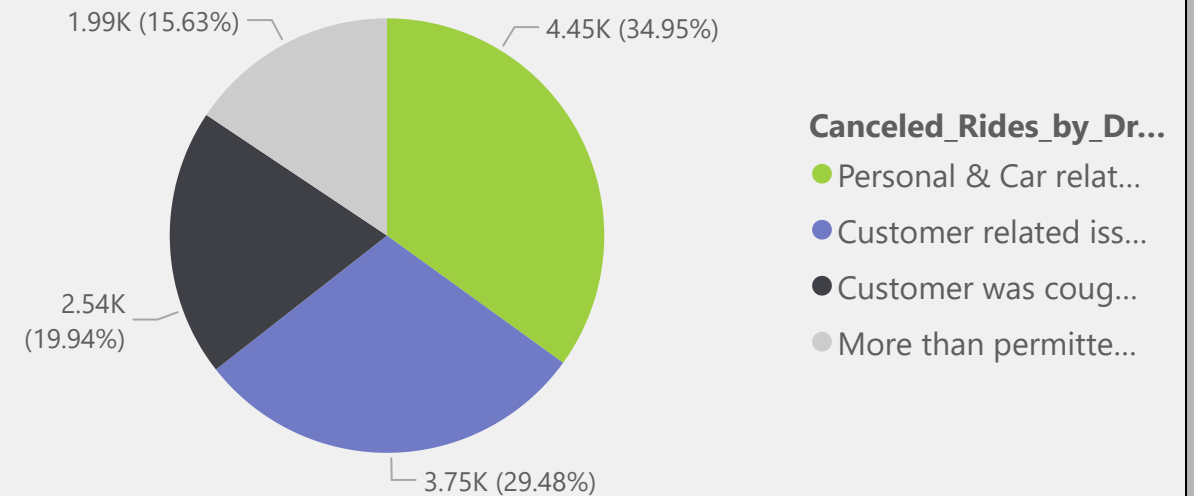
Cancellation Rate

28.01%

## Cancelled Rides by Customer



## Cancelled Rides by Drivers





Overall



Vehicle Type



Revenue



Cancellation



Ratings

Date

01-07-2024



31-07-2024



## Driver Ratings

Prime Sedan	Prime SUV	Prime Plus	Mini	Auto	Bike	E-Bike
3.99	4.01	4.00	3.99	4.00	3.98	4.00

## Customer Ratings

Prime Sedan	Prime SUV	Prime Plus	Mini	Auto	Bike	E-Bike
4.00	4.00	4.01	4.00	4.00	3.99	3.99