



# SALES DASHBOARD



REVENUE

\$17,909,232



ORDERS

52,560

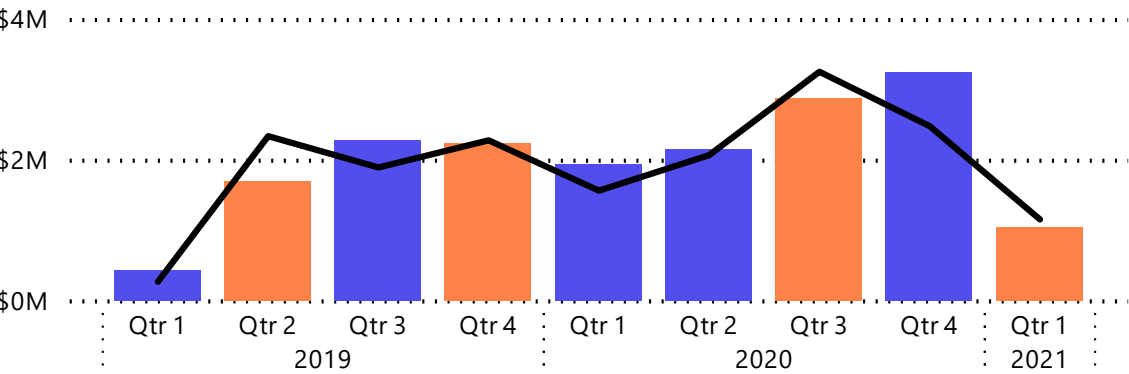


ATP

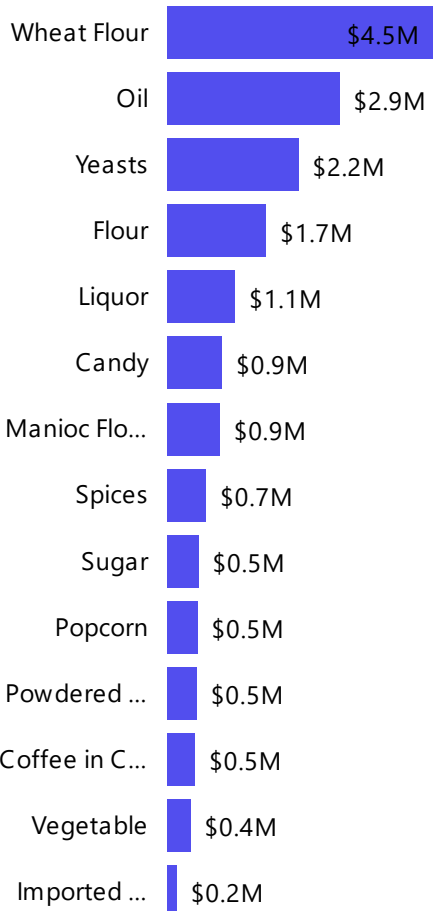
\$340.74

Revenue, Budget, Budget and Revenue vs Budget by Year and Quarter

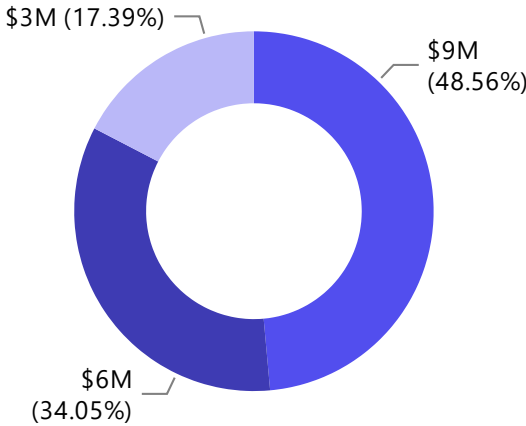
● Revenue ● Budget



Revenue by ProductGroup

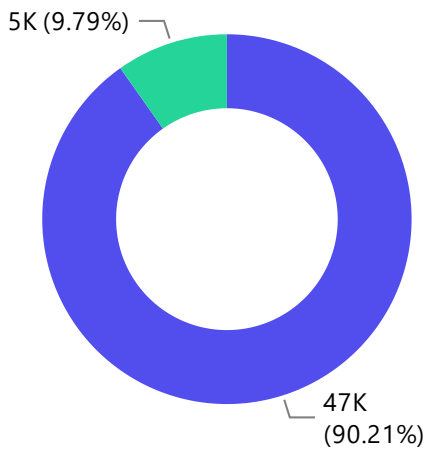


Sales Amount by Channel



Channel ● Retail ● Distributor ● Online

Orders by ProductCategory



Product... ● Food ● Drink

Supervisor	Revenue	Orders	ATP
Diego Araujo	\$6,315,114	15,471	\$408.19
Diogo Carvalho	\$6,098,516	18,267	\$333.85
Sofia Ribeiro	\$3,113,650	12,025	\$258.93
Emily Rocha	\$1,560,528	4,368	\$357.26
Fernando Silva	\$821,425	2,429	\$338.17
Total	\$17,909,232	52,560	\$340.74

## Revenue vs Budget

