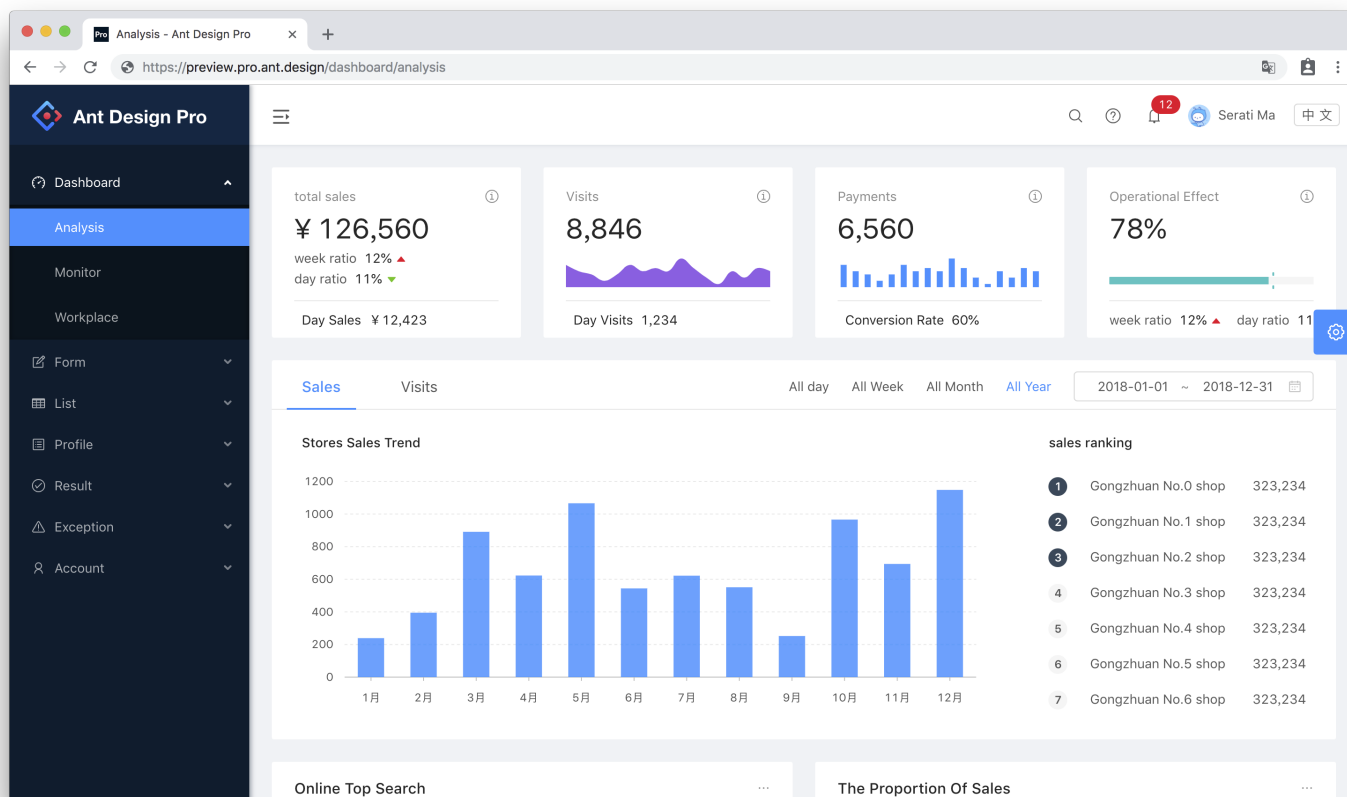
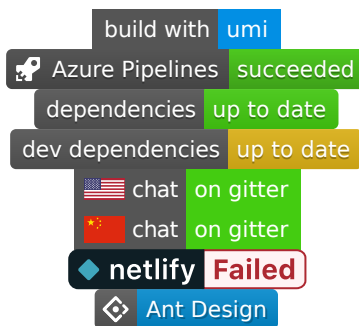


Ant Design Pro

An out-of-box UI solution for enterprise applications as a React boilerplate.



- Preview: <http://preview.pro.ant.design>
- Home Page: <http://pro.ant.design>
- Documentation: <http://pro.ant.design/docs/getting-started>
- ChangeLog: <http://pro.ant.design/docs/changelog>
- FAQ: <http://pro.ant.design/docs/faq>
- Mirror Site in China: <http://ant-design-pro.gitee.io>

4.0 Released Now! 🎉🎉🎉

Announcing Ant Design Pro 4.0.0

Translation Recruitment 🔊

We need your help: <https://github.com/ant-design/ant-design-pro/issues/120>

Features

- 💡 **TypeScript**: A language for application-scale JavaScript
- 📄 **Blocks**: Build page with block template
- 💎 **Neat Design**: Follow [Ant Design specification](#)
- 📐 **Common Templates**: Typical templates for enterprise applications
- 🔧 **State of The Art Development**: Newest development stack of React/umi/dva/antd
- 📱 **Responsive**: Designed for variable screen sizes
- 🎨 **Theming**: Customizable theme with simple config
- 🌐 **International**: Built-in i18n solution
- ⚙️ **Best Practices**: Solid workflow to make your code healthy
- 🧪 **Mock development**: Easy to use mock development solution
- ✅ **UI Test**: Fly safely with unit and e2e tests

Templates

- Dashboard
 - Analytic
 - Monitor
 - Workspace
- Form
 - Basic Form
 - Step Form
 - Advanced From
- List
 - Standard Table
 - Standard List
 - Card List
 - Search List (Project/Applications/Article)
- Profile
 - Simple Profile
 - Advanced Profile
- Account
 - Account Center
 - Account Settings
- Result
 - Success
 - Failed
- Exception
 - 403
 - 404
 - 500
- User
 - Login
 - Register
 - Register Result

Usage

Use bash

```
$ yarn create umi # or npm create umi
```

```
# Choose ant-design-pro:
```

```
Select the boilerplate type (Use arrow keys)
```

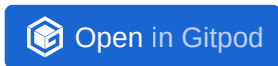
- > ant-design-pro - Create project with an layout-only ant-design-pro boilerplate, use app
- app - Create project with a simple boilerplate, support typescript.
- block - Create a umi block.
- library - Create a library with umi.
- plugin - Create a umi plugin.

```
$ npm install
```

```
$ npm start # visit http://localhost:8000
```

Use Gitpod






Open the project in Gitpod (free online dev environment for GitHub) and start coding immediately.



More instructions at [documentation](#).

Browsers support

Modern browsers and IE11.

				
IE / Edge	Firefox	Chrome	Safari	Opera
IE11, Edge	last 2 versions	last 2 versions	last 2 versions	last 2 versions

Contributing

Any type of contribution is welcome, here are some examples of how you may contribute to this project:

- Use Ant Design Pro in your daily work.
- Submit [issues](#) to report bugs or ask questions.
- Propose [pull requests](#) to improve our code.

