

Title:

[add to cart] Add Product while User isn't logged in.

Preconditions:

User isn't logged into the website.

User has internet connectivity.

Product is available for purchase.

Steps:

Open the "book cart" and go to the product listing page.

Ensure the user isn't logged.

Click on any book listed on the page to view its detailed page.

Ensure the selected book is available for purchase.

Click on the "Add to Cart" button for the selected book..

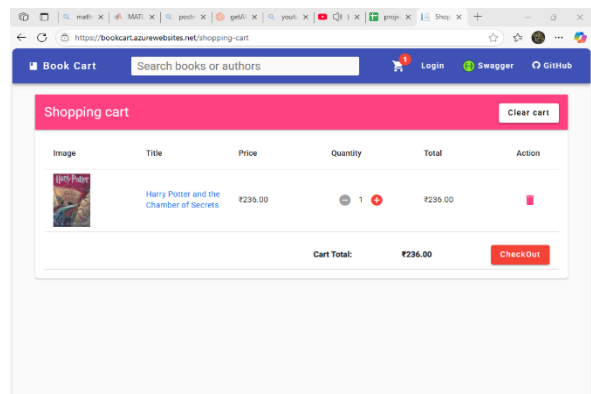
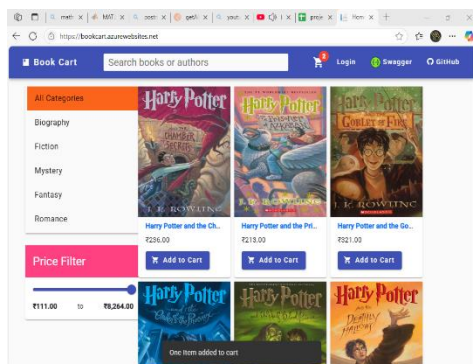
Expected Result:

Users can't add the book to the cart without logging in.

Actual Result:

The book is added to the cart.

Attachments:



Title:

[clear cart] clear Product while User isn't logged in.

Preconditions:

User isn't logged in.

Cart has at least one product added.

Steps:

Navigate to the website.

Go to the cart page.

Verify that the cart contains products.

Click on the "Clear Cart" button.

Expected Result:

All products aren't removed from the cart.

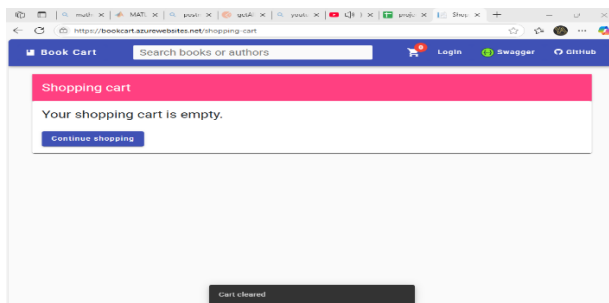
The products should remain in the cart after refreshment.

Actual Result:

The cart is empty.

A message like "cart cleared" display.

Attachments:



Title:

[clear cart] Don't remove the item by reducing the quantity.

Preconditions:

User is logged in.

Cart contains at least one item with quantity > 1.

Steps:

Log in with valid users.

Navigate to the cart.

Locate a product in the cart with a quantity control.

Click the “-” (minus) button until the quantity becomes zero.

Expected Result:

Once the quantity is set to zero:

The item is automatically removed from the cart.

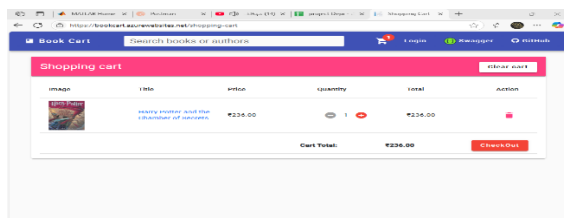
A success or info message may be shown.

Cart total and item count are updated accordingly.

Actual Result:

when click the “-” button, the minimum quantity becomes 1. A product couldn't remove.

Attachments:



Title:

[clear cart] Don't appear an icon.

Preconditions:

User isn't logged into the website.

User has internet connectivity.

Product is available for purchase.

Steps:

Open the website and go to the product listing page.

Ensure the user isn't logged.

Click on any product on the page to view its detailed page.

Ensure the selected product is available for purchase.

Click on the "Add to Cart" button.

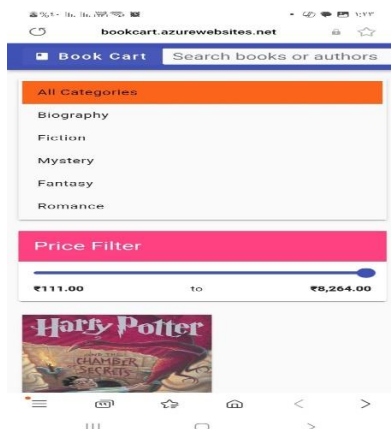
Expected Result:

Users cannot add the telephone to the cart without logging in.

Actual Result:

The telephone is added to the cart.

Attachments:



Title:

[clear cart] Don't appear a icon.

Preconditions:

User is logged into the website.

The window size is set to a small size.

At least one product is already added to the cart.

Steps:

Open the browser in small-screen mode.

Go to the cart page.

Click on the "clear cart".

Expected Result:

The products should be removed from the cart.

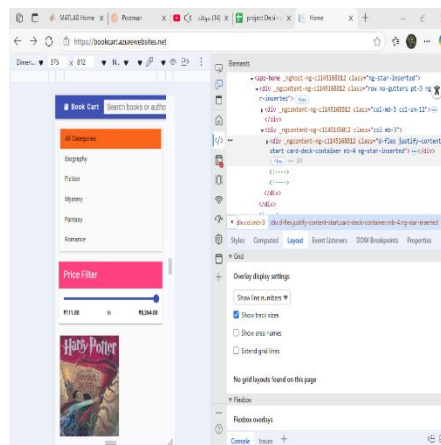
A message like "cart cleared" should be displayed.

the products couldn't remain in the cart after refresh.

Actual Result:

When I opened the website, the cart did not appear, so I could not clear the product.

Attachments:



Title:

[view cart] View Cart while user is logout.

Preconditions:

Users open the website while user is logout.
Cart has items.

Steps:

Navigate to the website/app.
Add products
Click on the Cart button.

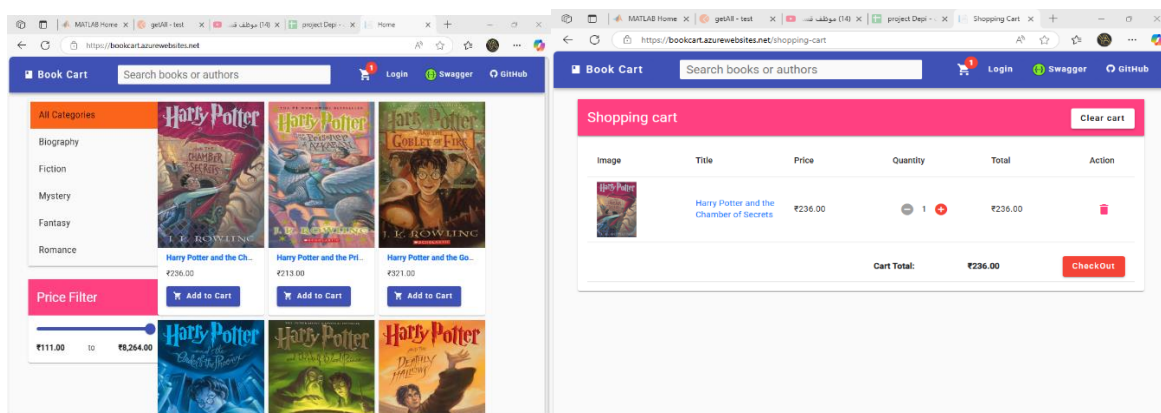
Expected Result:

The cart page doesn't display cart.

Actual Result:

The cart page displays a product and check out button.

Attachments:



Title:

[view cart] View Cart while user is offline.

Preconditions:

The application has been opened at least once with a network connection.
Cart has items.

Steps:

- Open the application or website with an active internet connection.
- Add one or more items to the cart.
- Disconnect the internet.
- Try to navigate to the Cart page.
- Click on the "Add to Cart" button.

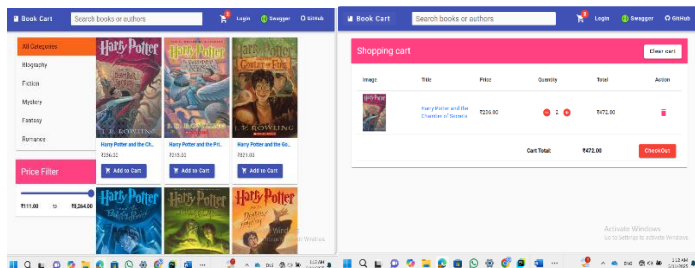
Expected Result:

The cart page may not load or show a fallback offline state.

Actual Result:

The cart page displays products and check out button.

Attachments:



Title:

[view cart] Don't appear an icon.

Preconditions:

Users have added items to the cart.

The website is opened by small window size.

Steps:

Open the website.

Minimize the browser window to small screen .

Navigate to the Cart page.

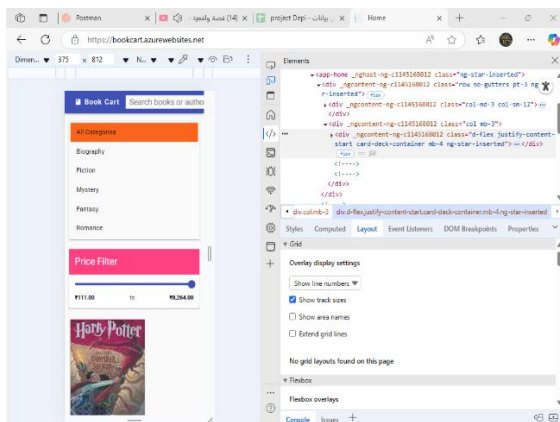
Expected Result:

The cart page should display the products.

Actual Result:

The button of cart doesn't appear.

Attachments:



Title:

[view cart] Don't appear an icon.

Preconditions:

User has added items to the cart.
The website is opened from mobile.

Steps:

Open the browser on the mobile.
Navigate to the website.
Add products to the cart.
Click the Cart icon.

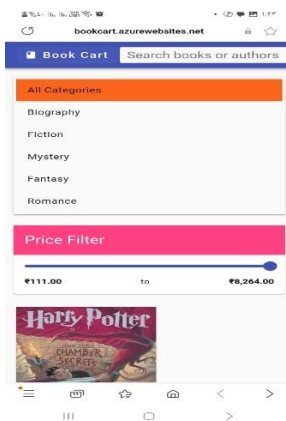
Expected Result:

The cart page should display the products.

Actual Result:

The button of cart doesn't appear.

Attachments:



Title:

[continue shopping] continue shopping while User isn't logged in

Preconditions:

The user is not logged in
the shopping cart is empty.

Steps:

- User isn't logged in
- Don't add any product to the shopping cart.
- Go to the shopping cart.
- Click on the "Continue Shopping" button."

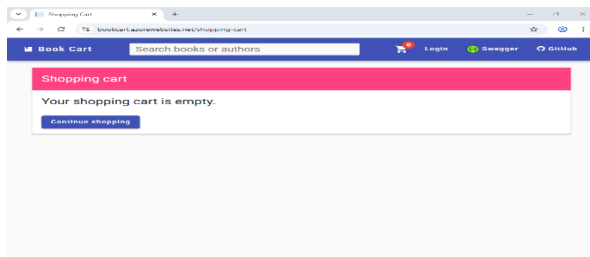
Expected Result:

User isn't redirected to the product browsing page .

Actual Result:

The "Continue Shopping" button successfully redirected the user to the product listing page.

Attachments:



Title:

[continue shopping] Do not continue shopping while there are products in cart.

Preconditions:

The user is on the shopping cart page.
At least one product is already added to the cart.

Steps:

- Open the website.
- add one or more items to the cart.
- Navigate the shopping cart page.
- Click the "Continue Shopping" button.

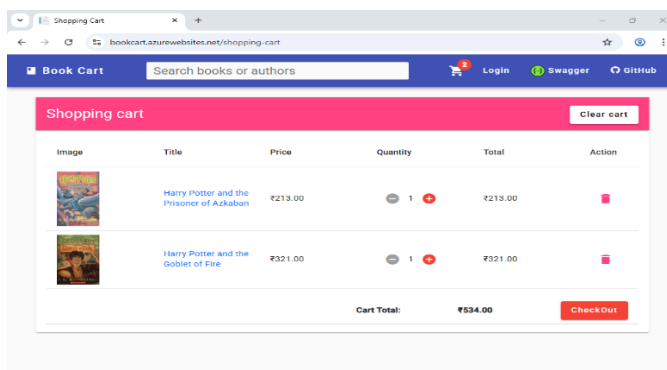
Expected Result:

User is redirected to a shopping page.
The cart still contains all previously added products.

Actual Result:

The "Continue Shopping" button is not visible, so I will not be able to continue shopping.

Attachments:



Title:

[Continue shopping] Don't appear an icon.

Preconditions:

User is using an phone.
shopping cart is empty.

Steps:

- Launch the website on an phone.
- Don't add any product to the cart.
- Navigate to the shopping cart page.
- Click the "Continue Shopping" button.

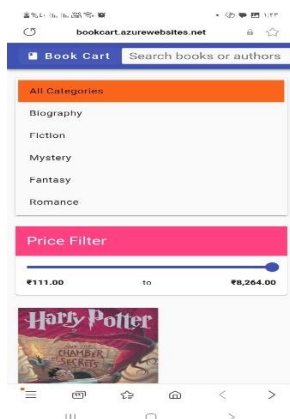
Expected Result:

User is redirected to the product browsing page.

Actual Result:

When I opened the website, the cart did not appear, so "continue shopping" Button wasn't clearly visible.

Attachments:



Title:

[Continue shopping] Don't appear an icon.

Preconditions:

Browser is small window size.

shopping cart is empty.

Steps:

- Open the website.
- The browser is small window.
- Don't add any product to the shopping cart.
- Go to the Shopping Cart page.
- Click on the "Continue Shopping" button.

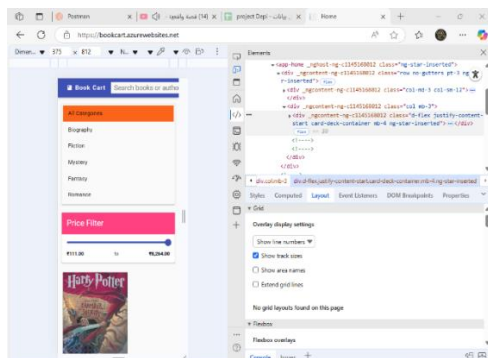
Expected Result:

User is redirected to the product browsing page.

Actual Result:

When I opened the website, the cart did not appear, so "continue shopping" Button wasn't clearly visible.

Attachments:



Title:

[Continue Shopping] Continue Shopping when the user is offline.

Preconditions:

User is on the Shopping Cart page.
Internet connection is turned off.
shopping cart is empty.

Steps:

Open the website with an active internet connection.
Navigate to the Shopping Cart page.
Disable the internet connection.
Click the "Continue Shopping" button.

Expected Result:

message like "You're offline. Please reconnect to continue shopping."

Actual Result:

The "Continue Shopping" button successfully redirected the user to the product listing page.

Attachments:

https://drive.google.com/file/d/1_cFlm49dCl-_AOIatr_zSldZsnB2PaFJ/view?usp=sharing

Title:

[search] No placeholder is displayed.

Preconditions:

User is on the website.

No product exists that matches the entered keyword.

Steps:

Open the website.

Locate the Search bar.

Enter an invalid.

Press Enter .

Expected Result:

The system should display a clear message like:

"No products found matching your search."

Actual Result:

When entering a invalid product, the main page appears and there is any message.

Attachments:

https://drive.google.com/file/d/1DBRAJUKag-3EL_QAWoTY4f5hT_wOQNE-/view?usp=sharing

Title:

[search] search while User is offline.

Preconditions:

User is disconnected from the internet.

Steps:

Disconnect the device from the internet.

Open the website.

Try entering a keyword in the Search bar and initiate a search.

Expected Result:

The system should Prevent the search from executing.

Actual Result:

The search process will be completed and the product you want to search for will appear.

Attachments:

<https://drive.google.com/file/d/1VrBPXQwmEPxwRuxuGByQxetxlLOAk4Ho/view?usp=sharing>

Title:

[check out] Do not appear an icon.

Preconditions:

User is logged in.

Product(s) have been added to the cart.

Steps:

launch the application in a browser on the phone.

Login with valid credentials

Navigate to a product page and add product to cart

Click the cart icon and proceed to cart page

Click "Checkout".

Expected Result:

Order is saved in the system.

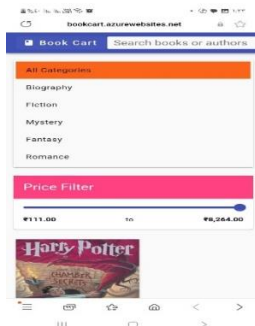
User receives confirmation via email (if configured).

Cart is cleared after successful checkout.

Actual Result:

When I opened the website, the cart did not appear, so I could not check out products

Attachments:



Title:

[check out] Do not appear an icon.

Preconditions:

User is logged in.

Product(s) have been added to the cart.

Steps:

launch the application in a browser

Resize the browser window to 375x667 pixels

Login with valid credentials

Navigate to a product page and add product to cart

Click the cart icon and proceed to cart page

Click “Checkout.”

Expected Result:

Order is saved in the system.

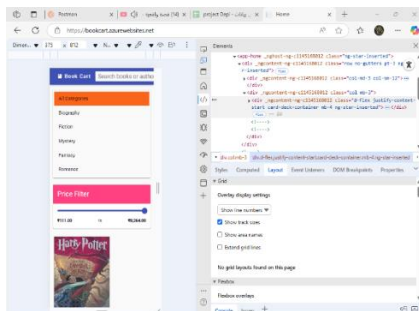
User receives confirmation via email (if configured).

Cart is cleared after successful checkout.

Actual Result:

When I opened the website, the cart did not appear, so I could not check out for products.

Attachments:



Title:

[check out] check out when user is offline.

Preconditions:

Product is in cart.

User is logged in.

Internet connection is active initially.

Steps:

Log in to the website.

Add a product to the cart.

Go to the cart page.

Disable the internet connection.

Click "Checkout".

Expected Result:

No action is allowed until the internet is restored.

Actual Result:

A page will appear with the name of the product and the price, and something will appear on the side that I will enter my data in, but the request don't will complete.

Attachments:

<https://drive.google.com/file/d/1-r8k7S0iFADxkf6i1o0ArFSijzYhXU5o/view?usp=sharing>

Thanks