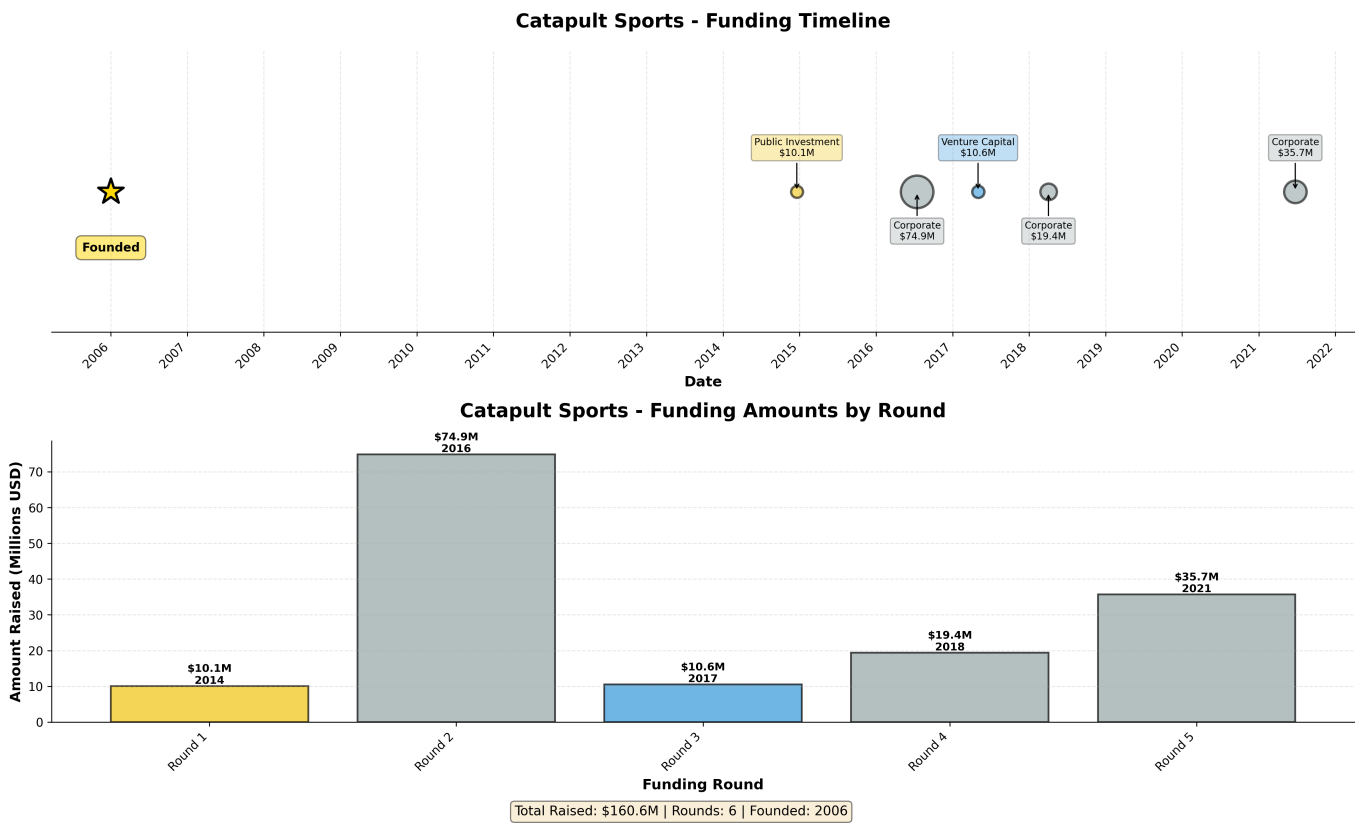


Table of Contents

- **Appendix 01:** Catapult Sports
- **Appendix 02:** Empatica
- **Appendix 03:** Fitbit
- **Appendix 04:** Flow Neuroscience
- **Appendix 05:** GOQii
- **Appendix 06:** Oura
- **Appendix 07:** Peloton
- **Appendix 08:** Playermaker
- **Appendix 09:** Pulsetto
- **Appendix 10:** ThingX
- **Appendix 11:** Ultrahuman
- **Appendix 12:** Whoop
- **Appendix 13:** Zepp Health

Appendix 1: Catapult Sports

Company ID: 56236-96 Visualization:



A1.1 Company Overview

Attribute	Value
Company Name	Catapult Sports
Year Founded	2006
Current Age	18 years (as of 2024)
Industry	Healthcare Devices and Supplies
Headquarters	Melbourne, Australia
Website	www.catapult.com
Employees	430 (as of 03/30/2024)

Description: Developer of wearable technology products designed to advance athlete performances.

A1.2 Financing Summary

Metric	Value
--------	-------

Metric	Value
First Financing Date	N/A
Time to First Financing	N/A
First Deal Type	Early Stage VC
First Deal Size	\$10.0M
Total Capital Raised	\$160.6M
Number of Rounds	6
Current Status	Formerly Angel backed
Business Status	Generating Revenue/Not Profitable

A1.3 Financing History

Round	Date	Deal Type	Deal Class	Amount	Pre-Money	Post-Money
1	N/A	Early Stage VC	Venture Capital	\$10.0M	N/A	N/A
2	12/19/2014	IPO	Public Investment	\$10.1M	\$45.5M	\$55.6M
3	07/15/2016	PIPE	Corporate	\$74.9M	N/A	N/A
4	05/02/2017	PIPE	Venture Capital	\$10.6M	N/A	N/A
5	04/03/2018	PIPE	Corporate	\$19.4M	N/A	N/A
6	06/24/2021	PIPE	Corporate	\$35.7M	N/A	N/A

A1.4 Valuation

Metric	Value
First Valuation	N/A
Last Known Valuation	\$55.6M
Last Valuation Date	12/19/2014

A1.5 Exit Events

Attribute	Value
Exit Event	Yes (IPO)
Exit Details	ASX: CAT
Ownership Status	Publicly Held

A1.6 Investment & Acquisition Activity

Attribute	Value
Active as Investor/Acquirer	Yes (Investor)
Summary	5 investments, active, 1 acquisitions
Investor Type	Corporation
Total Investments	5
Active Portfolio	companies
Last Investment	SBG Sports Software (06/23/2021)

Acquisitions Made (Top 10)

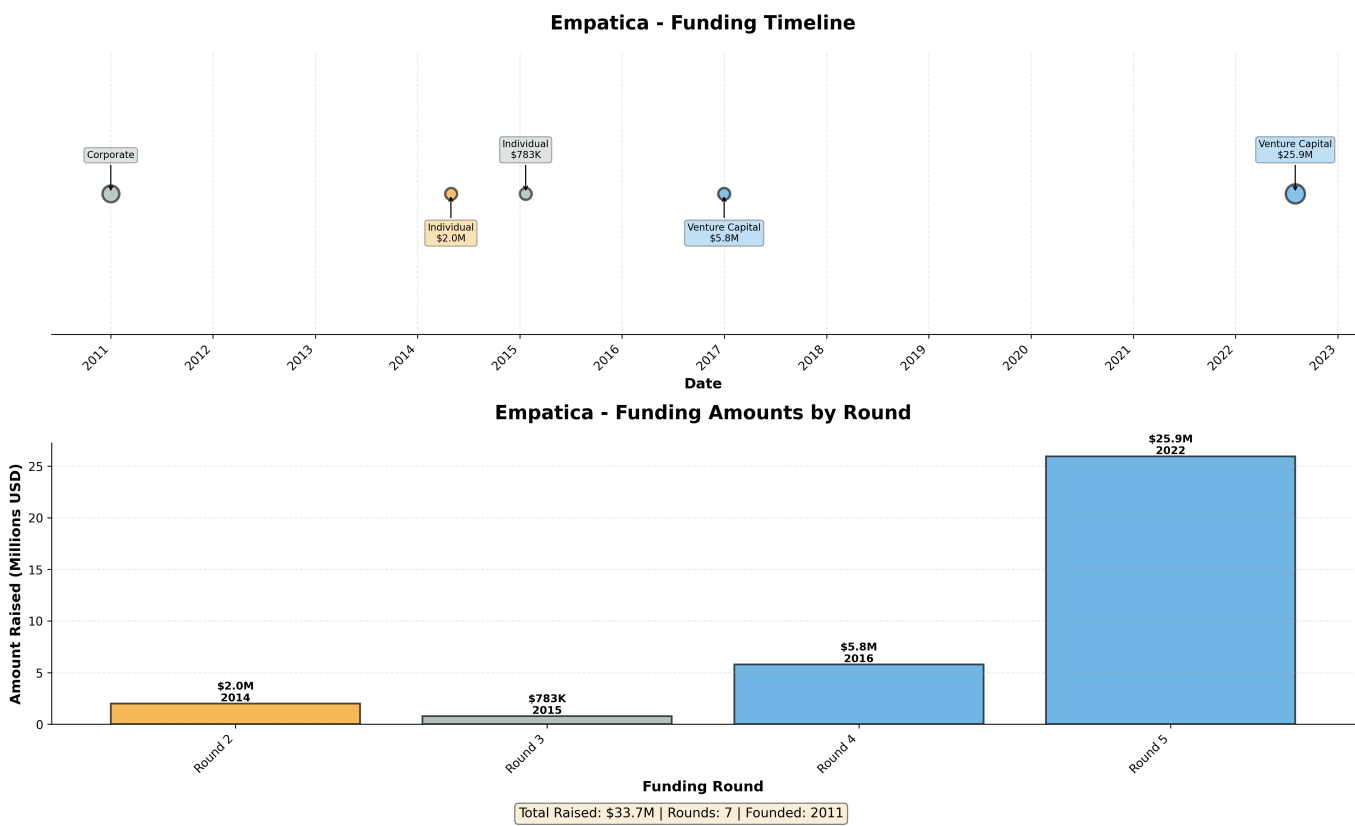
#	Target Company	Date	Amount
1	XOS Digital	08/11/2016	\$80.0M

A1.7 Key Investors

Investors (by round)
3
2

Appendix 2: Empatica

Company ID: 107433-19 Visualization:



A2.1 Company Overview

Attribute	Value
Company Name	Empatica
Year Founded	2011
Current Age	13 years (as of 2024)
Industry	Healthcare Devices and Supplies
Headquarters	Cambridge, MA
Website	www.empatica.com
Employees	116 (as of 04/01/2025)

Description: Developer of medical wearable devices designed for health monitoring, forecasting, treatment, and research.

A2.2 Financing Summary

Metric	Value
First Financing Date	01/01/2011
Time to First Financing	1 months
First Deal Type	University Spin-Out
First Deal Size	N/A
Total Capital Raised	\$33.7M
Number of Rounds	7
Current Status	Venture Capital-Backed
Business Status	Generating Revenue

A2.3 Financing History

Round	Date	Deal Type	Deal Class	Amount	Pre-Money	Post-Money
1	N/A	Accelerator/Incubator	Other	N/A	N/A	N/A
2	N/A	Accelerator/Incubator	Other	N/A	N/A	N/A
3	01/01/2011	University Spin-Out	Corporate	N/A	N/A	N/A
4	04/30/2014	Seed Round	Individual	\$2.0M	N/A	N/A
5	01/22/2015	Product Crowdfunding	Individual	\$783K	N/A	N/A
6	12/31/2016	Later Stage VC	Venture Capital	\$5.8M	N/A	N/A
7	08/02/2022	Later Stage VC	Venture Capital	\$25.9M	N/A	N/A

A2.4 Valuation

Metric	Value
First Valuation	N/A
Last Known Valuation	N/A
Last Valuation Date	N/A

A2.5 Exit Events

Attribute	Value
-----------	-------

Attribute	Value
Exit Event	No
Exit Details	
Ownership Status	Privately Held (backing)

A2.6 Investment & Acquisition Activity

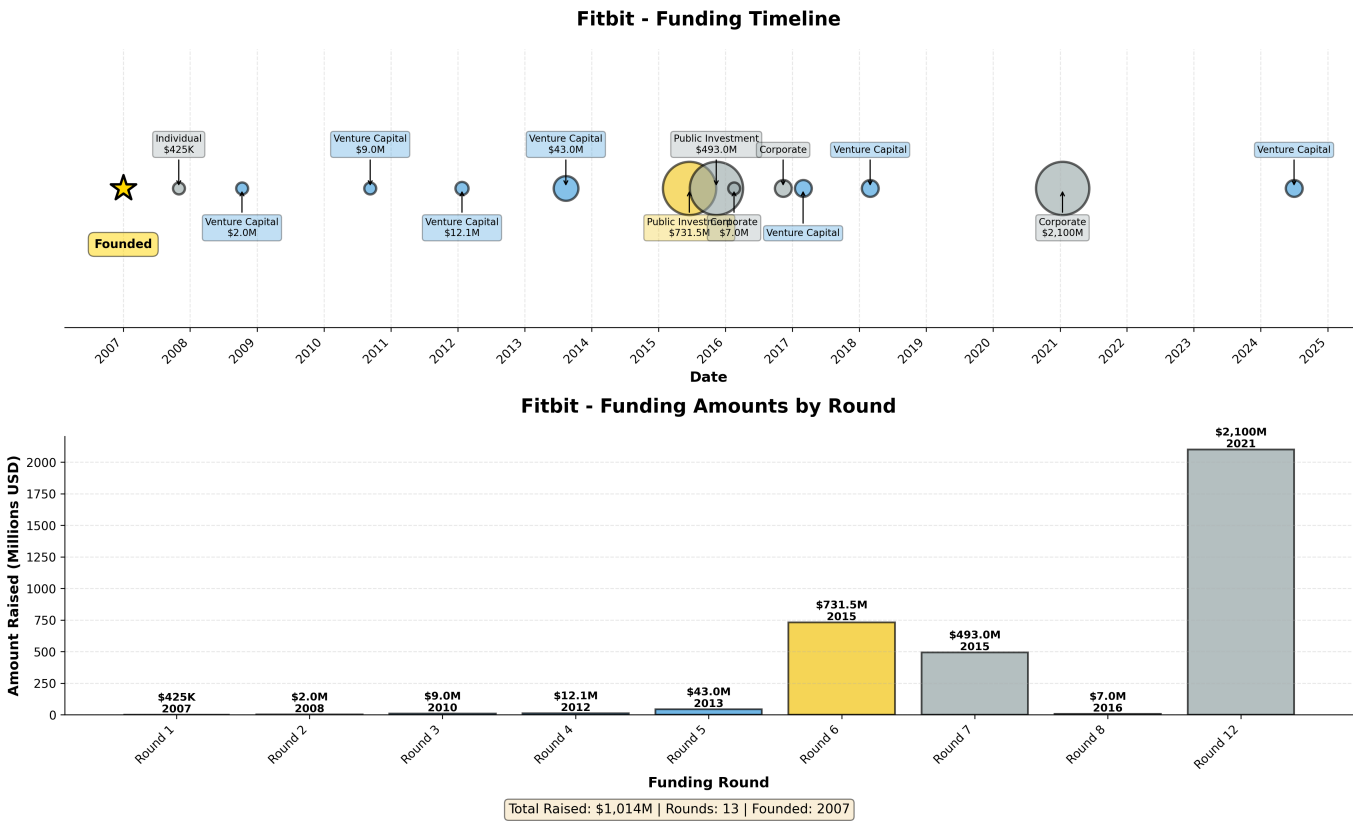
Attribute	Value
Active as Investor/Acquirer	No

A2.7 Key Investors

Investors (by round)
3
5
1

Appendix 3: Fitbit

Company ID: 50982-94 Visualization:



A3.1 Company Overview

Attribute	Value
Company Name	Fitbit
Year Founded	2007
Current Age	17 years (as of 2024)
Industry	Consumer Durables
Headquarters	San Francisco, CA
Website	www.fitbit.com
Employees	1764 (as of 10/03/2020)

Description: Developer of digital health and fitness devices designed to track fitness level and health.

A3.2 Financing Summary

Metric	Value
--------	-------

Metric	Value
First Financing Date	10/31/2007
Time to First Financing	10 months
First Deal Type	Angel (individual)
First Deal Size	\$425K
Total Capital Raised	\$1,014M
Number of Rounds	13
Current Status	Venture Capital-Backed
Business Status	Generating Revenue

A3.3 Financing History

Round	Date	Deal Type	Deal Class	Amount	Pre-Money	Post-Money
1	10/31/2007	Angel (individual)	Individual	\$425K	\$625K	\$1.1M
2	10/10/2008	Early Stage VC	Venture Capital	\$2.0M	\$5.8M	\$7.8M
3	09/10/2010	Early Stage VC	Venture Capital	\$9.0M	\$21.8M	\$30.8M
4	01/24/2012	Later Stage VC	Venture Capital	\$12.1M	\$44.2M	\$56.2M
5	08/13/2013	Later Stage VC	Venture Capital	\$43.0M	\$300.9M	\$343.9M
6	06/18/2015	IPO	Public Investment	\$731.5M	\$3,667M	\$4,114M
7	11/12/2015	Public Investment 2nd Offering	Public Investment	\$493.0M	N/A	N/A
8	02/17/2016	PIPE	Corporate	\$7.0M	N/A	N/A
9	11/11/2016	Merger/Acquisition	Corporate	N/A	N/A	N/A
10	02/28/2017	Secondary Transaction - Open Market	Venture Capital	N/A	N/A	N/A
11	03/01/2018	Secondary Transaction - Open Market	Venture Capital	N/A	N/A	N/A
12	01/14/2021	Merger/Acquisition	Corporate	\$2,100M	N/A	\$2,100M

Round	Date	Deal Type	Deal Class	Amount	Pre-Money	Post-Money
13	07/01/2024	Later Stage VC	Venture Capital	N/A	N/A	N/A

A3.4 Valuation

Metric	Value
First Valuation	\$1.1M
Last Known Valuation	\$2,100M
Last Valuation Date	01/14/2021

A3.5 Exit Events

Attribute	Value
Exit Event	Yes (Acquisition)
Exit Details	Acquired by Alphabet (Google) for \$2.1B (01/14/2021). Previously IPO'd in 2015.
Ownership Status	Privately Held (backing)

A3.6 Investment & Acquisition Activity

Attribute	Value
Active as Investor/Acquirer	Yes (Investor)
Summary	10 investments, 2 active, 6 acquisitions
Investor Type	VC-Backed Company
Total Investments	10
Active Portfolio	2 companies
Last Investment	Juicy Marbles (11/24/2021)

Acquisitions Made (Top 10)

#	Target Company	Date	Amount
1	Doki Technologies	05/10/2020	N/A
2	Twine Health	02/01/2018	\$16.7M
3	Coin	05/12/2016	\$7.0M
4	Vector Watch	01/10/2017	\$15.0M

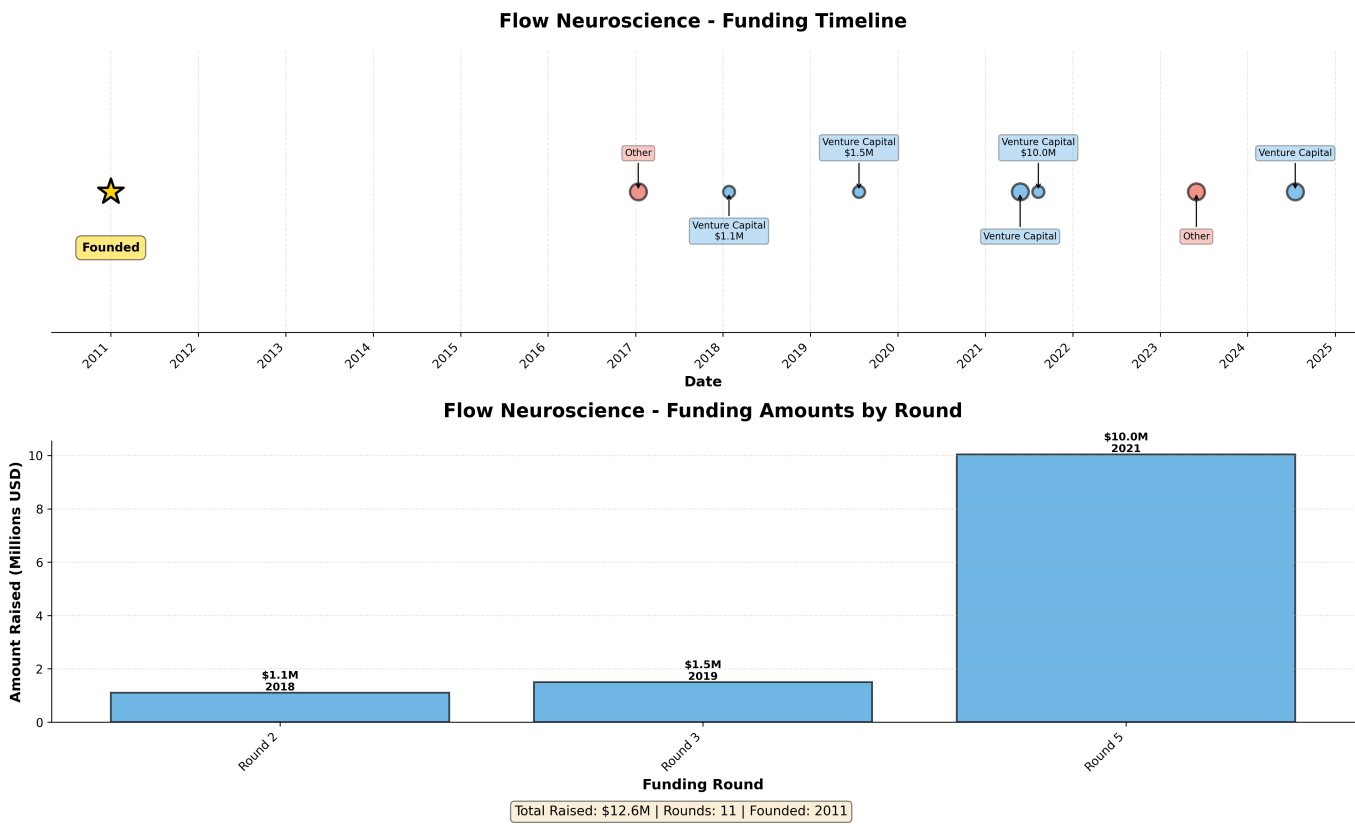
#	Target Company	Date	Amount
5	Pebble Watch	12/06/2016	\$23.4M
6	FitStar Labs	03/05/2015	\$32.5M

A3.7 Key Investors

Investors (by round)
3
5
4
1
2
10

Appendix 4: Flow Neuroscience

Company ID: 183205-63 Visualization:



A4.1 Company Overview

Attribute	Value
Company Name	Flow Neuroscience
Year Founded	2011
Current Age	13 years (as of 2024)
Industry	Healthcare Devices and Supplies
Headquarters	Malmö, Sweden
Website	www.flowneuroscience.com
Employees	33 (as of 10/03/2024)

Description: Developer of a brain stimulation headset designed to target both the physical and behavioral elements of major depressive disorder.

A4.2 Financing Summary

Metric	Value
First Financing Date	N/A
Time to First Financing	N/A
First Deal Type	Grant
First Deal Size	N/A
Total Capital Raised	\$12.6M
Number of Rounds	11
Current Status	Venture Capital-Backed
Business Status	Generating Revenue

A4.3 Financing History

Round	Date	Deal Type	Deal Class	Amount	Pre-Money	Post-Money
1	N/A	Grant	Other	N/A	N/A	N/A
2	N/A	Grant	Other	N/A	N/A	N/A
3	N/A	Accelerator/Incubator	Other	N/A	N/A	N/A
4	N/A	Accelerator/Incubator	Other	N/A	N/A	N/A
5	01/12/2017	Accelerator/Incubator	Other	N/A	N/A	N/A
6	01/26/2018	Seed Round	Venture Capital	\$1.1M	N/A	N/A
7	07/23/2019	Early Stage VC	Venture Capital	\$1.5M	N/A	N/A
8	05/26/2021	Later Stage VC	Venture Capital	N/A	N/A	N/A
9	08/10/2021	Later Stage VC	Venture Capital	\$10.0M	N/A	N/A
10	06/01/2023	Accelerator/Incubator	Other	N/A	N/A	N/A
11	07/18/2024	Later Stage VC	Venture Capital	N/A	N/A	N/A

A4.4 Valuation

Metric	Value
First Valuation	N/A

Metric	Value
Last Known Valuation	N/A
Last Valuation Date	N/A

A4.5 Exit Events

Attribute	Value
Exit Event	No
Exit Details	
Ownership Status	Privately Held (backing)

A4.6 Investment & Acquisition Activity

Attribute	Value
Active as Investor/Acquirer	Yes (Investor)
Summary	1 investments, active, 1 acquisitions
Investor Type	VC-Backed Company
Total Investments	1
Active Portfolio	companies
Last Investment	Halo (Therapeutic Devices) (02/05/2021)

Acquisitions Made (Top 10)

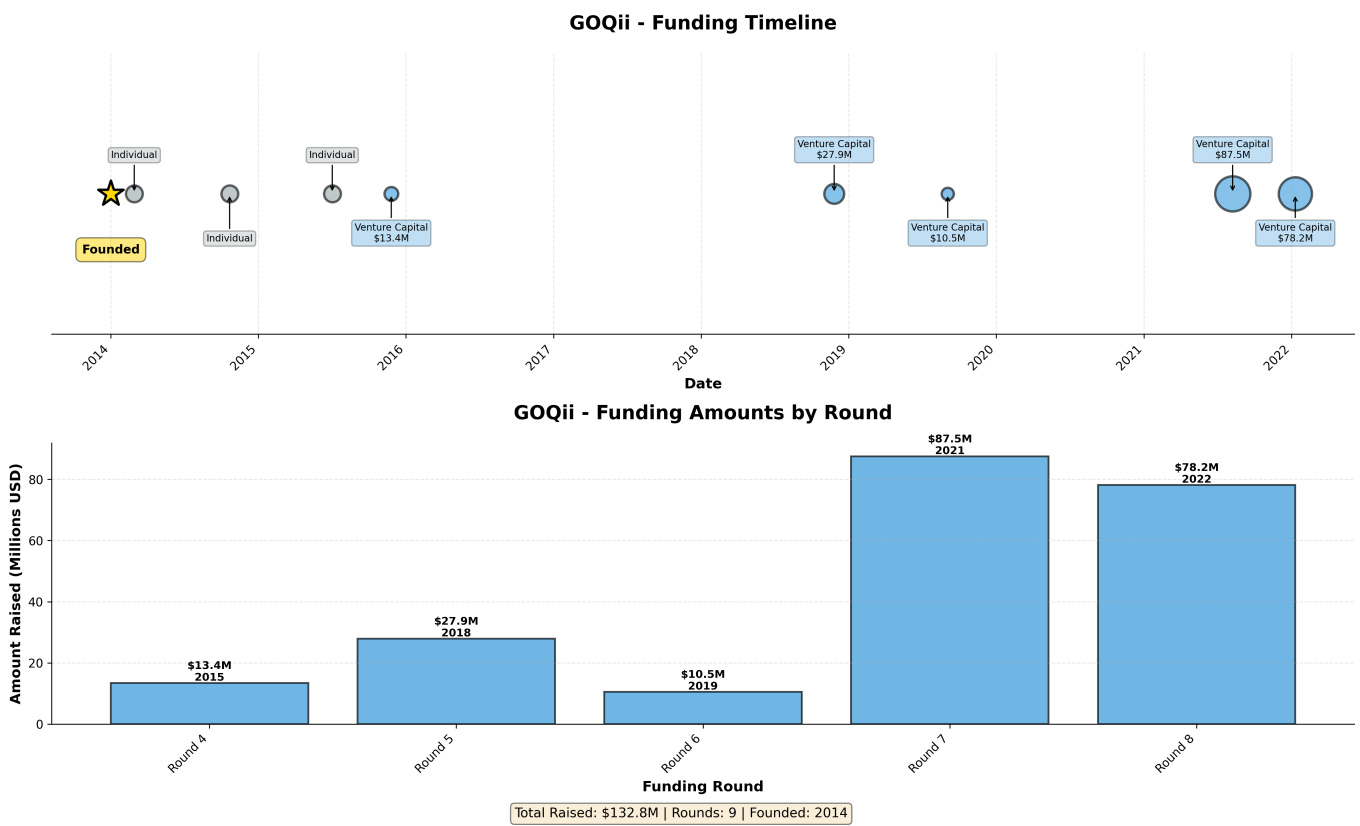
#	Target Company	Date	Amount
1	Halo (Therapeutic Devices)	02/05/2021	N/A

A4.7 Key Investors

Investors (by round)
3
4
1
2
9

Appendix 5: GOQii

Company ID: 65652-22 Visualization:



A5.1 Company Overview

Attribute	Value
Company Name	GOQii
Year Founded	2014
Current Age	10 years (as of 2024)
Industry	Healthcare Services
Headquarters	Redwood City, CA
Website	www.goqii.com
Employees	268 (as of 03/30/2022)

Description: Developer of a fitness device designed to improve health and increase longevity.

A5.2 Financing Summary

Metric	Value
--------	-------

Metric	Value
First Financing Date	02/28/2014
Time to First Financing	2 months
First Deal Type	Angel (individual)
First Deal Size	N/A
Total Capital Raised	\$132.8M
Number of Rounds	9
Current Status	Venture Capital-Backed
Business Status	Generating Revenue

A5.3 Financing History

Round	Date	Deal Type	Deal Class	Amount	Pre-Money	Post-Money
1	N/A	Secondary Transaction - Private	Venture Capital	N/A	N/A	N/A
2	02/28/2014	Angel (individual)	Individual	N/A	N/A	N/A
3	10/22/2014	Angel (individual)	Individual	N/A	N/A	N/A
4	07/03/2015	Angel (individual)	Individual	N/A	N/A	N/A
5	11/26/2015	Early Stage VC	Venture Capital	\$13.4M	\$18.0M	\$31.4M
6	11/26/2018	Early Stage VC	Venture Capital	\$27.9M	\$81.0M	\$108.9M
7	09/03/2019	Later Stage VC	Venture Capital	\$10.5M	N/A	N/A
8	08/08/2021	Later Stage VC	Venture Capital	\$87.5M	N/A	N/A
9	01/10/2022	Later Stage VC	Venture Capital	\$78.2M	N/A	N/A

A5.4 Valuation

Metric	Value
First Valuation	N/A
Last Known Valuation	\$108.9M

Metric	Value
Last Valuation Date	11/26/2018

A5.5 Exit Events

Attribute	Value
Exit Event	No
Exit Details	
Ownership Status	Privately Held (backing)

A5.6 Investment & Acquisition Activity

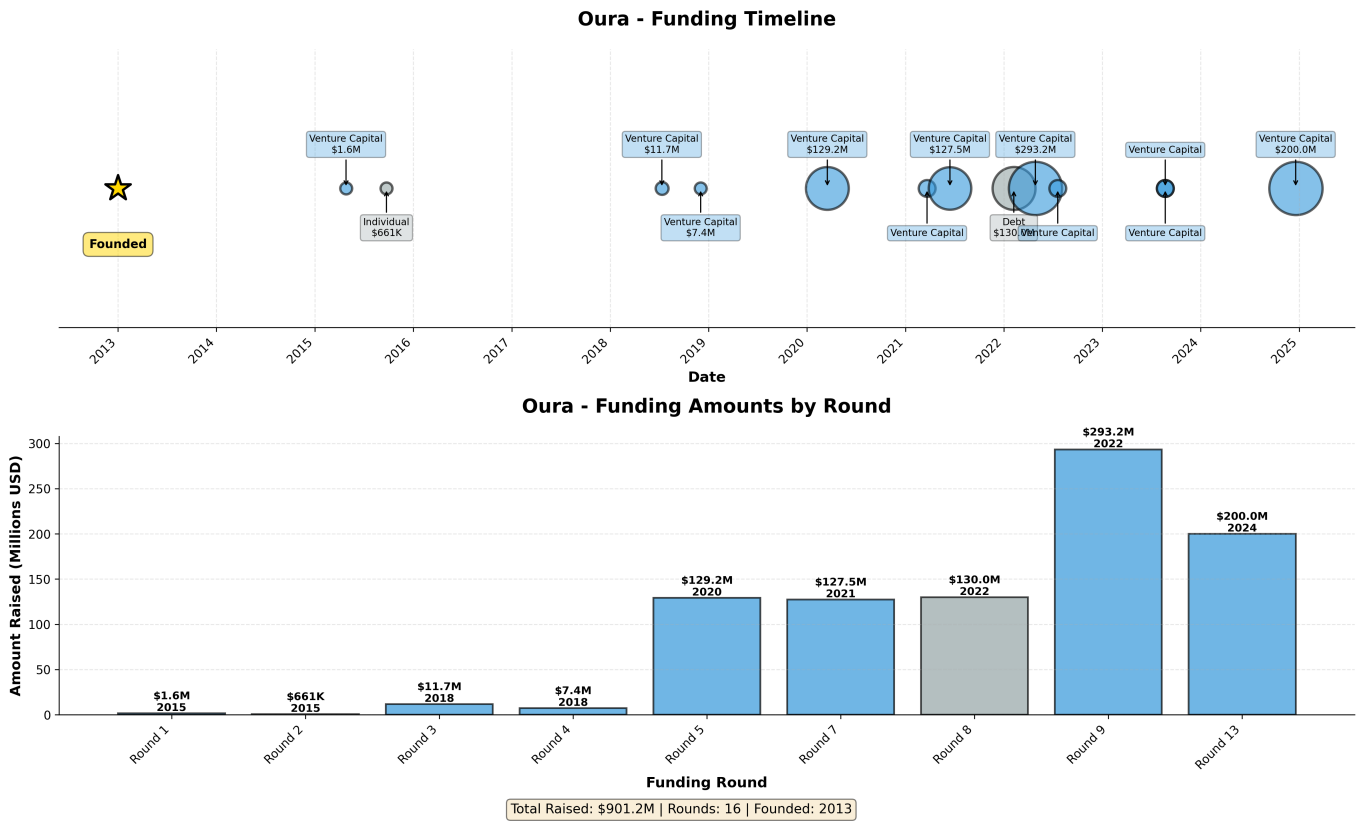
Attribute	Value
Active as Investor/Acquirer	No

A5.7 Key Investors

Investors (by round)
3
15
8
18
7
11

Appendix 6: Oura

Company ID: 110783-26 Visualization:



A6.1 Company Overview

Attribute	Value
Company Name	Oura
Year Founded	2013
Current Age	11 years (as of 2024)
Industry	Consumer Durables
Headquarters	Oulu, Finland
Website	www.ouraring.com
Employees	700 (as of 01/18/2025)

Description: Developer of a wellness wearable ring designed to track and improve sleep quality and performance.

A6.2 Financing Summary

Metric	Value
First Financing Date	04/27/2015
Time to First Financing	2.3 years
First Deal Type	Seed Round
First Deal Size	\$1.6M
Total Capital Raised	\$901.2M
Number of Rounds	16
Current Status	Venture Capital-Backed
Business Status	Generating Revenue

A6.3 Financing History

Round	Date	Deal Type	Deal Class	Amount	Pre-Money	Post-Money
1	N/A	Grant	Other	\$323K	N/A	N/A
2	N/A	Secondary Transaction - Private	Venture Capital	N/A	N/A	N/A
3	N/A	Secondary Transaction - Private	Venture Capital	N/A	N/A	N/A
4	04/27/2015	Seed Round	Venture Capital	\$1.6M	\$5.3M	\$6.1M
5	09/24/2015	Equity Crowdfunding	Individual	\$661K	\$3.7M	\$4.3M
6	07/12/2018	Later Stage VC	Venture Capital	\$11.7M	\$14.6M	\$24.8M
7	12/03/2018	Later Stage VC	Venture Capital	\$7.4M	\$31.3M	\$35.2M
8	03/17/2020	Later Stage VC	Venture Capital	\$129.2M	\$596.0M	\$725.2M
9	03/22/2021	Secondary Transaction - Private	Venture Capital	N/A	N/A	N/A
10	06/15/2021	Later Stage VC	Venture Capital	\$127.5M	\$772.5M	\$900.0M
11	02/07/2022	Debt - General	Debt	\$130.0M	N/A	N/A
12	04/28/2022	Later Stage VC	Venture Capital	\$293.2M	\$2,056M	\$2,350M

Round	Date	Deal Type	Deal Class	Amount	Pre-Money	Post-Money
13	07/20/2022	Secondary Transaction - Private	Venture Capital	N/A	N/A	N/A
14	08/23/2023	Secondary Transaction - Private	Venture Capital	N/A	N/A	N/A
15	08/23/2023	Later Stage VC	Venture Capital	N/A	N/A	N/A
16	12/19/2024	Later Stage VC	Venture Capital	\$200.0M	\$5,000M	\$5,200M

A6.4 Valuation

Metric	Value
First Valuation	\$6.1M
Last Known Valuation	\$5,200M
Last Valuation Date	12/19/2024

A6.5 Exit Events

Attribute	Value
Exit Event	No
Exit Details	
Ownership Status	Privately Held (backing)

A6.6 Investment & Acquisition Activity

Attribute	Value
Active as Investor/Acquirer	Yes (Investor)
Summary	3 investments, active, 26 acquisitions
Investor Type	VC-Backed Company
Total Investments	3
Active Portfolio	companies
Last Investment	Sparta Science (10/31/2024)

Acquisitions Made (Top 10)

#	Target Company	Date	Amount
1	Picaboo	04/16/2022	N/A
2	The Behavioural Insights Team	12/13/2021	\$20.5M
3	Silatronix	11/01/2021	N/A
4	CloudSkiff	10/29/2021	N/A
5	Cannabliss & Co.	01/01/2018	N/A
6	Tapit	08/10/2017	N/A
7	CannTx	10/29/2021	\$11.9M
8	Predictive Discovery		\$2.0M
9	Terradiol	08/01/2018	N/A
10	Avail Support	02/23/2021	N/A

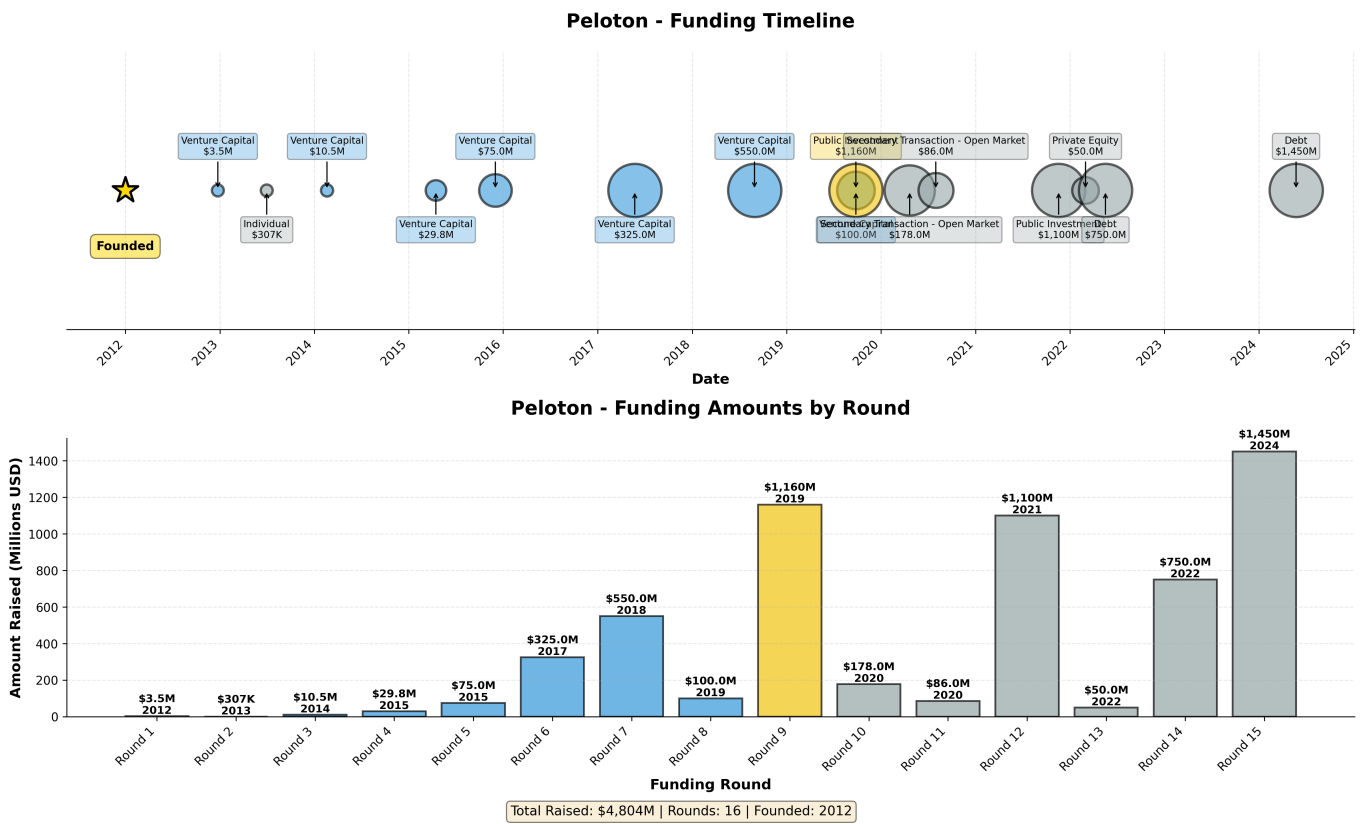
Plus 16 additional acquisitions

A6.7 Key Investors

Investors (by round)
12
8
1
2
27
10
13

Appendix 7: Peloton

Company ID: 61931-08 Visualization:



A7.1 Company Overview

Attribute	Value
Company Name	Peloton
Year Founded	2012
Current Age	12 years (as of 2024)
Industry	Consumer Durables
Headquarters	New York, NY
Website	www.onepeloton.com
Employees	2322 (as of 06/30/2024)

Description: Provider of integrated at-home fitness equipment designed to bring boutique fitness into the home.

A7.2 Financing Summary

Metric	Value
First Financing Date	12/24/2012
Time to First Financing	1.0 years
First Deal Type	Early Stage VC
First Deal Size	\$3.5M
Total Capital Raised	\$4,804M
Number of Rounds	16
Current Status	Formerly VC-backed
Business Status	Generating Revenue/Not Profitable

A7.3 Financing History

Round	Date	Deal Type	Deal Class	Amount	Pre-Money	Post-Money
1	N/A	Secondary Transaction - Private	Venture Capital	N/A	N/A	N/A
2	12/24/2012	Early Stage VC	Venture Capital	\$3.5M	\$14.0M	\$17.5M
3	07/01/2013	Product Crowdfunding	Individual	\$307K	N/A	N/A
4	02/19/2014	Early Stage VC	Venture Capital	\$10.5M	\$25.0M	\$35.5M
5	04/16/2015	Later Stage VC	Venture Capital	\$29.8M	\$56.7M	\$86.5M
6	12/02/2015	Later Stage VC	Venture Capital	\$75.0M	\$260.0M	\$335.0M
7	05/24/2017	Later Stage VC	Venture Capital	\$325.0M	\$925.0M	\$1,250M
8	08/30/2018	Later Stage VC	Venture Capital	\$550.0M	\$3,600M	\$4,150M
9	09/26/2019	PIPE	Venture Capital	\$100.0M	N/A	N/A
10	09/26/2019	IPO	Public Investment	\$1,160M	\$6,942M	\$8,102M
11	04/21/2020	Secondary Transaction - Open Market	N/A	\$178.0M	N/A	N/A

Round	Date	Deal Type	Deal Class	Amount	Pre-Money	Post-Money
12	07/31/2020	Secondary Transaction - Open Market	N/A	\$86.0M	N/A	N/A
13	11/18/2021	Public Investment 2nd Offering	Public Investment	\$1,100M	N/A	N/A
14	03/02/2022	Secondary Transaction - Private	Private Equity	\$50.0M	N/A	N/A
15	05/18/2022	General Corporate Purpose	Debt	\$750.0M	N/A	N/A
16	05/24/2024	Debt Refinancing	Debt	\$1,450M	N/A	N/A

A7.4 Valuation

Metric	Value
First Valuation	\$17.5M
Last Known Valuation	\$8,102M
Last Valuation Date	09/26/2019

A7.5 Exit Events

Attribute	Value
Exit Event	Yes (IPO)
Exit Details	NAS: PTON
Ownership Status	Publicly Held

A7.6 Investment & Acquisition Activity

Attribute	Value
Active as Investor/Acquirer	Yes (Investor)
Summary	10 investments, 1 active, 25 acquisitions
Investor Type	Corporation
Total Investments	10
Active Portfolio	1 companies
Last Investment	Envirly (11/29/2023)

Acquisitions Made (Top 10)

#	Target Company	Date	Amount
1	Altima Dental Canada	08/15/2022	N/A
2	Grenova	03/04/2022	N/A
3	ZeroFox	08/04/2022	\$170.0M
4	Clinique De Fertilite Conceptia Fertility Clinic	06/21/2021	N/A
5	Atlas (Electronics)	01/01/2020	N/A
6	Aiqudo	02/09/2021	\$57.7M
7	Otari Mats	12/14/2020	N/A
8	Generation Fertility	01/13/2021	N/A
9	Aurora Reproductive Care	12/22/2020	N/A
10	Airway Oxygen	09/30/2020	N/A

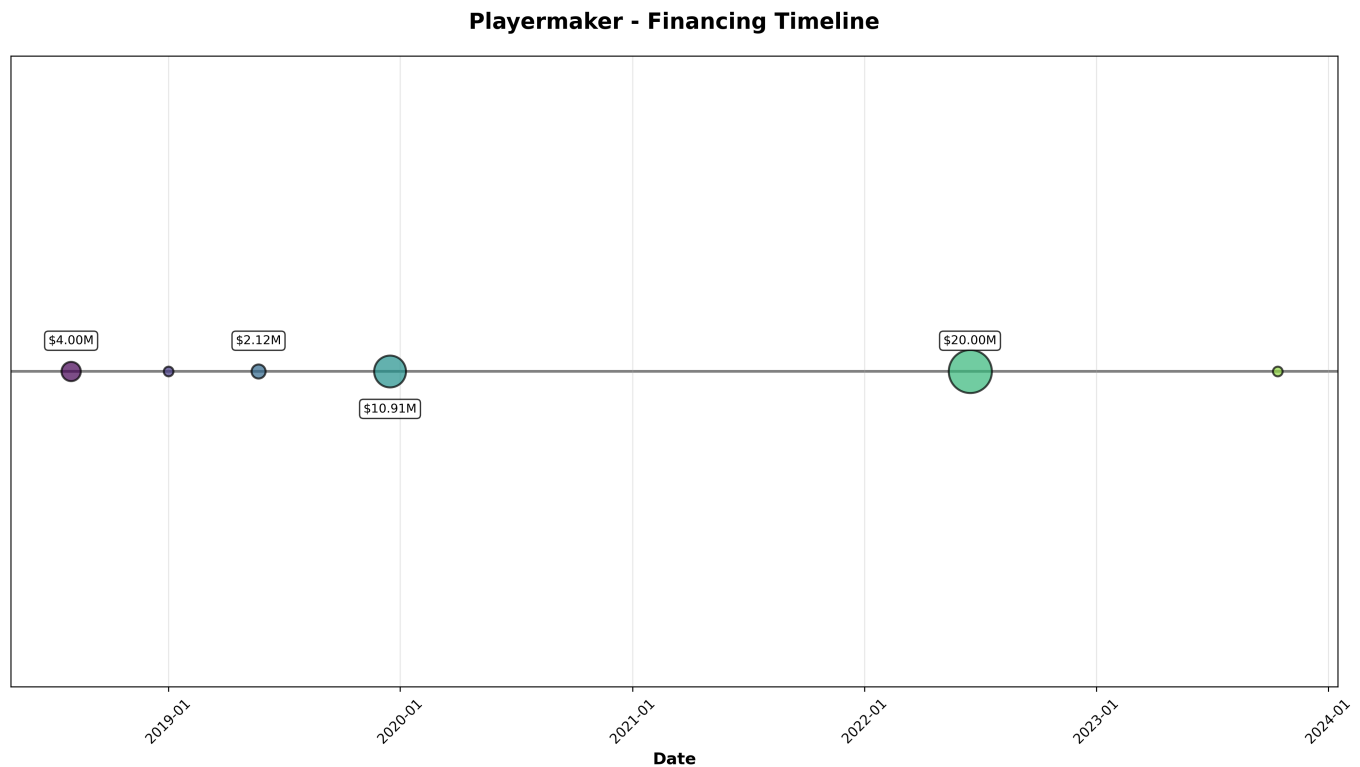
Plus 15 additional acquisitions

A7.7 Key Investors

Investors (by round)
3
28
6
1
2
10

Appendix 8: Playermaker

Company ID: 142343-92 Visualization:



A8.1 Company Overview

Attribute	Value
Company Name	Playermaker
Year Founded	2016
Current Age	8 years (as of 2024)
Industry	Consumer Durables
Headquarters	London, United Kingdom
Website	www.playermaker.com
Employees	76 (as of 03/05/2025)

Description: Operator of a coaching enhancement kit brand intended for football players. The company offers a wearable performance-tracking device that turns footwear into a connected device that captures technical, tactical, biomechanical and physical data from the source of motion, enabling athletes at any level to maximize their skills, monitor injury risk, as well as expedite injury recovery.

A8.2 Financing Summary

Metric	Value
First Financing Date	08/01/2018
Time to First Financing	2.0 years
First Deal Type	Early Stage VC
First Deal Size	\$4.00M
Total Capital Raised	\$40.00M
Number of Rounds	7
Current Status	Venture Capital-Backed
Business Status	Generating Revenue

A8.3 Financing History

Round	Date	Deal Type	Deal Class	Amount	Pre-Money	Post-Money
1	08/01/2018	Early Stage VC	Venture Capital	\$4.00M	\$12.11M	\$16.11M
2	01/01/2019	Accelerator/Incubator	Other	N/A	N/A	N/A
3	05/23/2019	Early Stage VC	Venture Capital	\$2.12M	\$19.34M	\$21.46M
4	12/16/2019	Early Stage VC	Venture Capital	\$10.91M	\$35.09M	\$46.00M
5	06/16/2022	Later Stage VC	Venture Capital	\$20.00M	\$59.30M	\$79.30M
6	10/13/2023	Later Stage VC	Venture Capital	N/A	N/A	N/A

A8.4 Valuation

Metric	Value
First Valuation	\$16.11M
Last Known Valuation	\$79.30M
Last Valuation Date	06/16/2022

A8.5 Exit Events

Attribute	Value
-----------	-------

Attribute	Value
Exit Event	No
Exit Details	
Ownership Status	Privately Held (backing)

A8.6 Investment & Acquisition Activity

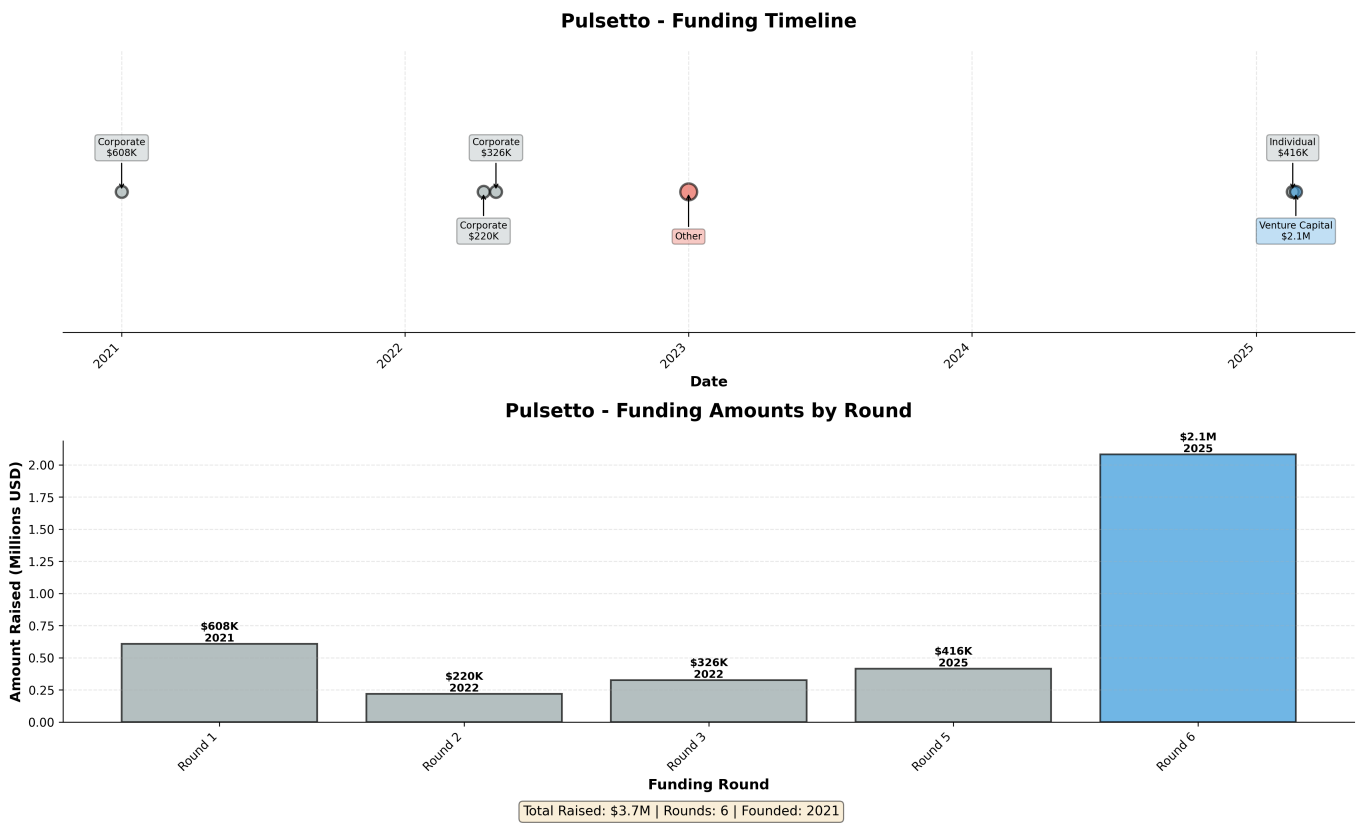
Attribute	Value
Active as Investor/Acquirer	No

A8.7 Key Investors

Investors (by round)
1
2
3
4
5
6

Appendix 9: Pulsetto

Company ID: 495718-39 Visualization:



A9.1 Company Overview

Attribute	Value
Company Name	Pulsetto
Year Founded	2021
Current Age	3 years (as of 2024)
Industry	Healthcare Devices and Supplies
Headquarters	Vilnius, Lithuania
Website	www.pulsetto.tech
Employees	28 (as of 02/21/2025)

Description: Developer of neuromodulation devices dedicated to improving lives through neuroscience.

A9.2 Financing Summary

Metric	Value
--------	-------

Metric	Value
First Financing Date	01/01/2021
Time to First Financing	1 months
First Deal Type	Corporate
First Deal Size	\$608K
Total Capital Raised	\$3.7M
Number of Rounds	6
Current Status	Venture Capital-Backed
Business Status	Generating Revenue

A9.3 Financing History

Round	Date	Deal Type	Deal Class	Amount	Pre-Money	Post-Money
1	01/01/2021	Corporate	Corporate	\$608K	N/A	N/A
2	04/12/2022	Corporate	Corporate	\$220K	N/A	N/A
3	04/28/2022	Corporate	Corporate	\$326K	N/A	N/A
4	01/01/2023	Accelerator/Incubator	Other	N/A	N/A	N/A
5	02/17/2025	Angel (individual)	Individual	\$416K	\$20.4M	\$20.8M
6	02/21/2025	Early Stage VC	Venture Capital	\$2.1M	N/A	N/A

A9.4 Valuation

Metric	Value
First Valuation	N/A
Last Known Valuation	\$20.8M
Last Valuation Date	02/17/2025

A9.5 Exit Events

Attribute	Value
Exit Event	No
Exit Details	

Attribute	Value
Ownership Status	Privately Held (backing)

A9.6 Investment & Acquisition Activity


Attribute	Value
Active as Investor/Acquirer	No

A9.7 Key Investors

Investors (by round)
1

Appendix 10: ThingX

Company ID: 697387-24 Visualization:



A10.1 Company Overview

Attribute	Value
Company Name	ThingX
Year Founded	2021
Current Age	3 years (as of 2024)
Industry	Healthcare Devices and Supplies
Headquarters	Hong Kong, Hong Kong
Website	www.thingx.ai
Employees	20 (as of 05/09/2024)

Description: Developer of Artificial Intelligence technology designed to enhance the smart healthcare industry.

A10.2 Financing Summary

Metric	Value
First Financing Date	10/21/2024
Time to First Financing	3.8 years
First Deal Type	Early Stage VC
First Deal Size	\$1.5M
Total Capital Raised	\$1.5M
Number of Rounds	1
Current Status	Venture Capital-Backed
Business Status	Generating Revenue

A10.3 Financing History

Round	Date	Deal Type	Deal Class	Amount	Pre-Money	Post-Money
1	10/21/2024	Early Stage VC	Corporate	\$1.5M	N/A	N/A

A10.4 Valuation

Metric	Value
First Valuation	N/A
Last Known Valuation	N/A
Last Valuation Date	N/A

A10.5 Exit Events

Attribute	Value
Exit Event	No
Exit Details	
Ownership Status	Privately Held (backing)

A10.6 Investment & Acquisition Activity

Attribute	Value
Active as Investor/Acquirer	No

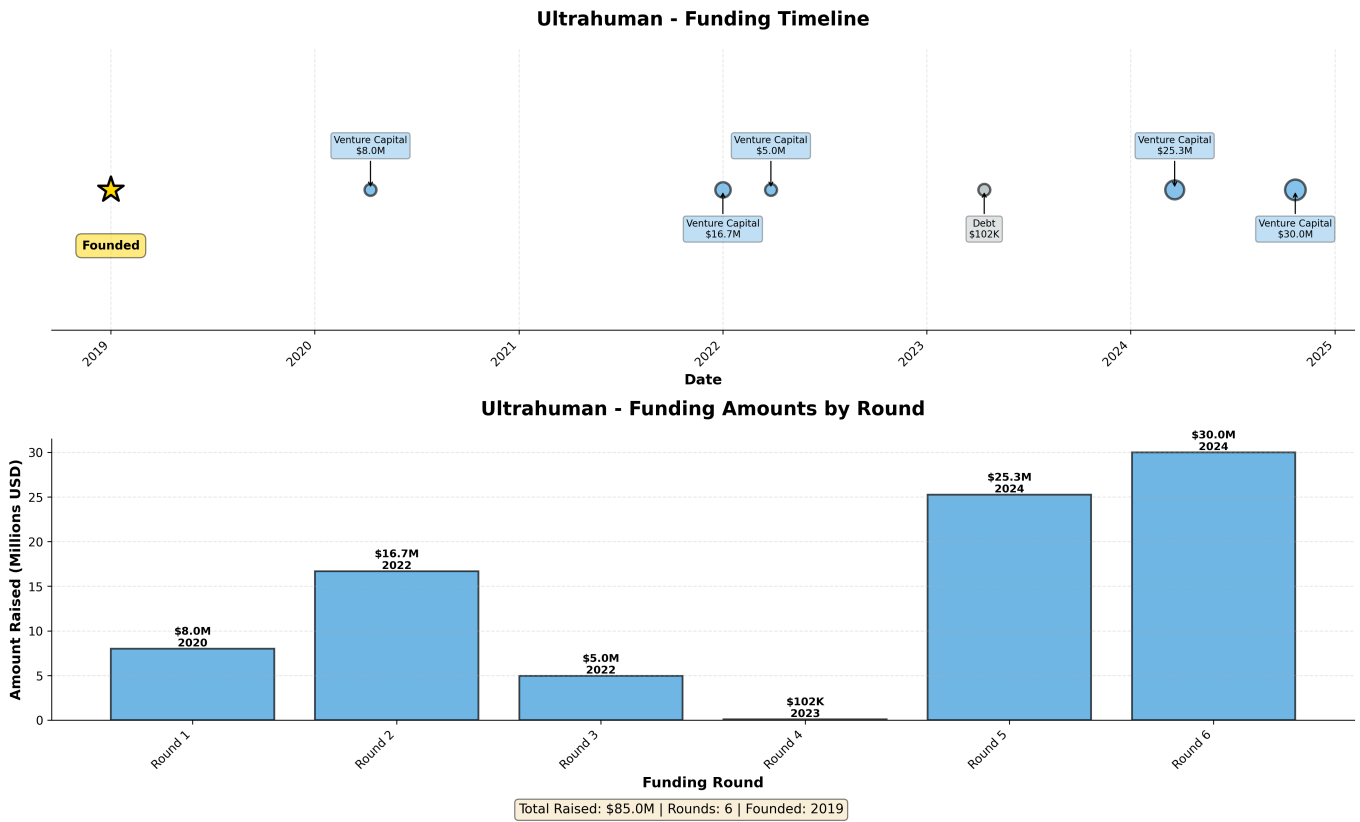
A10.7 Key Investors

Investors (by round)

1

Appendix 11: Ultrahuman

Company ID: 458417-44 Visualization:



A11.1 Company Overview

Attribute	Value
Company Name	Ultrahuman
Year Founded	2019
Current Age	5 years (as of 2024)
Industry	Healthcare Devices and Supplies
Headquarters	Bangalore, India
Website	www.ultrahuman.com
Employees	125 (as of 03/20/2024)

Description: Developer of metabolic health and fitness monitoring devices intended to help users transform themselves easily.

A11.2 Financing Summary

Metric	Value
First Financing Date	04/10/2020
Time to First Financing	1.3 years
First Deal Type	Early Stage VC
First Deal Size	\$8.0M
Total Capital Raised	\$85.0M
Number of Rounds	6
Current Status	Venture Capital-Backed
Business Status	Generating Revenue

A11.3 Financing History

Round	Date	Deal Type	Deal Class	Amount	Pre-Money	Post-Money
1	04/10/2020	Early Stage VC	Venture Capital	\$8.0M	\$14.9M	\$22.2M
2	01/01/2022	Early Stage VC	Venture Capital	\$16.7M	\$33.1M	\$49.8M
3	03/28/2022	Early Stage VC	Venture Capital	\$5.0M	\$74.2M	\$79.2M
4	04/14/2023	Debt - General	Debt	\$102K	N/A	N/A
5	03/20/2024	Later Stage VC	Venture Capital	\$25.3M	\$100.2M	\$125.5M
6	10/22/2024	Later Stage VC	Venture Capital	\$30.0M	N/A	N/A

A11.4 Valuation

Metric	Value
First Valuation	\$22.2M
Last Known Valuation	\$125.5M
Last Valuation Date	03/20/2024

A11.5 Exit Events

Attribute	Value
Exit Event	No
Exit Details	
Ownership Status	Privately Held (backing)

A11.6 Investment & Acquisition Activity

Attribute	Value
Active as Investor/Acquirer	Yes (Investor)
Summary	2 investments, 1 active, 1 acquisitions
Investor Type	Corporation
Total Investments	2
Active Portfolio	1 companies
Last Investment	Punch (08/06/2024)

Acquisitions Made (Top 10)

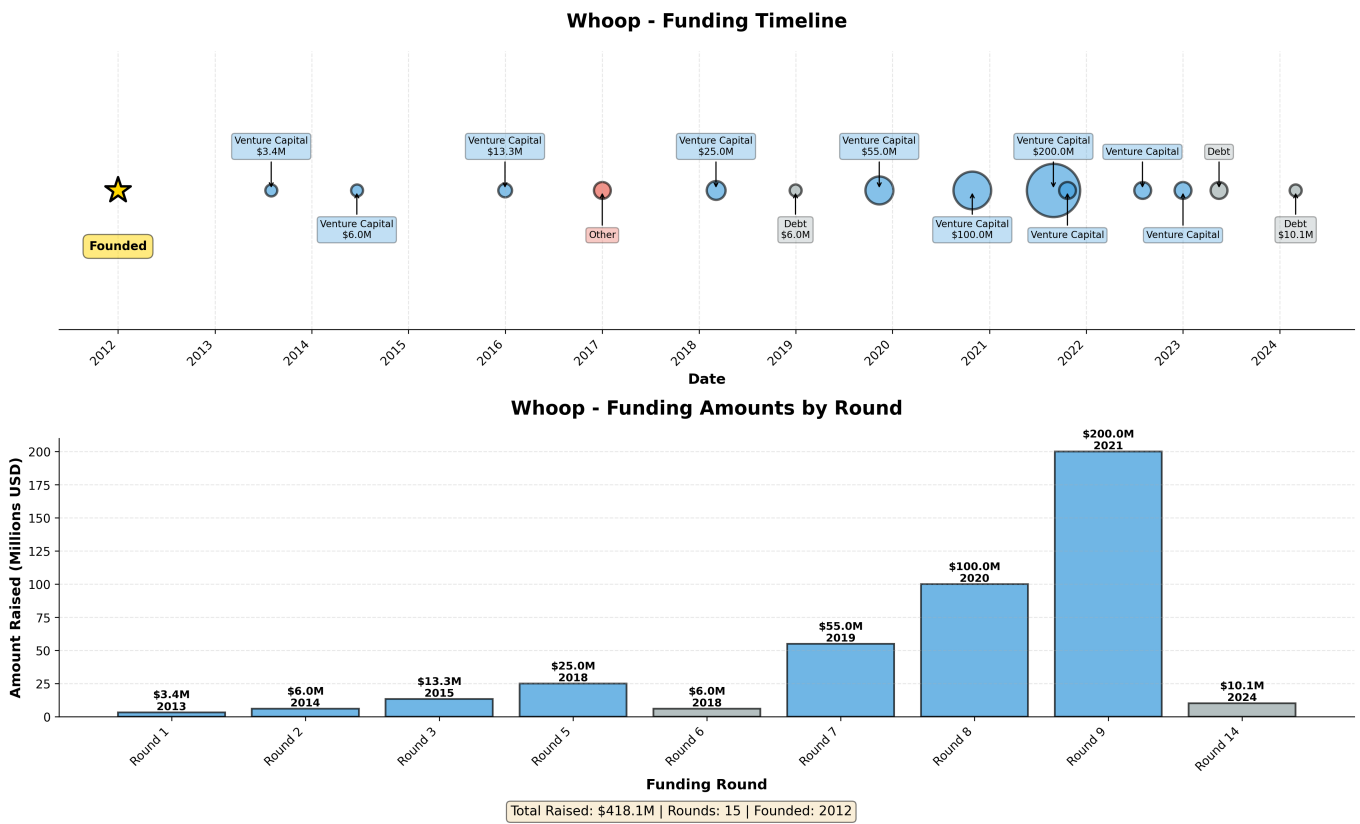
#	Target Company	Date	Amount
1	Lazy Co.	04/12/2022	N/A

A11.7 Key Investors

Investors (by round)
3
5
21
1
7

Appendix 12: Whoop

Company ID: 64325-80 Visualization:



A12.1 Company Overview

Attribute	Value
Company Name	Whoop
Year Founded	2012
Current Age	12 years (as of 2024)
Industry	Healthcare Devices and Supplies
Headquarters	Boston, MA
Website	www.whoop.com
Employees	939 (as of 12/17/2024)

Description: Developer of a wearable performance optimization device intended to provide personalized insights to improve overall fitness.

A12.2 Financing Summary

Metric	Value
First Financing Date	N/A
Time to First Financing	N/A
First Deal Type	Accelerator/Incubator
First Deal Size	N/A
Total Capital Raised	\$418.1M
Number of Rounds	15
Current Status	Venture Capital-Backed
Business Status	Generating Revenue

A12.3 Financing History

Round	Date	Deal Type	Deal Class	Amount	Pre-Money	Post-Money
1	N/A	Accelerator/Incubator	Other	N/A	N/A	N/A
2	08/01/2013	Seed Round	Venture Capital	\$3.4M	\$7.4M	\$10.8M
3	06/20/2014	Early Stage VC	Venture Capital	\$6.0M	\$17.5M	\$23.5M
4	12/31/2015	Early Stage VC	Venture Capital	\$13.3M	\$35.0M	\$48.3M
5	01/01/2017	Accelerator/Incubator	Other	N/A	N/A	N/A
6	03/06/2018	Later Stage VC	Venture Capital	\$25.0M	\$100.0M	\$125.0M
7	12/31/2018	Mezzanine	Debt	\$6.0M	N/A	N/A
8	11/12/2019	Later Stage VC	Venture Capital	\$55.0M	\$200.0M	\$237.4M
9	10/28/2020	Later Stage VC	Venture Capital	\$100.0M	\$1,100M	\$1,200M
10	08/30/2021	Later Stage VC	Venture Capital	\$200.0M	\$3,400M	\$3,600M
11	10/22/2021	Secondary Transaction - Private	Venture Capital	N/A	N/A	N/A
12	08/01/2022	Later Stage VC	Venture Capital	N/A	N/A	N/A

Round	Date	Deal Type	Deal Class	Amount	Pre-Money	Post-Money
13	01/01/2023	Later Stage VC	Venture Capital	N/A	N/A	N/A
14	05/17/2023	Debt - General	Debt	N/A	N/A	N/A
15	03/01/2024	Debt - General	Debt	\$10.1M	N/A	N/A

A12.4 Valuation

Metric	Value
First Valuation	N/A
Last Known Valuation	\$3,600M
Last Valuation Date	08/30/2021

A12.5 Exit Events

Attribute	Value
Exit Event	No
Exit Details	
Ownership Status	Privately Held (backing)

A12.6 Investment & Acquisition Activity

Attribute	Value
Active as Investor/Acquirer	Yes (Investor)
Summary	2 investments, active, 4 acquisitions
Investor Type	VC-Backed Company
Total Investments	2
Active Portfolio	companies
Last Investment	AnyQuestion (11/30/2023)

Acquisitions Made (Top 10)

#	Target Company	Date	Amount
1	PUSH (Electronic Equipment and Instruments)	09/02/2021	N/A
2	Touchfone	12/19/2016	N/A

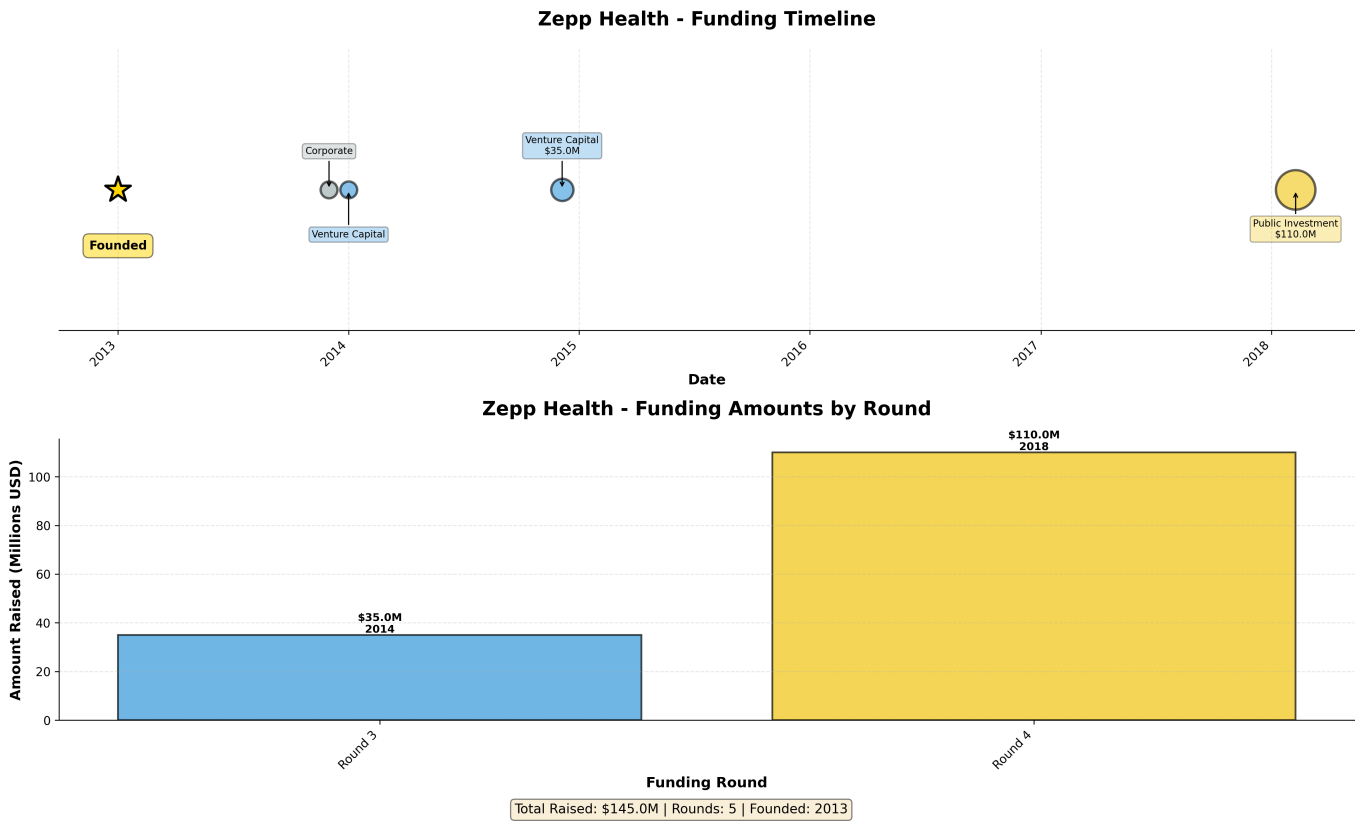
#	Target Company	Date	Amount
3	AnyQuestion	11/30/2023	N/A
4	XOsphere	09/23/2008	N/A

A12.7 Key Investors

Investors (by round)
3
12
5
8
1
9
19
16
10

Appendix 13: Zepp Health

Company ID: 100191-79 Visualization:



A13.1 Company Overview

Attribute	Value
Company Name	Zepp Health
Year Founded	2013
Current Age	11 years (as of 2024)
Industry	Healthcare Devices and Supplies
Headquarters	Hefei, China
Website	www.zepp.com
Employees	493 (as of 12/31/2023)

Description: Manufacturer of fitness tracking wearables designed to connect biomechanical signals and daily activities with smart data services.

A13.2 Financing Summary

Metric	Value
First Financing Date	12/01/2013
Time to First Financing	1.0 years
First Deal Type	Joint Venture
First Deal Size	N/A
Total Capital Raised	\$145.0M
Number of Rounds	5
Current Status	Formerly VC-backed
Business Status	Generating Revenue/Not Profitable

A13.3 Financing History

Round	Date	Deal Type	Deal Class	Amount	Pre-Money	Post-Money
1	N/A	Secondary Transaction - Open Market	Private Equity	N/A	N/A	N/A
2	12/01/2013	Joint Venture	Corporate	N/A	N/A	N/A
3	01/01/2014	Early Stage VC	Venture Capital	N/A	N/A	N/A
4	12/05/2014	Early Stage VC	Venture Capital	\$35.0M	\$265.0M	\$300.0M
5	02/08/2018	IPO	Public Investment	\$110.0M	\$543.8M	\$653.8M

A13.4 Valuation

Metric	Value
First Valuation	N/A
Last Known Valuation	\$653.8M
Last Valuation Date	02/08/2018

A13.5 Exit Events

Attribute	Value
Exit Event	Yes (IPO)

Attribute	Value
Exit Details	NYS: ZEPP
Ownership Status	Publicly Held

A13.6 Investment & Acquisition Activity

Attribute	Value
Active as Investor/Acquirer	Yes (Investor)
Summary	17 investments, 9 active
Investor Type	Corporation
Total Investments	17
Active Portfolio	9 companies
Last Investment	Promaxo (07/10/2024)

A13.7 Key Investors

Investors (by round)
5
2

Appendix: Data Dictionary

Company Information Fields

- **Company ID:** Unique PitchBook identifier
- **Year Founded:** Year the company was established
- **Current Age:** Years since founding (as of 2024)
- **Industry:** Primary industry classification
- **Headquarters:** Main office location
- **Employees:** Employee count with date

Financing Fields

- **First Financing Date:** Date of initial funding round
- **Time to First Financing:** Duration from founding to first funding
- **Total Capital Raised:** Sum of all disclosed funding amounts
- **Number of Rounds:** Count of financing events
- **Deal Type:** Category of financing (VC, Angel, IPO, etc.)
- **Deal Class:** Sub-category (Venture Capital, Corporate, etc.)

Valuation Fields

- **Pre-Money Valuation:** Company value before funding round
- **Post-Money Valuation:** Company value after funding round
- **First Valuation:** Valuation at first financing
- **Last Known Valuation:** Most recent company valuation

Exit Event Types

- **IPO:** Initial Public Offering
- **Acquisition:** Purchase by another company
- **Merger:** Combination with another entity
- **Out of Business:** Company ceased operations

Investment Activity

- **Active as Investor:** Whether company makes investments in others
- **Total Investments:** Count of investments made
- **Active Portfolio:** Current number of portfolio companies
- **Acquisitions Made:** Companies acquired by subject company

Methodology

Data Collection

1. **Company Selection:** 14 companies identified from provided company list
2. **Data Extraction:** Automated extraction from PitchBook CSV databases

3. **Data Processing:** Python scripts for analysis and report generation
4. **Validation:** Cross-reference of deal dates, amounts, and valuations

Analysis Approach

1. **Financing Analysis:** Complete timeline of funding rounds
2. **Valuation Tracking:** Pre and post-money valuations across rounds
3. **Exit Event Identification:** Detection of IPO, acquisition, or closure events
4. **Investment Activity:** Identification of companies acting as investors/acquirers

Data Quality Notes

- **Missing Data:** Indicated as "N/A" throughout reports
- **Estimated Values:** Some valuations and deal sizes are estimates
- **Date Formats:** Standardized to MM/DD/YYYY format
- **Currency:** All amounts converted to USD millions

Contact & Usage

Report Generated By: Company Profiles Analysis System **Date:** {datetime.now().strftime('%B %d, %Y')}
Version: 1.0

For questions or clarifications:

- Refer to individual appendices for detailed company information
- See APPENDIX_INDEX.md for quick reference table
- Visualization charts available in /visualizations/ directory

End of Report