

Cucumber Report

Jun 6, 2024, 9:07:59 PM

Start : Jun 06, 9:07:58.819 PM

End : Jun 06, 9:07:58.930 PM

Duration : 0.111 s

Features

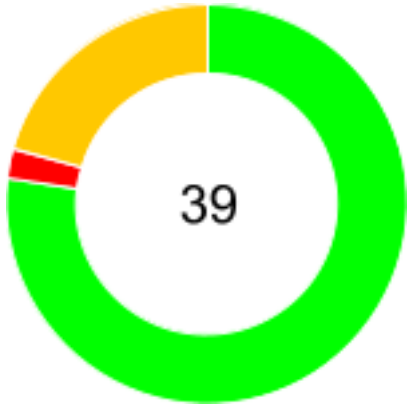
Scenarios

Steps

PASSED - 0
FAILED - 1
SKIPPED - 0

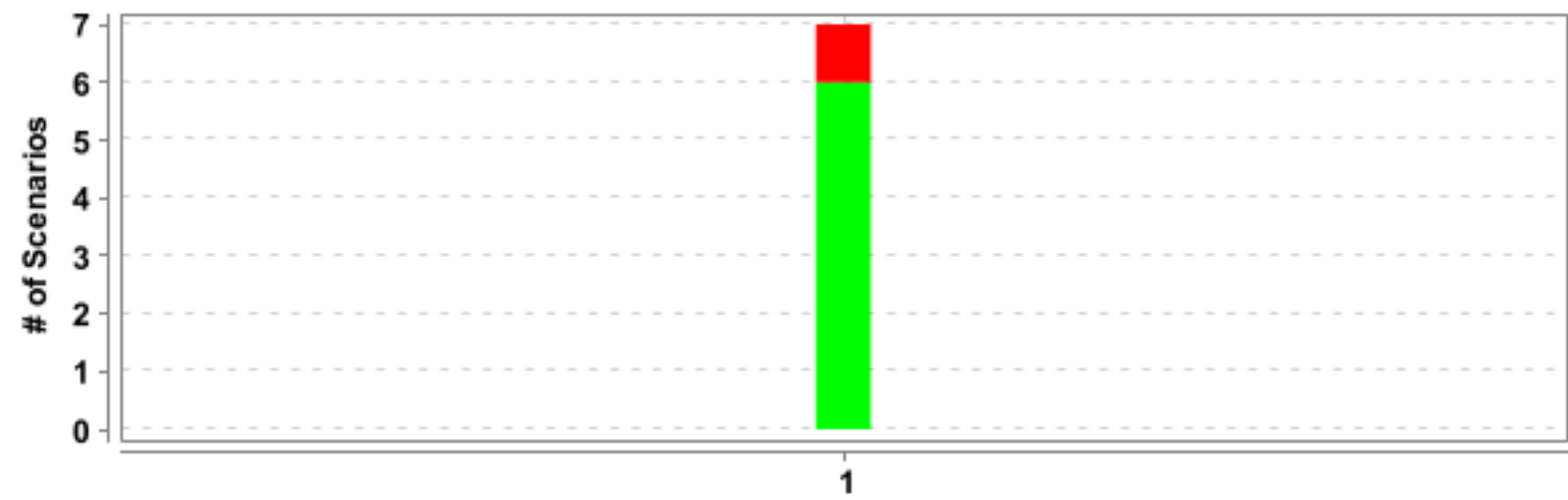
PASSED - 6
FAILED - 1
SKIPPED - 0

PASSED - 30
FAILED - 1
SKIPPED - 8

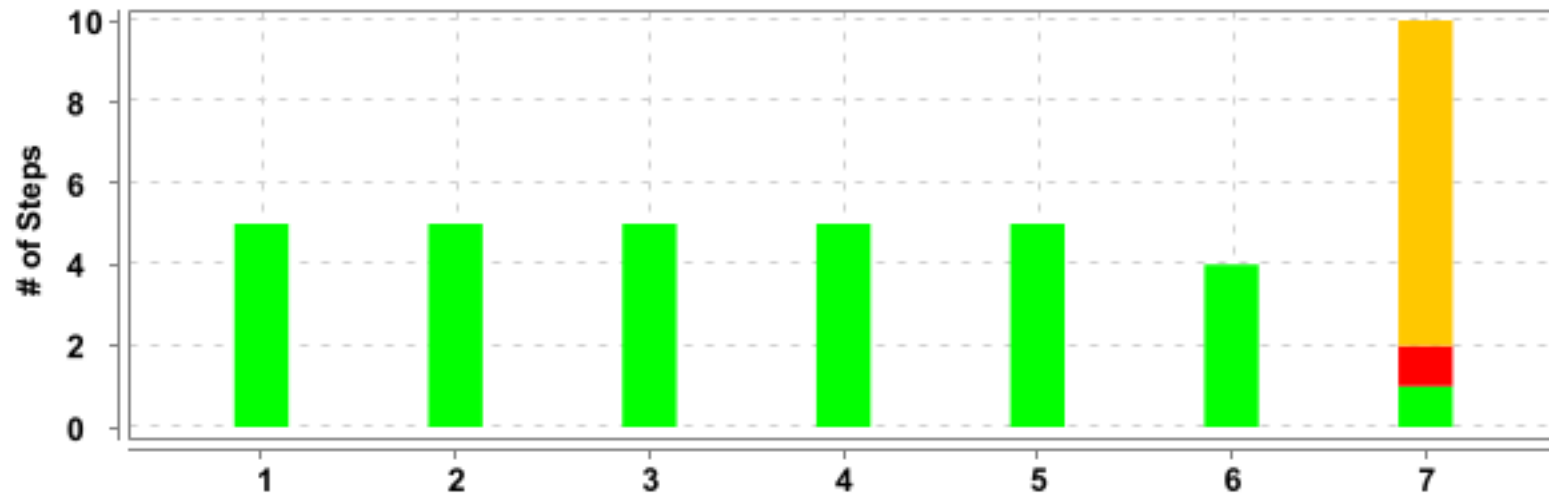


Feature		Scenario				Step			
Name	Duration	T	P	F	S	T	P	F	S
<u>XYZ Bank</u>	0.111 s	7	6	1	0	39	30	1	8

Tag	Scenario				Feature			
Name	T	P	F	S	T	P	F	S
@XYZBank	7	6	1	0	1	0	1	0
@AddCustomer	5	5	0	0	1	0	1	0
@OpenAccount	1	1	0	0	1	0	1	0


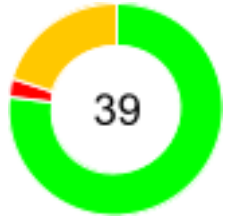


#	Feature Name	T	P	F	S	Duration
1	<u>XYZ Bank</u>	7	6	1	0	0.111 s

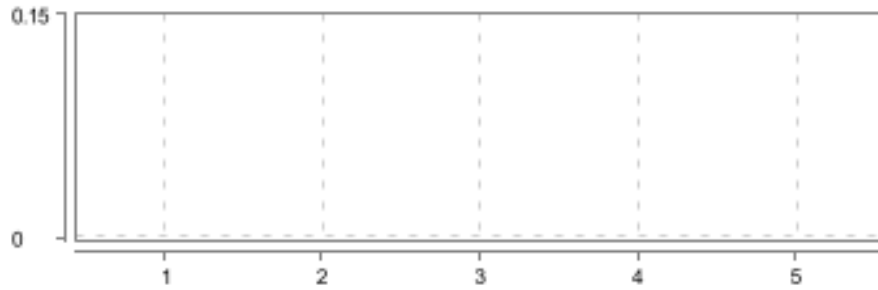



#	Feature Name	Scenario Name	T	P	F	S	Duration
1	<u>XYZ Bank</u>	<u>Add Customer</u>	5	5	0	0	0.032 s
2	<u>XYZ Bank</u>	<u>Add Customer</u>	5	5	0	0	0.000 s
3	<u>XYZ Bank</u>	<u>Add Customer</u>	5	5	0	0	0.000 s
4	<u>XYZ Bank</u>	<u>Add Customer</u>	5	5	0	0	0.000 s
5	<u>XYZ Bank</u>	<u>Add Customer</u>	5	5	0	0	0.016 s
6	<u>XYZ Bank</u>	<u>Open Account</u>	4	4	0	0	0.000 s
7	<u>XYZ Bank</u>	<u>Deposit and Withdraw</u>	10	1	1	8	0.015 s

XYZ Bank

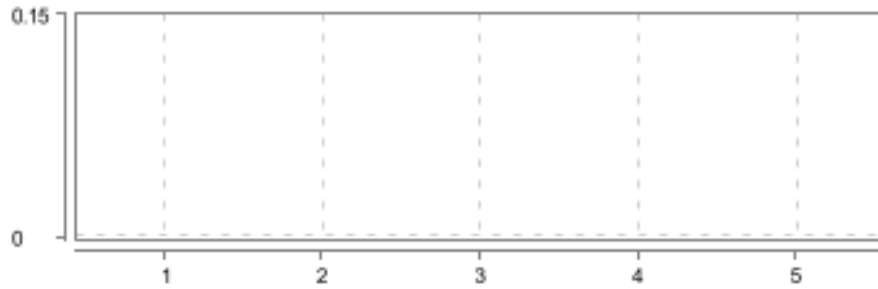

FAILED	DURATION - 0.111 s	Scenarios		Steps	
/ 9:07:58.819 PM // 9:07:58.930 PM /		Total - 7		Total - 39	
		Pass - 6		Pass - 30	
		Fail - 1		Fail - 1	
		Skip - 0		Skip - 8	

Add Customer

<div>PASSED</div>	<div>DURATION - 0.032 s</div>		Steps	
/ 9:07:58.819 PM // 9:07:58.851 PM /			Total - 5	
XYZ Bank			Pass - 5	
@XYZBank @AddCustomer			Fail - 0	
			Skip - 0	

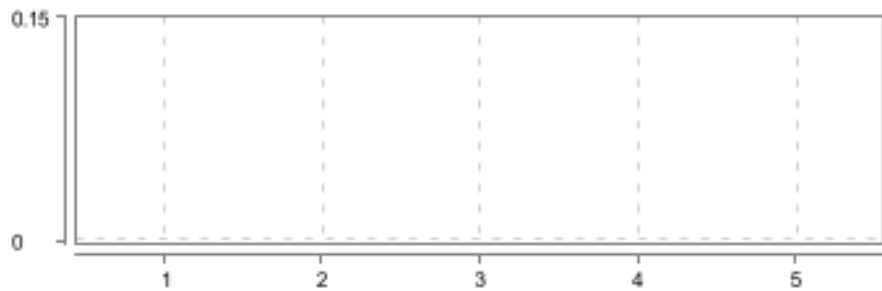

#	Step / Hook Details	Status	Duration
1	Given user goes to url "https://www.globalsqa.com/angularJs-protractor/BankingProject/#/login"	PASSED	0.000 s
2	When click on Bank Manager Login	PASSED	0.000 s
3	And click on Add Customer	PASSED	0.000 s
4	And enter firstname "John", lastname "Doe", postcode "12345"	PASSED	0.000 s
5	And click on Add Customer Submit button	PASSED	0.000 s

Add Customer

<div>PASSED</div>	<div>DURATION - 0.000 s</div>		Steps	
<div>/ 9:07:58.851 PM // 9:07:58.851 PM /</div>			Total - 5	
<div>XYZ Bank</div>			Pass - 5	
<div>@XYZBank @AddCustomer</div>			Fail - 0	
			Skip - 0	

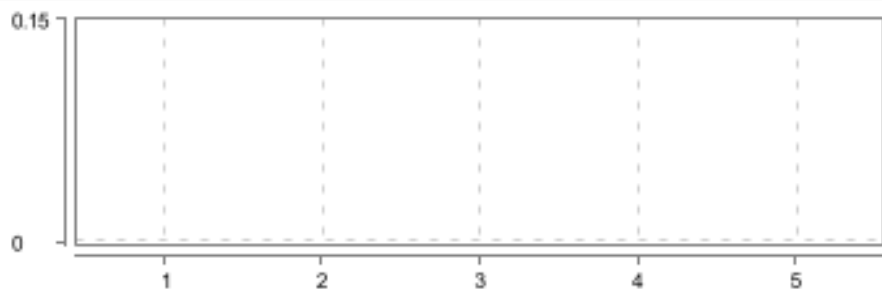

#	Step / Hook Details	Status	Duration
1	Given user goes to url "https://www.globalsqa.com/angularJs-protractor/BankingProject/#!/login"	PASSED	0.000 s
2	When click on Bank Manager Login	PASSED	0.000 s
3	And click on Add Customer	PASSED	0.000 s
4	And enter firstname "Can", lastname "Kaya", postcode "45678"	PASSED	0.000 s
5	And click on Add Customer Submit button	PASSED	0.000 s

Add Customer

PASSED	DURATION - 0.000 s		Steps Total - 5 Pass - 5 Fail - 0 Skip - 0	
/ 9:07:58.867 PM // 9:07:58.867 PM /				
XYZ Bank				
@XYZBank @AddCustomer				

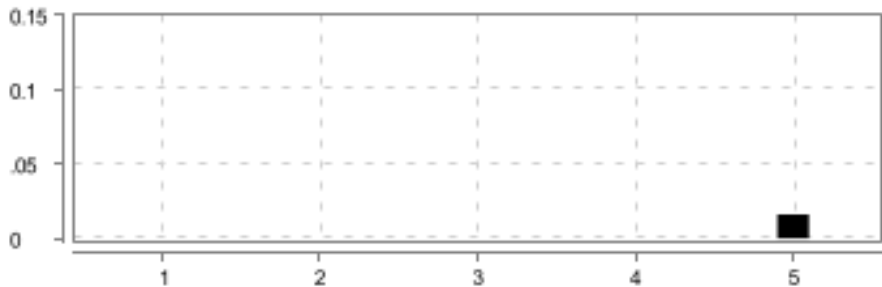

#	Step / Hook Details	Status	Duration
1	Given user goes to url "https://www.globalsqa.com/angularJs-protractor/BankingProject/#!/login"	PASSED	0.000 s
2	When click on Bank Manager Login	PASSED	0.000 s
3	And click on Add Customer	PASSED	0.000 s
4	And enter firstname "Ali", lastname "Can", postcode "34568"	PASSED	0.000 s
5	And click on Add Customer Submit button	PASSED	0.000 s

Add Customer

PASSED	DURATION - 0.000 s		Steps Total - 5 Pass - 5 Fail - 0 Skip - 0	
/ 9:07:58.882 PM // 9:07:58.882 PM /				
XYZ Bank				
@XYZBank @AddCustomer				

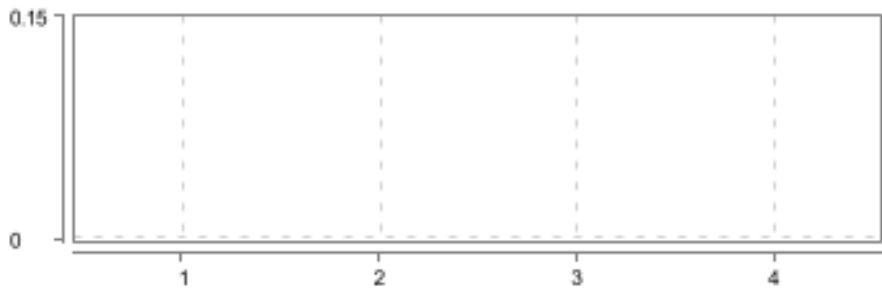

#	Step / Hook Details	Status	Duration
1	Given user goes to url "https://www.globalsqa.com/angularJs-protractor/BankingProject/#!/login"	PASSED	0.000 s
2	When click on Bank Manager Login	PASSED	0.000 s
3	And click on Add Customer	PASSED	0.000 s
4	And enter firstname "Veli", lastname "Kucuk", postcode "98752"	PASSED	0.000 s
5	And click on Add Customer Submit button	PASSED	0.000 s

Add Customer

PASSED	DURATION - 0.016 s		Steps Total - 5 Pass - 5 Fail - 0 Skip - 0	
/ 9:07:58.882 PM // 9:07:58.898 PM /				
XYZ Bank				
@XYZBank @AddCustomer				

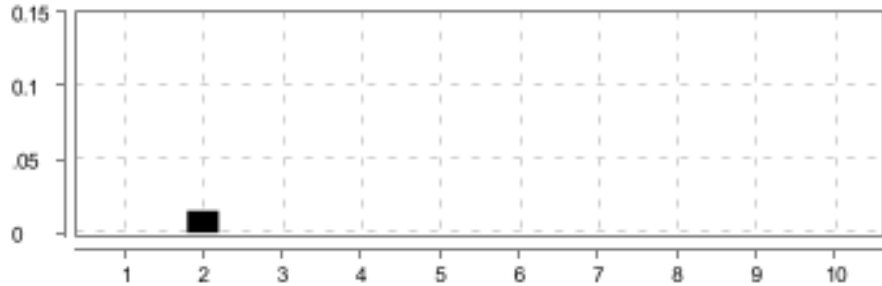
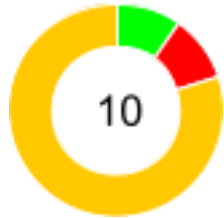
#	Step / Hook Details	Status	Duration
1	Given user goes to url "https://www.globalsqa.com/angularJs-protractor/BankingProject/#!/login"	PASSED	0.000 s
2	When click on Bank Manager Login	PASSED	0.000 s
3	And click on Add Customer	PASSED	0.000 s
4	And enter firstname "Fatma", lastname "Kara", postcode "56214"	PASSED	0.000 s
5	And click on Add Customer Submit button	PASSED	0.016 s

Open Account

PASSED	DURATION - 0.000 s		Steps Total - 4 Pass - 4 Fail - 0 Skip - 0	
/ 9:07:58.898 PM // 9:07:58.898 PM /				
XYZ Bank				
@XYZBank @OpenAccount				

#	Step / Hook Details	Status	Duration
1	Given user goes to url "https://www.globalsqa.com/angularJs-protractor/BankingProject/#!/login"	PASSED	0.000 s
2	When click on Bank Manager Login	PASSED	0.000 s
3	And click on Open Account	PASSED	0.000 s
4	And select the customer and currency and submit	PASSED	0.000 s

Deposit and Withdraw

<div>FAILED</div> <div>DURATION - 0.015 s</div>		<div></div>	<div>Steps</div> <div>Total - 10</div> <div>Pass - 1</div> <div>Fail - 1</div> <div>Skip - 8</div>	<div></div>
<div>/ 9:07:58.915 PM // 9:07:58.930 PM /</div>				
<div>XYZ Bank</div>				
<div>@XYZBank</div>				

#	Step / Hook Details	Status	Duration
1	Given user goes to url "https://www.globalsqa.com/angularJs-protractor/BankingProject/#!/login"	PASSED	0.000 s
2	When click on Customer login	FAILED	0.015 s
	Step undefined		
3	And select the name	SKIPPED	0.000 s
4	And click on login	SKIPPED	0.000 s
5	And click on deposit	SKIPPED	0.000 s
6	And enter amount	SKIPPED	0.000 s
7	And click on deposit submit	SKIPPED	0.000 s
8	When click on withdraw	SKIPPED	0.000 s
9	And enter amount	SKIPPED	0.000 s
10	Then click on withdraw submit	SKIPPED	0.000 s