

Extracting and Visualizing Stock Data

Description

Extracting essential data from a dataset and displaying it is a necessary part of data science; therefore individuals can make correct decisions based on the data. In this assignment, you will extract some stock data, you will then display this data in a graph.

Table of Contents

- Define a Function that Makes a Graph
- Question 1: Use yfinance to Extract Stock Data
- Question 2: Use Webscraping to Extract Tesla Revenue Data
- Question 3: Use yfinance to Extract Stock Data
- Question 4: Use Webscraping to Extract GME Revenue Data
- Question 5: Plot Tesla Stock Graph
- Question 6: Plot GameStop Stock Graph

Estimated Time Needed: **30 min**

Note:- If you are working Locally using anaconda, please uncomment the following code and execute it. Use the version as per your python version.

```
In [1]: !pip install yfinance
!pip install bs4
!pip install nbformat
!pip install --upgrade plotly
```

```

Requirement already satisfied: yfinance in /opt/conda/lib/python3.12/site-packages (0.2.55)
Requirement already satisfied: pandas>=1.3.0 in /opt/conda/lib/python3.12/site-packages (from yfinance) (2.2.3)
Requirement already satisfied: numpy>=1.16.5 in /opt/conda/lib/python3.12/site-packages (from yfinance) (2.2.4)
Requirement already satisfied: requests>=2.31 in /opt/conda/lib/python3.12/site-packages (from yfinance) (2.32.3)
Requirement already satisfied: multitasking>=0.0.7 in /opt/conda/lib/python3.12/site-packages (from yfinance) (0.0.11)
Requirement already satisfied: platformdirs>=2.0.0 in /opt/conda/lib/python3.12/site-packages (from yfinance) (4.3.6)
Requirement already satisfied: pytz>=2022.5 in /opt/conda/lib/python3.12/site-packages (from yfinance) (2024.2)
Requirement already satisfied: frozendict>=2.3.4 in /opt/conda/lib/python3.12/site-packages (from yfinance) (2.4.6)
Requirement already satisfied: peewee>=3.16.2 in /opt/conda/lib/python3.12/site-packages (from yfinance) (3.17.9)
Requirement already satisfied: beautifulsoup4>=4.11.1 in /opt/conda/lib/python3.12/site-packages (from yfinance) (4.12.3)
Requirement already satisfied: soupsieve>1.2 in /opt/conda/lib/python3.12/site-packages (from beautifulsoup4>=4.11.1->yfinance) (2.5)
Requirement already satisfied: python-dateutil>=2.8.2 in /opt/conda/lib/python3.12/site-packages (from pandas>=1.3.0->yfinance) (2.9.0.post0)
Requirement already satisfied: tzdata>=2022.7 in /opt/conda/lib/python3.12/site-packages (from pandas>=1.3.0->yfinance) (2025.2)
Requirement already satisfied: charset_normalizer<4,>=2 in /opt/conda/lib/python3.12/site-packages (from requests>=2.31->yfinance) (3.4.1)
Requirement already satisfied: idna<4,>=2.5 in /opt/conda/lib/python3.12/site-packages (from requests>=2.31->yfinance) (3.10)
Requirement already satisfied: urllib3<3,>=1.21.1 in /opt/conda/lib/python3.12/site-packages (from requests>=2.31->yfinance) (2.3.0)
Requirement already satisfied: certifi>=2017.4.17 in /opt/conda/lib/python3.12/site-packages (from requests>=2.31->yfinance) (2024.12.14)
Requirement already satisfied: six>=1.5 in /opt/conda/lib/python3.12/site-packages (from python-dateutil>=2.8.2->pandas>=1.3.0->yfinance) (1.17.0)
Requirement already satisfied: bs4 in /opt/conda/lib/python3.12/site-packages (0.0.2)
Requirement already satisfied: beautifulsoup4 in /opt/conda/lib/python3.12/site-packages (from bs4) (4.12.3)
Requirement already satisfied: soupsieve>1.2 in /opt/conda/lib/python3.12/site-packages (from beautifulsoup4->bs4) (2.5)
Requirement already satisfied: nbformat in /opt/conda/lib/python3.12/site-packages (5.10.4)
Requirement already satisfied: fastjsonschema>=2.15 in /opt/conda/lib/python3.12/site-packages (from nbformat) (2.21.1)
Requirement already satisfied: jsonschema>=2.6 in /opt/conda/lib/python3.12/site-packages (from nbformat) (4.23.0)
Requirement already satisfied: jupyter-core!=5.0.*,>=4.12 in /opt/conda/lib/python3.12/site-packages (from nbformat) (5.7.2)
Requirement already satisfied: traitlets>=5.1 in /opt/conda/lib/python3.12/site-packages (from nbformat) (5.14.3)
Requirement already satisfied: attrs>=22.2.0 in /opt/conda/lib/python3.12/site-packages (from jsonschema>=2.6->nbformat) (25.1.0)
Requirement already satisfied: jsonschema-specifications>=2023.03.6 in /opt/conda/lib/python3.12/site-packages (from jsonschema>=2.6->nbformat) (2024.10.1)
Requirement already satisfied: referencing>=0.28.4 in /opt/conda/lib/python3.12/site-packages (from jsonschema>=2.6->nbformat) (0.36.2)
Requirement already satisfied: rpds-py>=0.7.1 in /opt/conda/lib/python3.12/site-packages (from jsonschema>=2.6->nbformat) (0.22.3)
Requirement already satisfied: platformdirs>=2.5 in /opt/conda/lib/python3.12/site-packages (from jupyter-core!=5.0.*,>=4.12->nbformat) (4.3.6)
Requirement already satisfied: typing-extensions>=4.4.0 in /opt/conda/lib/python3.12/site-packages (from referencing>=0.28.4->jsonschema>=2.6->nbformat) (4.12.2)
Requirement already satisfied: plotly in /opt/conda/lib/python3.12/site-packages (6.0.1)
Requirement already satisfied: narwhals>=1.15.1 in /opt/conda/lib/python3.12/site-packages (from plotly) (1.34.1)
Requirement already satisfied: packaging in /opt/conda/lib/python3.12/site-packages (from plotly) (24.2)

```

```

In [2]: import yfinance as yf
import pandas as pd
import requests
from bs4 import BeautifulSoup
import plotly.graph_objects as go
from plotly.subplots import make_subplots

```

```

In [3]: import plotly.io as pio
pio.renderers.default = "iframe"

```

In Python, you can ignore warnings using the warnings module. You can use the filterwarnings function to filter or ignore specific warning messages or categories.

```

In [4]: import warnings
# Ignore all warnings

```

```
warnings.filterwarnings("ignore", category=FutureWarning)
```

Define Graphing Function

In this section, we define the function `make_graph`. **You don't have to know how the function works, you should only care about the inputs. It takes a dataframe with stock data (dataframe must contain Date and Close columns), a dataframe with revenue data (dataframe must contain Date and Revenue columns), and the name of the stock.**

```
In [5]: def make_graph(stock_data, revenue_data, stock):
        fig = make_subplots(rows=2, cols=1, shared_xaxes=True, subplot_titles=("Historical Share Price", "Historical Revenue"), vertical_spacing = .3)
        stock_data_specific = stock_data[stock_data.Date <= '2021-06-14']
        revenue_data_specific = revenue_data[revenue_data.Date <= '2021-04-30']
        fig.add_trace(go.Scatter(x=pd.to_datetime(stock_data_specific.Date, infer_datetime_format=True), y=stock_data_specific.Close.astype("float"), name="Share Price"))
        fig.add_trace(go.Scatter(x=pd.to_datetime(revenue_data_specific.Date, infer_datetime_format=True), y=revenue_data_specific.Revenue.astype("float"), name="Revenue"))
        fig.update_xaxes(title_text="Date", row=1, col=1)
        fig.update_xaxes(title_text="Date", row=2, col=1)
        fig.update_yaxes(title_text="Price ($US)", row=1, col=1)
        fig.update_yaxes(title_text="Revenue ($US Millions)", row=2, col=1)
        fig.update_layout(showlegend=False,
                           height=900,
                           title=stock,
                           xaxis_rangeslider_visible=True)
        fig.show()
        from IPython.display import display, HTML
        fig_html = fig.to_html()
        display(HTML(fig_html))
```

Use the `make_graph` function that we've already defined. You'll need to invoke it in questions 5 and 6 to display the graphs and create the dashboard.

Note: You don't need to redefine the function for plotting graphs anywhere else in this notebook; just use the existing function.

Question 1: Use yfinance to Extract Stock Data

Using the `Ticker` function enter the ticker symbol of the stock we want to extract data on to create a ticker object. The stock is Tesla and its ticker symbol is `TSLA`.

```
In [6]: tesla = yf.Ticker("TSLA")
```

Using the ticker object and the function `history` extract stock information and save it in a dataframe named `tesla_data`. Set the `period` parameter to `"max"` so we get information for the maximum amount of time.

```
In [7]: tesla_data = tesla.history(period="max")
```

Reset the index using the `reset_index(inplace=True)` function on the `tesla_data` DataFrame and display the first five rows of the `tesla_data` dataframe using the `head` function. Take a screenshot of the results and code from the beginning of Question 1 to the results below.

```
In [8]: tesla_data.reset_index(inplace=True)
```

```
In [9]: tesla_data.head()
```

```
Out[9]:
```

	Date	Open	High	Low	Close	Volume	Dividends	Stock Splits
0	2010-06-29 00:00:00-04:00	1.266667	1.666667	1.169333	1.592667	281494500	0.0	0.0
1	2010-06-30 00:00:00-04:00	1.719333	2.028000	1.553333	1.588667	257806500	0.0	0.0
2	2010-07-01 00:00:00-04:00	1.666667	1.728000	1.351333	1.464000	123282000	0.0	0.0
3	2010-07-02 00:00:00-04:00	1.533333	1.540000	1.247333	1.280000	77097000	0.0	0.0
4	2010-07-06 00:00:00-04:00	1.333333	1.333333	1.055333	1.074000	103003500	0.0	0.0

Question 2: Use Webscraping to Extract Tesla Revenue Data

Use the `requests` library to download the webpage <https://cf-courses-data.s3.us.cloud-object-storage.appdomain.cloud/IBMDeveloperSkillsNetwork-PY0220EN-SkillsNetwork/labs/project/revenue.htm> Save the text of the response as a variable named `html_data` .

```
In [10]: url = "https://cf-courses-data.s3.us.cloud-object-storage.appdomain.cloud/IBMDeveloperSkillsNetwork-PY0220EN-SkillsNetwork/labs/project/revenue.htm"
html_data = requests.get(url).text
print(html_data)
```

```

<!DOCTYPE html>
<!--[if lt IE 7]>      <html class="no-js lt-ie9 lt-ie8 lt-ie7"> <![endif]-->
<!--[if IE 7]>         <html class="no-js lt-ie9 lt-ie8"> <![endif]-->
<!--[if IE 8]>         <html class="no-js lt-ie9"> <![endif]-->
<!--[if gt IE 8]><!--> <html class="no-js"> <!--<![endif]-->
  <head>
    <meta charset="utf-8">
    <meta http-equiv="X-UA-Compatible" content="IE=edge,chrome=1">
    <link rel="canonical" href="https://www.macrotrends.net/stocks/charts/TSLA/tesla/revenue" />
    <title>Tesla Revenue 2010-2022 | TSLA | MacroTrends</title>
    <meta name="description" content="Tesla annual/quarterly revenue history and growth rate from 2010 to 2022. Revenue can be defined as the amount of money a company receives from its customers in exchange for the sales of goods or services. Revenue is the top line item on an income statement from which all costs and expenses are subtracted to arrive at net income.

    <ul style='margin-top:10px;'>
      <li>Tesla revenue for the quarter ending September 30, 2022 was <strong>$21.454B</strong>, a <strong>5.95% increase</strong> year-over-year.</li>
      <li>Tesla revenue for the twelve months ending September 30, 2022 was <strong>$74.863B</strong>, a <strong>59.8% increase</strong> year-over-year.</li>
      <li>Tesla annual revenue for 2021 was <strong>$53.823B</strong>, a <strong>70.67% increase</strong> from 2020.</li>
      <li>Tesla annual revenue for 2020 was <strong>$31.536B</strong>, a <strong>28.31% increase</strong> from 2019.</li>
      <li>Tesla annual revenue for 2019 was <strong>$24.578B</strong>, a <strong>14.52% increase</strong> from 2018.</li>
    </ul>" />
    <meta name="robots" content="" />

    <link rel="shortcut icon" href="/assets/images/icons/FAVICON/macro-trends_favicon.ico" type="image/x-icon">

    <meta name="msvalidate.01" content="1228954C688F5907894001CD8E5E624B" />
    <meta name="google-site-verification" content="6MnD_3iDtAP1ZyoGK1YMyVIVck4r5Ws80I9xD3ue4_A" />

    <!-- Load in Roboto Font -->
    <link rel='stylesheet' href='https://fonts.googleapis.com/css?family=Roboto:400,600,700'>

    <!-- Bootstrap -->
    <link rel="stylesheet" href="//maxcdn.bootstrapcdn.com/bootstrap/3.3.7/css/bootstrap.min.css"> <!--for Bootstrap CDN version-->
    <link rel="stylesheet" href="//maxcdn.bootstrapcdn.com/bootstrap/3.3.7/css/bootstrap-theme.min.css">

    <!-- Font Awesome -->
    <link rel="stylesheet" href="//stackpath.bootstrapcdn.com/font-awesome/4.7.0/css/font-awesome.min.css"> <!--for Font Awesome CDN version-->

    <!-- JQuery, Bootstrap and Menu Javascript -->
    <script src="//code.jquery.com/jquery-1.12.4.min.js" integrity="sha256-ZosEbRLbNqzLpnKIKEdrPv7l0y9C27hHQ+Xp8a4MxAQ=" crossorigin="anonymous">
  </script>

  <script src="//maxcdn.bootstrapcdn.com/bootstrap/3.3.7/js/bootstrap.min.js"></script>

  <!-- Modernizr for cross-browser support -->
  <script type="text/javascript" src="/assets/javascript/modernizr-2.6.2-respond-1.1.0.min.js"></script>

```

```

<!-- Latest compiled and minified CSS -->
<link rel="stylesheet" href="//www.fuelcdn.com/fuelux/3.13.0/css/fuelux.min.css">

<!-- Latest compiled and minified JavaScript -->
<script src="//www.fuelcdn.com/fuelux/3.13.0/js/fuelux.min.js"></script>

<!-- Twitter Card data -->
<meta name="twitter:card" content="summary_large_image">
<meta name="twitter:site" content="@tmacrorends">
<meta name="twitter:title" content="Tesla Revenue 2010-2022 | TSLA">
<meta name="twitter:description" content="Tesla annual/quarterly revenue history and growth rate from 2010 to 2022. Revenue can be defined as the amount of money a company receives from its customers in exchange for the sales of goods or services. Revenue is the top line item on an income statement from which all costs and expenses are subtracted to arrive at net income.">

<ul style='margin-top:10px;'>
<li>Tesla revenue for the quarter ending September 30, 2022 was <strong>$21.454B</strong>, a <strong>55.95% increase</strong> year-over-year.</li>
<li>Tesla revenue for the twelve months ending September 30, 2022 was <strong>$74.863B</strong>, a <strong>59.8% increase</strong> year-over-year.</li>
<li>Tesla annual revenue for 2021 was <strong>$53.823B</strong>, a <strong>70.67% increase</strong> from 2020.</li>
<li>Tesla annual revenue for 2020 was <strong>$31.536B</strong>, a <strong>28.31% increase</strong> from 2019.</li>
<li>Tesla annual revenue for 2019 was <strong>$24.578B</strong>, a <strong>14.52% increase</strong> from 2018.</li>
</ul>">

<!-- Open Graph data -->
<meta property="og:url" content="https://www.macrorends.net/stocks/charts/TSLA/tesla/revenue" />
<meta property="og:title" content="Tesla Revenue 2010-2022 | TSLA" />
<meta property="og:description" content="Tesla annual/quarterly revenue history and growth rate from 2010 to 2022. Revenue can be defined as the amount of money a company receives from its customers in exchange for the sales of goods or services. Revenue is the top line item on an income statement from which all costs and expenses are subtracted to arrive at net income.">

<ul style='margin-top:10px;'>
<li>Tesla revenue for the quarter ending September 30, 2022 was <strong>$21.454B</strong>, a <strong>55.95% increase</strong> year-over-year.</li>
<li>Tesla revenue for the twelve months ending September 30, 2022 was <strong>$74.863B</strong>, a <strong>59.8% increase</strong> year-over-year.</li>
<li>Tesla annual revenue for 2021 was <strong>$53.823B</strong>, a <strong>70.67% increase</strong> from 2020.</li>
<li>Tesla annual revenue for 2020 was <strong>$31.536B</strong>, a <strong>28.31% increase</strong> from 2019.</li>
<li>Tesla annual revenue for 2019 was <strong>$24.578B</strong>, a <strong>14.52% increase</strong> from 2018.</li>
</ul>" />

<!-- JQXGRID STYLES AND JAVASCRIPT -->
<link rel="stylesheet" href="/assets/php/jqfiles/jqwidgets/styles/jqx.base.css" type="text/css" />
<link rel="stylesheet" href="/assets/php/jqfiles/jqwidgets/styles/jqx.bootstrap.css" type="text/css" />

<!-- LOAD THESE SCRIPTS EARLY SO THE TICKER INPUT FIELD IS STYLED INSTANTLY -->
<script type="text/javascript" src="/assets/php/jqfiles/jqwidgets/jqxcore.js"></script>
<script type="text/javascript" src="/assets/php/jqfiles/jqwidgets/jqxdata.js"></script>
<script type="text/javascript" src="/assets/php/jqfiles/jqwidgets/jqxinput.js"></script>

```

```

<!-- Styling for search box -->
<link rel="stylesheet" type="text/css" href="/assets/php/jquery-typeahead/jquery.typeahead_pages.css">

<!-- Search box javascript -->
<script src="/assets/php/jquery-typeahead/jquery.typeahead.min.js"></script>

<link href="//cdnjs.cloudflare.com/ajax/libs/select2/4.0.3/css/select2.min.css" rel="stylesheet" />
<script src="//cdnjs.cloudflare.com/ajax/libs/select2/4.0.3/js/select2.min.js"></script>

<!-- ToolTips -->
<script src="/assets/php/tipped-4.6.1/js/tipped/tipped.js"></script>
<link rel="stylesheet" href="/assets/php/tipped-4.6.1/css/tipped/tipped.css">

<!-- START IC AD INSERT -->

<script>InvestingChannelQueue = window.InvestingChannelQueue || [];</script>

<script async src="https://u5.investingchannel.com/static/uat.js"></script>

<script type="text/javascript">

//Push Run command with the API-Key, so that UAT will start processing publishers request.
InvestingChannelQueue.push(function() {
    ic_page = InvestingChannel.UAT.Run("df17ac1e-cc7f-11e8-82a5-0abbb61c4a6a");
});

    var tickerValue = 'TSLA';
var oopDivTag;
    var subLeaderboardTag;
    var rightSidebarTag1;
    var rightSidebarTag2;
    var searchButtonTag;
    var partner_center_tag;
    var videoTag;
    var ic_3x7_1;
    //var IC_D_300x250_BCC;
    //var IC_D_3x7_BCC;

//To define new tags/out of page tags.
InvestingChannelQueue.push(function() {

    ic_page.setKval({'t': tickerValue});

    //videoTag = ic_page.defineNativeTag("Macrotrends/fundamentalanalysis","3x6, 728x90, Fluid","IC_D_3x6",35);

    oopDivTag = ic_page.defineOutOfPageTag("Macrotrends/fundamentalanalysis","oopDivTag_1");
    oopDivTag.setKval({"adslot":"IC_OOP_1"});

```

```

LeaderboardTag = ic_page.defineTag("Macrorends/fundamentalanalysis", "970x250,728x90,970x90,fluid", "IC_D_970x250_1");
LeaderboardTag.setKval({"adslot": "IC_D_970x250_1"});

subLeaderboardTag = ic_page.defineTag("Macrorends/fundamentalanalysis", "728x90", "ic_728x90_1");
subLeaderboardTag.setKval({"adslot": "IC_728x90_1"});

rightSidebarTag1 = ic_page.defineTag("Macrorends/fundamentalanalysis", "300x250,Fluid", "ic_300x250_1");
rightSidebarTag1.setKval({"adslot": "IC_300x250_1"});

rightSidebarTag2 = ic_page.defineTag("Macrorends/fundamentalanalysis", "300x600,300x250,160x600,300x1050,Fluid", "ic_300x600_1");
rightSidebarTag2.setKval({"adslot": "IC_300x600_1"});

searchButtonTag = ic_page.defineTag("Macrorends/fundamentalanalysis", "88x31", "ic_88x31_1");
searchButtonTag.setKval({"pc": "pc", "adslot": "IC_88x31"});

partner_center_tag = ic_page.defineTag("macrorends/fundamentalanalysis", "728x214, 728x90", "IC_728x214_1");
partner_center_tag.setKval({"pc": "pc", "adslot": "d_728x90_2"});

ic_3x7_1 = ic_page.defineNativeTag("macrorends/fundamentalanalysis", "3x7,728x90,Fluid", "IC_3x7_1", 35);

//IC_D_300x250_BCC = ic_page.defineTag(adCategory, "300x250,Fluid", "IC_D_300x250_BCC");
//IC_D_300x250_BCC.setKval({"adslot": "IC_D_300x250_BCC"});

//IC_D_3x7_BCC = ic_page.defineTag(adCategory, "3x7, Fluid", "IC_D_3x7_BCC");
//IC_D_3x7_BCC.setKval({"adslot": "IC_D_3x7_BCC"});

});

//To render tags.
InvestingChannelQueue.push(function() {
    ic_page.renderTags();
});

</script>

<!-- END IC AD INSERT -->

<!-- Global site tag (gtag.js) - Google Analytics -->
<script async src="https://www.googletagmanager.com/gtag/js?id=UA-62099500-1"></script>
<script>
    window.dataLayer = window.dataLayer || [];
    function gtag(){dataLayer.push(arguments);}
    gtag('js', new Date());

    gtag('config', 'UA-62099500-1');

```



```

</script>

<!-- Google tag (gtag.js) -->
<script async src="https://www.googletagmanager.com/gtag/js?id=G-3KL0LYERBH"></script>
<script>
  window.dataLayer = window.dataLayer || [];
  function gtag(){dataLayer.push(arguments);}
  gtag('js', new Date());

  gtag('config', 'G-3KL0LYERBH');
</script>

<!--<script>
  (function(i,s,o,g,r,a,m){i['GoogleAnalyticsObject']=r;i[r]=i[r]||function(){
    (i[r].q=i[r].q||[]).push(arguments)},i[r].l=1*new Date();a=s.createElement(o),
    m=s.getElementsByTagName(o)[0];a.async=1;a.src=g;m.parentNode.insertBefore(a,m)
  })(window,document,'script','//www.google-analytics.com/analytics.js','ga');

  ga('create', 'UA-62099500-1', 'auto');
  ga('send', 'pageview');

  //Send one event to GA at 30 seconds to control bounce rate
  setTimeout("ga('send','event','Engaged User','30 Second Engagement')",30000);

  //This code sends events to ga every 30 seconds when the window is in focus
  var count = 0;
  var myInterval;

  // Active
  window.addEventListener('load', startTimer);
  window.addEventListener('focus', startTimer);

  // Inactive
  window.addEventListener('blur', stopTimer);

  function timerHandler() {
    count++;

    if(count % 60 == 0 && count <= 1800) {

      var interval = (count/60);
      interval = interval.toFixed(0);

      var action = interval + " Minute Engagement";

      ga('send','event','Engaged User',action);
    }
  }

```

```

    }

}

// Start timer
function startTimer() {
myInterval = window.setInterval(timerHandler, 1000);
}

// Stop timer
function stopTimer() {
window.clearInterval(myInterval);
}

```

```

</script>-->

```

```

<style>

```

```

#style-1::-webkit-scrollbar-track
{
    -webkit-box-shadow: inset 0 0 6px rgba(0,0,0,0.3);
    border-radius: 3px;
    background-color: #F5F5F5;
}

```

```

#style-1::-webkit-scrollbar
{
    width: 18px;
    background-color: #F5F5F5;
}

```

```

#style-1::-webkit-scrollbar-thumb
{
    border-radius: 3px;
    -webkit-box-shadow: inset 0 0 6px rgba(0,0,0,.3);
    background-color: #5B9BD5;
}

```

```

html {
    width:100%;
    position: relative;
    min-height: 100%;
}

```

```

body {

    width:100%;

```

```
        /* Margin bottom by footer height */
        margin-bottom: 80px;
        color: #444;
        background-color:#fff;
        font-family: 'Roboto', sans-serif;
        font-size:14px;
    }
```

```
.header_content_container {

    min-width: 1280px;
    padding: 0px;
}
```

```
.main_content_container {

    min-width: 1280px;
    max-width: 1280px;
    padding: 0px 30px 100px 30px;

}
```

```
.sub_main_content_container {

}
```

```
#main_content {

    padding:0px 20px 0px 0px;
    width:826px;
    float:left;

}
```

```
#right_sidebar {

    width: 300px;
    float:left;
    height:3200px;

}
```

```
#sticky_ad_left {
```

```
position: -webkit-sticky;
position: sticky;
top: 30px;
```

```
}
```

```
#sticky_ad_right {
```

```
position: -webkit-sticky;
position: sticky;
top: 30px;
```

```
}
```

```
.footer {
```

```
position: absolute;
bottom: 0;
width: 100%;
/* Set the fixed height of the footer here */
height: 100px;
margin-top: 10px;
padding: 30px 20px 20px 20px;
color:#fff !important;
background-color:#444;
text-align: center;
font-size:16px;
```

```
}
```

```
.footer a {
```

```
color:#fff !important;
```

```
}
```

```
.ticker_search_box {
```

```
background-color:#F5F5F5;
border: 1px solid #E0E0E0;
border-bottom:none;
padding:10px 30px 10px 10px;
margin:0px 0px 0px 0px;
text-align:center;
```

```
}
```

```
.related_tickers {
```

```
        width:100%;
        background-color:#F5F5F5;
        border: 1px solid #E0E0E0;
        border-top: 0px;
        padding:3px 30px 3px 10px;
        margin:0px 0px 0px 0px;
        text-align:center;
    }

    .statement_type_select {

        width:100%;
        height:28px;

    }

    .frequency_select {

        width:100%;
        height:28px;
        font-weight:600;

    }

    .select2 {

        text-align:left;
        font-weight:600;

    }

    #jqxInput {

        width:100%;
        height:28px;

    }

    .header__parent_container {

        width:100%;
        height:50px;
        padding:15px 0px 10px -20px;
        margin:0px 0px 0px 0px;
        background-color:#444;
```

```
}

.header_container {

    width:100%;
    height:50px;
    padding:15px 0px 10px -20px;
    margin:0px 0px 0px 0px;
    background-color:#444;

}

.header_logo {

    padding-top:10px;
    margin-left:50px;

}

.menu_parent_container {

    width:100%;
    height:34px;
    font-size:16px;
    padding:15px 0px 10px -20px;
    margin:0px 0px 0px 0px;
    background-color:#0089de;

}

.menu_container {

    width:1280px;
    height:34px;
    font-size:16px;
    padding:11px 0px 0px -20px;
    margin: 0 auto;
    background-color:#0089de;
    z-index:1000;

}

.menu_item {

    height:34px;
    float:left;
    font-size:14px;
    font-weight:bold;
    color:#fff;
    text-align:center;
    padding:7px 16px 0px 16px;

}

}
```

```
.menu_item:hover
{
    background-color:#32a0e4;
    cursor: pointer;
}

.menu_item a
{
    color:#fff;
    cursor: pointer;
}

.menu_item a:hover
{
    text-decoration:none;
    cursor: pointer;
}

.leaderboard_ad {

    margin-top:20px;
    margin-bottom:20px;
    text-align:center;
    min-height:100px;

}

#filter_result_count {

    width:100%;
    text-align:center;
    font-size:24px;
    font-weight:bold;
    padding:10px 15px;
    background-color:#efefef;
    border: 1px solid #dfdfff;
    margin:20px;

}

select {
    color: #444;
    background-color: #FFF;
    border: 1px solid #AAA;
    border-radius: 4px;
    box-sizing: border-box;
    cursor: pointer;
    display: block;
    height:40px;
```

```
line-height: 40px;
}

.historical_data_table {
  table-layout: fixed;
  margin: 20px;
}

.historical_data_table tbody tr td {

  padding: 6px;
  vertical-align: middle !important;
}

.descriptors {

  text-align: center;
  font-size: 14px;
  padding: 15px;
}

.td_metric_name {

  width: 110px;
  padding-top: 17px;
}

.metric_link {

  font-size: 14px;
  font-weight: bold;
}

.help_icon {

  width: 15px;
  height: 18px;
  padding-bottom: 3px;
}

.td_min_value {

  width: 75px;
  text-align: center;
  font-size: 13px;
```



```
}

.td_max_value {

    width:75px;
    text-align:center;
    font-size:13px;

}

#myCombobox .form-control {

    background-color: #99d5ff;

}

.dropdown-toggle {

    height:24px;
    padding-top:0px;
    padding-left:7px;
    width:24px;

}

.dropdown-menu-right {

    min-width:75px;
    font-size:13px;

}

.form-control {

    font-size:12px;
    padding:5px 10px;
    height:24px;

}

#myPills1 {

    margin:0px 15px 10px 0px;

}

#jqxgrid {
```

```
        border-radius:0px;

    }

    .jqx-widget-header {

        font-family: 'Roboto', sans-serif;
        font-size:13px;

    }

    .jqx-item {

        font-family: 'Roboto', sans-serif;
        font-size: 13px;

    }

    .jqx-widget-content {

        border-color: #E0E0E0;

    }

    #jqxgrid .jqx-grid-cell {

        border-color: #E0E0E0;

    }

    #jqxgrid .jqx-grid-cell-pinned {

        border-color: #E0E0E0;
        background-color: #F5F5F5;

    }

    #jqxgrid .jqx-grid-column-header {

        border-color: #E0E0E0;
        background-color: #F5F5F5;

    }

    .clear_zero {

        height:0px;

    }
```

```
/* Styles for Popup Charts */
```

```
.tpd-size-large {
```

```
    margin:0px;  
    padding: 0px;
```

```
}
```

```
.popup_window_wrapper {
```

```
    margin:15px;
```

```
}
```

```
.popup_stock_name {
```

```
    font-size:16px;  
    font-weight:bold;  
    margin:5px;
```

```
}
```

```
.popup_stock_attributes {
```

```
    font-size:13px;  
    font-weight:bold;  
    margin:5px;
```

```
}
```

```
.popup_stock_description {
```

```
    font-size:12px;  
    margin:5px;
```

```
}
```

```
.jqx-input {
```

```
    font-size:14px;
```

```
}
```

```
.jqx-menu-item {
```

```
    font-size:14px;
```

```
}
```

```
.jqx-input {
```

```
        padding:5px 10px;

    }

    .nav-tabs {
        border: 1px solid #E0E0E0;
        background-color:#F5F5F5;
        padding: 3px 5px 0px 5px;
        margin: 0px 0px 10px 0px;
    }

    .nav-tabs>li>a {
        font-size:13px;
        padding:7px 11px;
        font-weight:600;
        margin-right: 0px;
        line-height: 1.42857143;
        border: 0px;
        border-radius: 0px 0px 0 0;
        background-color:#F5F5F5;
    }

    .nav-tabs>li>a .active {
        margin-right: 0px;
        line-height: 1.42857143;
        border: 1px solid #E0E0E0;
        border-radius: 0px 0px 0 0;
        background-color:#F5F5F5;
    }

    .nav-tabs>li>a:hover {
        background-color: #F5F5F5;
        text-decoration: underline;
    }

    .donate_buttons {

        margin-left:20px;

    }

    .modal-body {

        margin:10px 40px 20px 40px;
        text-align:left;
        font-size:18px;
```

```
}

.modal-body li {

    margin-top:20px;
    font-size:14px;

}

.modal_title {

    text-align:center;
    margin-bottom:30px;

}

.modal-body th{

    margin-left:10px;
    font-size:14px;
}

.modal-body td {

    color: #337ab7;
    margin-left:10px;
    font-size:14px;
}

.modal_button {

    margin-top:50px;
    text-align:center;
    font-size:16px;

}

</style>

</head>
<body class="fuelux">
    <!--[if lt IE 7]>
        <p class="browsehapp">You are using an <strong>outdated</strong> browser. Please <a href="https://browsehapp.com/">upgrade your browser</a> to i
mprove your experience.</p>
    <![endif]-->

<div class="header_content_container container-fluid">
```

```
<div class="header_parent_container">

<div class="header_container">

    <div class="header_logo col-xs-2">
        <a class="logo" href="https://www.macrotrends.net" title="MacroTrends Home Page"></a>
    </div>

    <div class="col-xs-1 pull-right" style="padding-top:8px; margin-right:10px; margin-left:0px; padding-left:0px;">

        <div id="ic_88x31_1">

        </div>

    </div>

    <div class="col-xs-5 pull-right" style="padding-top:8px;">
<form>
<div class="typeahead__container">
    <div class="typeahead__field">

        <span class="typeahead__query">
            <input class="js-typeahead"
                name="q"
                type="search"
                placeholder="Search over 200,000 charts..."
                autofocus
                autocomplete="off">
        </span>
        <span class="typeahead__button">
            <button type="submit">
                <span class="typeahead__search-icon"></span>
            </button>
        </span>

    </div>
</div>
</form>

</div>

</div>

</div>
```

```
<div class="menu_parent_container">
```

```
<div class="menu_container">
```

```
    <a href="/stocks/stock-screener"><div class="menu_item">Stock Screener</div></a>
    <a href="/stocks/research"><div class="menu_item">Stock Research</div></a>
    <a href="/charts/stock-indexes"><div class="menu_item">Market Indexes</div></a>
    <a href="/charts/precious-metals"><div class="menu_item">Precious Metals</div></a>
    <a href="/charts/energy"><div class="menu_item">Energy</div></a>
    <a href="/charts/commodities"><div class="menu_item">Commodities</div></a>
    <a href="/charts/exchange-rates"><div class="menu_item">Exchange Rates</div></a>
    <a href="/charts/interest-rates"><div class="menu_item">Interest Rates</div></a>
    <a href="/charts/economy"><div class="menu_item">Economy</div></a>
    <a href="/countries/topic-overview"><div class="menu_item">Global Metrics</div></a>
```

```
</div>
```

```
</div>
```

```
</div>
```

```
<div id="main_content_container" class="main_content_container container-fluid">
```

```
    <div id="ic_leaderboard" class="adx_top_ad col-xs-12" style="margin: 20px 20px 30px 20px; min-height:265px; text-align:center;">
```

```
        <div id="IC_D_970x250_1"></div>
```

```
        <!--Smartad # 4058: Macrotrends - 970x250 Image - Placement 2-->
```

```
        <!--<iframe id="dianomi_leaderboard" WIDTH="970" HEIGHT="250" SCROLLING="NO" src="//www.dianomi.com/smartads/epl?id=4058" style="height: 250px; border: none; overflow: hidden;"></iframe>-->
```

```
    </div>
```

```
        <div style="margin:20px 20px 20px 5px;">
```

```
            <h2 style="margin-left:0px; font-weight:600; color:#444;">Tesla Revenue 2010-2022 | TSLA</h2>
```

```
        </div>
```

```
<div class="sub_main_content_container">
```

```
    <div id="main_content">
```

```
<div class="navigation_tabs" style="margin-bottom:20px;">
```

```
  <ul class="nav nav-tabs" id="myTabs" style="font-size:15px;">
```

```
    <li><a href="https://www.macrotrends.net/stocks/charts/TSLA/tesla/stock-price-history">Prices</a></li>
```

```
    <li><a href="https://www.macrotrends.net/stocks/charts/TSLA/tesla/financial-statements">Financials</a></li>
```

```
    <li class="active"><a href="https://www.macrotrends.net/stocks/charts/TSLA/tesla/revenue">Revenue & Profit</a></li>
```

```
    <li><a href="https://www.macrotrends.net/stocks/charts/TSLA/tesla/total-assets">Assets & Liabilities</a></li>
```

```
    <li><a href="https://www.macrotrends.net/stocks/charts/TSLA/tesla/profit-margins">Margins</a></li>
```

```
    <li><a href="https://www.macrotrends.net/stocks/charts/TSLA/tesla/pe-ratio">Price Ratios</a></li>
```

```
    <li><a href="https://www.macrotrends.net/stocks/charts/TSLA/tesla/current-ratio">Other Ratios</a></li>
```


Other Metrics

<ul class="nav nav-tabs" id="myTabs" style="font-size:15px;">

<li class="active">Revenue

Gross Profit

Operating Income

EBITDA

Net Income

EPS

Shares Outstanding

</div>

<div style="background-color:#fff; margin: 0px 0px 20px 0px; padding:20px 30px; border:1px solid #dfdfdf;">

Tesla annual/quarterly revenue history and growth rate from 2010 to 2022. Revenue can be defined as the amount of money a company receives from its customers in exchange for the sales of goods or services. Revenue is the top line item on a n income statement from which all costs and expenses are subtracted to arrive at net income.

<ul style='margin-top:10px;'>

Tesla revenue for the quarter ending September 30, 2022 was \$21.454B, a 55.95% increase year-over-year.

Tesla revenue for the twelve months ending September 30, 2022 was \$74.863B, a 59.8% increase year-over-year.

Tesla annual revenue for 2021 was \$53.823B, a 70.67% increase from 2020.
Tesla annual revenue for 2020 was \$31.536B, a 28.31% increase from 2019.
Tesla annual revenue for 2019 was \$24.578B, a 14.52% increase from 2018.

</div>

<div style="background-color:#fff; margin: 30px 0px 30px 0px; text-align:center; min-height:90px;">

<div id="ic_728x90_1" style="margin:10px 20px;">

</div>

</div>

<div class="ticker_search_box" style="text-align:center;">

<div style="width:400px; margin-left:20px; border-bottom:none;">

```

<script type="text/javascript">
    $(document).ready(function () {

        var url = "https://www.macrotrends.net/assets/php/ticker_search_list.php";

        // prepare the data
        var source =
        {
            datatype: "json",
            datafields: [
                { name: 'n' },
                { name: 's' }
            ],
            url: url
        };
        var dataAdapter = new $.jqx.dataAdapter(source);
        // Create a jqxInput
        $("#jqxInput").jqxInput({ source: dataAdapter, minLength: 1, placeholder: "Search for ticker or company name...", items: 20, searchMode: 'containsignorecase', displayMember: "n", valueMember: "s", width: '100%', height: 22, theme: 'bootstrap'});
        $("#jqxInput").on('select', function (event) {
            if (event.args) {
                var item = event.args.item;

                //Have to split the ticker and slug back out since jqxinput only seems to allow one data value
                var itemArray = item.value.split("\");
                var ticker = itemArray[0];
                var slug = itemArray[1];

                if (item) {

                    window.location = "https://www.macrotrends.net/stocks/charts/" + ticker + "/" + slug + "/review";

                }
            }
        });
    });
</script>
<input id="jqxInput" autocomplete="off"/>

</div>

<div style="width:280px; margin-top: -32px; margin-left:80px; border-bottom:none; float:right;">

<button id="compareStocks" style="margin-right:15px;" class="chart_buttons btn btn-success btn-sm"><span class="glyphicon glyphicon-stats"></span>&nbsp;&nbsp;&nbsp;
<strong>Compare TSLA With Other Stocks</strong></button>&nbsp;&nbsp;&nbsp;

```

```
</div>

</div>

<div style="height:690px; background-color:#fff; border:1px solid #dfdfdf;">

<iframe id="chart_iframe" title="Interactive chart: Tesla Revenue 2010-2022 | TSLA" valign="middle" margin="0px" width="800" height="680" marginheight=0 marginwidth=0 frameborder=0 vspace=0 hspace=0 scrolling=NO src="https://www.macrotrends.net/assets/php/fundamental_iframe.php?t=TSLA&type=revenue&statement=income-statement&freq=Q"></iframe>

</div>

<div id="ic_video_ad" style="height:317px; margin:30px;">

    <div id="IC_D_3x6"></div>

</div>

<div style="background-color:#fff; margin: 30px 0px; padding:10px 30px; border:1px solid #dfdfdf;">

    <iframe id="dianomi_below_chart" valign="middle" width="100%" height="300" marginheight=0 marginwidth=0 frameborder=0 vspace=0 hspace=0 scrolling=NO src="//www.dianomi.com/smartads.epl?id=4057"></iframe>

    <!--<div id="IC_D_3x7_BCC"></div>-->

</div>

<div id="style-1" style="background-color:#fff; height:510px; overflow:auto; margin: 30px 0px 30px 0px; padding:0px 30px 20px 0px; border:1px solid #dfdfdf;">

    <div class="col-xs-6">

        <table class="historical_data_table table">
            <thead>
                <tr>
                    <th colspan=2 style="text-align:center">Tesla Annual Revenue<br /><span style="font-size:14px;">(Millions of US $)</span></th>
                </tr>
            </thead>
        </table>

    </div>

</div>
```

```
<tbody>

<tr>
  <td style="text-align:center">2021</td>

                                <td style="text-align:center">$53,823</td>

</tr>

<tr>
  <td style="text-align:center">2020</td>

                                <td style="text-align:center">$31,536</td>

</tr>

<tr>
  <td style="text-align:center">2019</td>

                                <td style="text-align:center">$24,578</td>

</tr>

<tr>
  <td style="text-align:center">2018</td>

                                <td style="text-align:center">$21,461</td>

</tr>

<tr>
  <td style="text-align:center">2017</td>
```

	<td style="text-align:center">\$11,759</td>
</tr>	
<tr>	<td style="text-align:center">2016</td>
	<td style="text-align:center">\$7,000</td>
</tr>	
<tr>	<td style="text-align:center">2015</td>
	<td style="text-align:center">\$4,046</td>
</tr>	
<tr>	<td style="text-align:center">2014</td>
	<td style="text-align:center">\$3,198</td>
</tr>	
<tr>	<td style="text-align:center">2013</td>
	<td style="text-align:center">\$2,013</td>
</tr>	

```
<tr>
    <td style="text-align:center">2012</td>

    <td style="text-align:center">$413</td>

</tr>

<tr>
    <td style="text-align:center">2011</td>

    <td style="text-align:center">$204</td>

</tr>

<tr>
    <td style="text-align:center">2010</td>

    <td style="text-align:center">$117</td>

</tr>

<tr>
    <td style="text-align:center">2009</td>

    <td style="text-align:center">$112</td>

</tr>

</tbody>
</table>

</div>

<div class="col-xs-6">
```

</th>

Tesla Quarterly Revenue (Millions of US \$)	
2022-09-30	\$21,454
2022-06-30	\$16,934
2022-03-31	\$18,756


```
<tr>
  <td style="text-align:center">2021-12-31</td>

  <td style="text-align:center">$17,719</td>

</tr>

<tr>
  <td style="text-align:center">2021-09-30</td>

  <td style="text-align:center">$13,757</td>

</tr>

<tr>
  <td style="text-align:center">2021-06-30</td>

  <td style="text-align:center">$11,958</td>

</tr>

<tr>
  <td style="text-align:center">2021-03-31</td>

  <td style="text-align:center">$10,389</td>
```

</tr>

<tr>

<td style="text-align:center">2020-12-31</td>

<td style="text-align:center">\$10,744</td>

</tr>

<tr>

<td style="text-align:center">2020-09-30</td>

<td style="text-align:center">\$8,771</td>

</tr>

<tr>

<td style="text-align:center">2020-06-30</td>

<td style="text-align:center">\$6,036</td>

</tr>

<tr>

<td style="text-align:center">2020-03-31</td>

<td style="text-align:center">\$5,985</td>

</tr>

<tr>

<td style="text-align:center">2019-12-31</td>

<td style="text-align:center">\$7,384</td>

</tr>

<tr>

<td style="text-align:center">2019-09-30</td>

<td style="text-align:center">\$6,303</td>

</tr>

<tr>

<td style="text-align:center">2019-06-30</td>

<td style="text-align:center">\$6,350</td>

</tr>

	<td style="text-align:center">2019-03-31</td>
	<td style="text-align:center">\$4,541</td>
</tr>	
<tr>	<td style="text-align:center">2018-12-31</td>
	<td style="text-align:center">\$7,226</td>
</tr>	
<tr>	<td style="text-align:center">2018-09-30</td>
	<td style="text-align:center">\$6,824</td>
</tr>	
<tr>	<td style="text-align:center">2018-06-30</td>

	<td style="text-align:center">\$4,002</td>
</tr>	
<tr>	<td style="text-align:center">2018-03-31</td>
	<td style="text-align:center">\$3,409</td>
</tr>	
<tr>	<td style="text-align:center">2017-12-31</td>
	<td style="text-align:center">\$3,288</td>
</tr>	
<tr>	<td style="text-align:center">2017-09-30</td>
	<td style="text-align:center">\$2,985</td>
</tr>	
<tr>	<td style="text-align:center">2017-06-30</td>

<td style="text-align:center">\$2,790</td>

</tr>

<tr>

<td style="text-align:center">2017-03-31</td>

<td style="text-align:center">\$2,696</td>

</tr>

<tr>

<td style="text-align:center">2016-12-31</td>

<td style="text-align:center">\$2,285</td>

</tr>

<tr>

<td style="text-align:center">2016-09-30</td>

<td style="text-align:center">\$2,298</td>

|
| |
 2016-06-30 | \$1,270 ||
 2016-03-31 | \$1,147 ||
 2015-12-31 | \$1,214 ||
 2015-09-30 |

<td style="text-align:center">\$937</td>

</tr>

<tr>

<td style="text-align:center">2015-06-30</td>

<td style="text-align:center">\$955</td>

</tr>

<tr>

<td style="text-align:center">2015-03-31</td>

<td style="text-align:center">\$940</td>

</tr>

<tr>

<td style="text-align:center">2014-12-31</td>

<td style="text-align:center">\$957</td>

</tr>

<tr>

	<td style="text-align:center">2014-09-30</td>
	<td style="text-align:center">\$852</td>
	</tr>
<tr>	<td style="text-align:center">2014-06-30</td>
	<td style="text-align:center">\$769</td>
	</tr>
<tr>	<td style="text-align:center">2014-03-31</td>
	<td style="text-align:center">\$621</td>
	</tr>
<tr>	<td style="text-align:center">2013-12-31</td>
	<td style="text-align:center">\$615</td>

</tr>

<tr>

<td style="text-align:center">2013-09-30</td>

<td style="text-align:center">\$431</td>

</tr>

<tr>

<td style="text-align:center">2013-06-30</td>

<td style="text-align:center">\$405</td>

</tr>

<tr>

<td style="text-align:center">2013-03-31</td>

<td style="text-align:center">\$562</td>

</tr>

<tr>

<td style="text-align:center">2012-12-31</td>

<td style="text-align:center">\$306</td>

</tr>

<tr>

<td style="text-align:center">2012-09-30</td>

<td style="text-align:center">\$50</td>

</tr>

<tr>

<td style="text-align:center">2012-06-30</td>

<td style="text-align:center">\$27</td>

</tr>

<tr>

<td style="text-align:center">2012-03-31</td>

<td style="text-align:center">\$30</td>

</tr>

	<tr> <td style="text-align:center">2011-12-31</td> <td style="text-align:center">\$39</td> </tr>
	<tr> <td style="text-align:center">2011-09-30</td> <td style="text-align:center">\$58</td> </tr>
	<tr> <td style="text-align:center">2011-06-30</td> <td style="text-align:center">\$58</td> </tr>
	<tr> <td style="text-align:center">2011-03-31</td> <td style="text-align:center">\$49</td>

</tr>

<tr>

<td style="text-align:center">2010-12-31</td>

<td style="text-align:center">\$36</td>

</tr>

<tr>

<td style="text-align:center">2010-09-30</td>

<td style="text-align:center">\$31</td>

</tr>

<tr>

<td style="text-align:center">2010-06-30</td>

<td style="text-align:center">\$28</td>

</tr>

<tr>

<td style="text-align:center">2010-03-31</td>

<td style="text-align:center">\$21</td>

</tr>

<tr>

<td style="text-align:center">2009-12-31</td>

<td style="text-align:center"></td>

</tr>

<tr>

<td style="text-align:center">2009-09-30</td>

<td style="text-align:center">\$46</td>

</tr>

<tr>

<td style="text-align:center">2009-06-30</td>

<td style="text-align:center">\$27</td>

</tr>

```
        </tbody>
    </table>

</div>
```

```
</div>
```

```
<div style="background-color:#fff; margin: 0px 0px 20px 0px; padding:5px 50px 5px 10px; border:1px solid #dfdfdf;">
```

```
    <table class="historical_data_table table">
        <thead>
            <tr>
                <th style="text-align:center">Sector</th>
                <th style="text-align:center">Industry</th>
                <th style="text-align:center">Market Cap</th>
                <th style="text-align:center">Revenue</th>
            </tr>
        </thead>
        <tbody>
            <tr>
                <td style="text-align:center"><a href='https://www.macrotrends.net/stocks/sector/5/auto-tires-trucks'>Auto/Tires/Truck
s</a></td>
                <td style="text-align:center"><a href='https://www.macrotrends.net/stocks/industry/7/'>Auto Manufacturers - Domestic</
a></td>
                <td style="text-align:center">$549.575B</td>
                <td style="text-align:center">$53.823B</td>
            </tr>
            <tr>
                <td colspan="4" style="padding:15px;">
                    <span>Tesla is the market leader in battery-powered electric car sales in the United States, with roughly 70%
market share. The company's flagship Model 3 is the best-selling EV model in the United States. Tesla, which has managed to garner the reputation of a gold st
andard over the years, is now a far bigger entity than what it started off since its IPO in 2010, with its market cap crossing $1 trillion for the first time
in October 2021.? The EV king's market capitalization is more than the combined value of legacy automakers including Toyota, Volkswagen, Daimler, General Moto
rs and Ford.Over the years, Tesla has shifted from developing niche products for affluent buyers to making more affordable EVs for the masses. The firm's thre
e-pronged business model approach of direct sales, servicing, and charging its EVs sets it apart from other carmakers. Tesla, which is touted as the clean ene
rgy revolutionary automaker, is much more than just a car manufacturer.</span>
                </td>
            </tr>
        </tbody>
    </table>
</div>
```

```
<div style="background-color:#fff; margin: 20px 0px 30px 0px; padding:5px 50px 5px 10px; border:1px solid #dfdfdf;">
```

```

<table class="historical_data_table table">
<thead>
  <tr>
    <th style="text-align:center; width:40%;">Stock Name</th>
    <th style="text-align:center; width:20%;">Country</th>
    <th style="text-align:center; width:20%;">Market Cap</th>
    <th style="text-align:center; width:20%;">PE Ratio</th>
  </tr>
</thead>
<tbody>

  <tr>
    <td style="text-align:left"><a href='/stocks/charts/GM/general-motors/revenue'>General Motors (GM)</a></td>
    <td style="text-align:center">United States</td>
    <td style="text-align:center">$53.930B</td>
    <td style="text-align:center">5.56</td>
  </tr>

  <tr>
    <td style="text-align:left"><a href='/stocks/charts/F/ford-motor/revenue'>Ford Motor (F)</a></td>
    <td style="text-align:center">United States</td>
    <td style="text-align:center">$52.668B</td>
    <td style="text-align:center">8.09</td>
  </tr>

  <tr>
    <td style="text-align:left"><a href='/stocks/charts/HOG/harley-davidson/revenue'>Harley-Davidson (HOG)</a></td>
    <td style="text-align:center">United States</td>
    <td style="text-align:center">$6.762B</td>
    <td style="text-align:center">9.56</td>
  </tr>

  <tr>
    <td style="text-align:left"><a href='/stocks/charts/PII/polaris/revenue'>Polaris (PII)</a></td>
    <td style="text-align:center">United States</td>
    <td style="text-align:center">$6.267B</td>
    <td style="text-align:center">11.86</td>
  </tr>

  <tr>
    <td style="text-align:left"><a href='/stocks/charts/IAA/iaa/revenue'>IAA (IAA)</a></td>

```



```
<td style="text-align:center">United States</td>
<td style="text-align:center">$5.134B</td>
<td style="text-align:center">16.40</td>
</tr>

<tr>
<td style="text-align:left"><a href='/stocks/charts/FSR/fisker/revenue'>Fisker (FSR)</a></td>
<td style="text-align:center">United States</td>
<td style="text-align:center">$2.261B</td>
<td style="text-align:center">0.00</td>
</tr>

<tr>
<td style="text-align:left"><a href='/stocks/charts/LEV/lion-electric/revenue'>Lion Electric (LEV)</a></td>
<td style="text-align:center">Canada</td>
<td style="text-align:center">$0.551B</td>
<td style="text-align:center">0.00</td>
</tr>

<tr>
<td style="text-align:left"><a href='/stocks/charts/VLTA/volta/revenue'>Volta (VLTA)</a></td>
<td style="text-align:center">United States</td>
<td style="text-align:center">$0.071B</td>
<td style="text-align:center">0.00</td>
</tr>

<tr>
<td style="text-align:left"><a href='/stocks/charts/BRDS/bird-global/revenue'>Bird Global (BRDS)</a></td>
<td style="text-align:center">United States</td>
<td style="text-align:center">$0.054B</td>
<td style="text-align:center">0.00</td>
</tr>

<tr>
<td style="text-align:left"><a href='/stocks/charts/ZEV/lightning-emotors/revenue'>Lightning EMotors (ZEV)</a></td>
<td style="text-align:center">United States</td>
<td style="text-align:center">$0.043B</td>
<td style="text-align:center">0.00</td>
</tr>
```

```
</tbody>
</table>

</div>

<div>

<!-- Partner Center Ad Unit -->
<div id="IC_728x214_1" style="width:728px; height:214px; margin-left:30px;">


</div>


</div>


</div>


<div id="right_sidebar">

    <!--<a href="/stocks/stock-screener" style="text-decoration:none; color: #fff; ">
        <div style="margin:0px; padding: 20px; width:300px; background-color: #01579b; min-height:150px; text-align:center;">

            <h2 style="font-weight:600;">Try our new<br />stock screener!</h2></a>

        </div>
    </a-->

    <!--<div style="margin-top:0px; min-height:250px;">

        <script src="//ads.investingchannel.com/adtags/MacroTrends/fundamentalanalysis/300x600.js?zhpos=300_2&multi_size=fals
e' type='text/javascript' charset='utf-8'></script>

    </div-->



    <div style="margin-top:0px; min-height:250px;">

        <div id="ic_300x250_1">


        </div>
```



```
<div class="modal-dialog modal-lg">
  <div class="modal-content">
    <div class="modal-body">

      <div class="modal_title"><h2><strong>We Need Your Support!</strong></h2></div>

      <p>Backlinks from other websites are the lifeblood of our site and a primary source of new traffic.</p>

<p>If you use our chart images on your site or blog, we ask that you provide attribution via a "dofollow" link back to this page. We have provided a few exam
ples below that you can copy and paste to your site:</p>

<br />

<table class="table">
<thead>
<tr>
<th>Link Preview</th>
<th>HTML Code (Click to Copy)</th>
</tr>
</thead>
<tbody>
<tr>
<td><a>Tesla Revenue 2010-2022 | TSLA</a></td>
<td><input type="text" class="modal_link" size="60" value="<a href='https://www.macrotrends.net/stocks/charts/TSLA/tesla/revenue'>Tesla Revenue 2010-2022 | TS
LA</a>"></td>
</tr>
<tr>
<td><a>Macrotrends</a></td>
<td><input type="text" class="modal_link" size="60" value="<a href='https://www.macrotrends.net/stocks/charts/TSLA/tesla/revenue'>Macrotrends</a>"></td>
</tr>
<tr>
<td><a>Source</a></td>
<td><input type="text" class="modal_link" size="60" value="<a href='https://www.macrotrends.net/stocks/charts/TSLA/tesla/revenue'>Source</a>"></td>
</tr>

</tbody>
</table>

<br />

<p style="text-align:center">Your image export is now complete. Please check your download folder. </p>

  </div>
  <div class="modal-footer">
    <button type="button" class="btn btn-primary" data-dismiss="modal">Close Window</button>
  </div>
</div>
</div>
```

```
<div class="modal" id="smallWidthModal2" tabindex="-1" role="dialog" aria-labelledby="exampleModalLabel" aria-hidden="true">
  <div class="modal-dialog modal-lg">
    <div class="modal-content">
      <div class="modal-body">

        <div class="modal_title"><h2><strong>We Need Your Support!</strong></h2></div>

        <p>Backlinks from other websites are the lifeblood of our site and a primary source of new traffic.<p>

<p>If you use our datasets on your site or blog, we ask that you provide attribution via a "dofollow" link back to this page. We have provided a few examples
below that you can copy and paste to your site:</p>

<br />

<table class="table">
  <thead>
    <tr>
      <th>Link Preview</th>
      <th>HTML Code (Click to Copy)</th>
    </tr>
  </thead>
  <tbody>
    <tr>
      <td><a>Tesla Revenue 2010-2022 | TSLA</a></td>
      <td><input type="text" class="modal_link" size="50" value="<a href='https://www.macrotrends.net/stocks/charts/TSLA/tesla/revenue'>Tesla Revenue 2010-2022 | TS
LA</a>"></td>
    </tr>
    <tr>
      <td><a>Macrotrends</a></td>
      <td><input type="text" class="modal_link" size="50" value="<a href='https://www.macrotrends.net/stocks/charts/TSLA/tesla/revenue'>Macrotrends</a>"></td>
    </tr>
    <tr>
      <td><a>Source</a></td>
      <td><input type="text" class="modal_link" size="50" value="<a href='https://www.macrotrends.net/stocks/charts/TSLA/tesla/revenue'>Source</a>"></td>
    </tr>

  </tbody>
</table>

<br />

<p style="text-align:center">Your data export is now complete. Please check your download folder. </p>

  </div>
  <div class="modal-footer">
    <button type="button" class="btn btn-primary" data-dismiss="modal">Close Window</button>
  </div>
```

```
</div>
</div>
</div>
```

```
<script type="text/javascript">
    $.typeahead({
        input: '.js-typeahead',
        minLength: 1,
        filter: false, //Disables typeahead filter to just show everything in the results from the database
        debug: false,
        highlight: true,
        maxItem: 10,
        dynamic: true,
        delay: 200,
        searchOnFocus: true,
        backdrop: {
            "background-color": "#fff"
        },
        href: "{{url}}",
        emptyTemplate: "no result for {{query}}",
        display: ["name"],
        source: {
            users: {
                ajax: {
                    url: '/assets/php/all_pages_query.php',
                    data: {
                        q: '{{query}}'
                    }
                }
            }
        }
    });
</script>
```

```
<script>

    // /*! js-cookie v3.0.0-rc.1 | MIT */
    // !function(e,t){"object"==typeof exports&&"undefined"!=typeof module?module.exports=t():"function"==typeof define&&define.amd?define(t):(e=e||self,functio
    nction(){var n=e.Cookies,r=e.Cookies=t();r.noConflict=function(){return e.Cookies=n,r}})(this,function(){function e(e){for(var t=1;t<argument
    s.length;t++){var n=arguments[t];for(var r in n)e[r]=n[r]}return e}var t={read:function(e){return e.replace(/(%[\dA-F]{2})+/gi,decodeURIComponent)},write:func
    tion(e){return encodeURIComponent(e).replace(/%(2[346BF]|3[AC-F]|40|5[BDE]|60|7[BCD])/g,decodeURIComponent)};return function n(r,o){function i(t,n,i){if("und
    efinied"!=typeof document){if("number"==typeof(i=e({},o,i)).expires&&(i.expires=new Date(Date.now()+864e5*i.expires)),i.expires&&(i.expires=i.expires.toUTCString
    ()),t=encodeURIComponent(t).replace(/%(2[346B]|5E|60|7C)/g,decodeURIComponent).replace(/[/()]/g,escape),n=r.write(n,t);var c="";for(var u in i)i[u]&&(c+=" "+
    u,!0!==i[u]&&(c+="="+i[u].split(";")[0]));return document.cookie=t+"="+n+c}}return Object.create({set:i,get:function(e){if("undefined"!=typeof document&&(!arg
    uments.length|e))){for(var n=document.cookie?document.cookie.split("; "):[],o={},i=0;i<n.length;i++){var c=n[i].split("="),u=c.slice(1).join("=");'"'===u[0]&&
    (u=u.slice(1,-1));try{var f=t.read(c[0]);if(o[f]=r.read(u,f),e===f)break}catch(e){}}return e?o[e]:o}},remove:function(t,n){i(t,"",e({},n,{expires:-1})),withA
    ttributes:function(t){return n(this.converter,e({},this.attributes,t)),withConverter:function(t){return n(e({},this.converter,t),this.attributes)}},{attribut
    es:{value:Object.freeze(o)},converter:{value:Object.freeze(r)}})}(t,{path:"/"})}});
```

```

// // Cookie Settings
// var maxCookieValue = 4, initCookie = 1, expirationDays = 1;
// var cookieName = "session_pageviews";
// var getCookie = Cookies.get(cookieName);

// // Under the Hood
// if (getCookie == null) {
//     Cookies.set(cookieName, initCookie, { expires: expirationDays });
//     console.log('Cookie set to value 1');
//     $( "#ic_video_ad" ).append( "<div id=\"IC_D_3x6\" style=\"margin:30px;\"></div>" );
// } else {
//     // if (getCookie >= initCookie && getCookie < maxCookieValue) {
//         // getCookie++;
//         Cookies.set(cookieName, getCookie, { expires: expirationDays });
//         console.log('Cookie incremented. New value is ' + getCookie);
//         $( "#ic_video_ad" ).append( "<div id=\"IC_D_3x6\" style=\"margin:30px;\"></div>" );
//     }
//     // else if (getCookie >= maxCookieValue && getCookie < 7) {
//         // getCookie++;
//         Cookies.set(cookieName, getCookie, { expires: expirationDays });
//         console.log('Cookie max allowed value reached. No video ads showing. New value is ' + getCookie);
//         // Cookies.remove(cookieName);
//         // // if cookie is equal with the number you've set, then do something
//         // // hide an element, delete the cookie etc...
//     }
//     // else if (getCookie >= 7) {
//         Cookies.remove(cookieName);
//         // // if cookie is equal with the number you've set, then do something
//         // // hide an element, delete the cookie etc...
//     }
// }

```

</script>

<script>

```

$(document).ready(function() {

    var user_data = '171.76.81.154';          var country_code = 'United States';
    $.post('https://www.macrotrends.net/assets/php/user_frequency_tracking.php', {user_ip: user_data, user_country: country_code});

    // Selects all of the text in the chart export window when clicked
    $(".modal_link").focus(function() {
        var $this = $(this);
        $this.select();
    });

```

```

        // Work around Chrome's little problem
        $this.mouseup(function() {
            // Prevent further mouseup intervention
            $this.unbind("mouseup");
            return false;
        });
    });

    $('[data-toggle="tooltip"]').tooltip();

    $('.statement_type_select').select2({
        theme: "classic",
        minimumResultsForSearch: 20
    });

    $('.frequency_select').select2({
        theme: "classic",
        minimumResultsForSearch: 20
    });

});

$( "#compareStocks" ).click(function() {

    window.location.href = '/stocks/stock-comparison?s=revenue&axis=single&comp=TSLA';

});

$( "#chartExport" ).click(function() {

    window.$('#smallWidthModal1').modal();

    //Turn off scroll bar for image export
    chart.chartScrollbarSettings.enabled = false;
    chart.validateNow();

    chart.export.capture({},function() {
        this.toPNG({},function(data) {
            // Download the image to the browser
            this.download( data, "image/png", "TSLA-revenue-2022-12-09-macrorends.png" );
        });
    });
}

```



```

    });

    //Turn scroll bar back on again
    chart.chartScrollbarSettings.enabled = true;
    chart.validateNow();

});

});

$( ".statement_type_select" ).change(function() {

    window.location.href = 'https://testing.macrotrends.net/assets/php/income_statement_testing.php?t=ZEV&type=' + this.value + '&freq=Q';

});

$( ".frequency_select" ).change(function() {

    window.location.href = '/assets/php/new_chart_page.php?t=ZEV&type=revenue&freq=' + this.value;

});

</script>

<!--<div class="modal" id="contribute_modal" tabindex="-1" role="dialog" aria-labelledby="exampleModalLabel" aria-hidden="false">
<div class="modal-dialog modal-lg">
<div class="modal-content">
<div class="modal-body" style="margin:20px 40px 20px 40px; text-align:left;font-size:18px;">

<div class="row">

<div class="col-xs-6">

<script src="https://donorbox.org/widget.js" paypalExpress="true"></script><iframe src="https://donorbox.org/embed/macrotrends-donations?hide_donation_meter=true" height="685px" width="100%" style="max-width:500px; min-width:310px; max-height:none!important" seamless="seamless" name="donorbox" frameborder="0" scrolling="no" allowpaymentrequest></iframe>

</div>

<div class="col-xs-6">

<div class="modal_title"><h1><strong>We Need Your Support!</strong></h1></div>

<p><strong>Macrotrends has been subscription-free since 2010 and we want to keep it that way.</strong></p>

<p>Our goal has always been to serve as an easily accessible, high quality source of investment research for both professionals and amateurs alike.</p>

<p>Any amount that you can contribute will help ensure we can keep the site completely free for many years to come.</p>

```

```
<p style="margin-top:20px;">Regards,</p>
<p>The Macrotrends Team</p>
```

```
</div>
```

```
</div>
```

```
</div>
```

```
    <div class="modal-footer" style="text-align:center;">
        <button type="button" class="btn btn-success" data-dismiss="modal">Maybe Next Time...</button>
    </div>
</div>
</div>
</div>
```

```
<script src="/ads.js" type="text/javascript"></script>
```

```
<script>
```

```
$(document).ready(function() {
```

```
    var botPattern = "(googlebot\\|Googlebot-Mobile|Googlebot-Image|Google favicon|Mediapartners-Google|bingbot|slurp|java|wget|curl|Commons-HttpClient|Python-urllib|libwww|httpunit|nutch|phpcraw|msnbot|jyxobot|FAST-WebCrawler|FAST Enterprise Crawler|biglotron|teoma|convera|seekbot|gigablast|exabot|ngbot|ia_archiver|GingerCrawler|webmon |httrack|webcrawler|grub.org|UsineNouvelleCrawler|antibot|netresearchserver|speedy|fluffy|bibnum.bnf|findlink|msrbot|panscient|yac ybot|AISearchBot|IOI|ips-agent|tagoobot|MJ12bot|dotbot|woriobot|yanga|buzzbot|mlbot|yandexbot|purebot|Linguee Bot|Voyager|CyberPatrol|voilabot|baiduspider|cit eseerxbot|spbot|twengabot|postrank|turnitinbot|scribobot|page2rss|sitebot|linkdex|Adidxbot|blekkobot|ezooms|dotbot|Mail.RU_Bot|discobot|heritrix|findthatfile|europarchive.org|NerdByNature.Bot|sistrix crawler|ahrefsbot|Aboundex|domaincrawler|wbsearchbot|summify|ccbot|edisterbot|seznambot|ec2linkfinder|gs1fbot|aihitbot|intelium_bot|facebookexternalhit|yeti|RetrevoPageAnalyzer|lb-spider|sogou|lssbot|careerbot|wotbox|wocbot|ichiro|DuckDuckBot|lssrocketcrawler|drupact|webcom panycrawler|acoonbot|openindexspider|gnam gnam spider|web-archive-net.com.bot|backlinkcrawler|coccoc|integromedb|content crawler spider|toplistbot|seokicks-ro bot|it2media-domain-crawler|ip-web-crawler.com|siteexplorer.info|elisabot|proximic|changedetection|blexbot|arabot|WeSEE:Search|niki-bot|CrystalSemanticsBot|ro gerbot|360Spider|psbot|InterfaxScanBot|Lipperhey SEO Service|CC Metadata Scaper|g00g1e.net|GrapeshotCrawler|urlappendbot|brainobot|fr-crawler|binlar|SimpleCra wler|Livelapbot|Twitterbot|cXensebot|smtbot|bnf.fr_bot|A6-Indexer|ADmantX|Facebot|Twitterbot|OrangeBot|memorybot|AdvBot|MegaIndex|SemanticScholarBot|ltx71|ner dybot|xovibot|BUBiNG|Qwantify|archive.org_bot|Applebot|TweetmemeBot|crawler4j|findxbot|SemrushBot|yoozBot|lipperhey|y!j-asr|Domain Re-Animator Bot|AddThis)";
```

```
    var re = new RegExp(botPattern, 'i');
```

```
    if (re.test(navigator.userAgent)) {
```

```
    } else {
```

```
        //Check to see whether they are running an ad blocker
        if(document.getElementById('12mORwMnaEkJXlxz')){
            var ad_blocker = 'N';
        } else {
            var ad_blocker = 'Y';
        }
    }
```

```
        $.post('https://api.ipstack.com/check?access_key=14fe63e83d5cfefa0b3d4cec498479ba&output=json&fields=ip,continent_name,country_name,region_name,city',
```

```

function(ip_data){
    $.post('https://www.macrotrends.net/assets/php/page_view_tracking.php', {ip: ip_data.ip,continent: ip_data.continent_name, country: ip_data.country_name, state: ip_data.region_name, city: ip_data.city, screen_width: screen.width, ads: ad_blocker, page_type: 'stock'},
        function(data){
            /*
            if(data % 20 === 0) {

                //$('#contribute_modal').modal();

            }
            */
        });

});

}

});

$.post('https://api.ipstack.com/check?access_key=14fe63e83d5cfefa0b3d4cec498479ba&output=json&fields=ip,continent_name,country_name,region_name,city',
function(ip_data){

    $(".contribute_user_id").val(ip_data.ip);

});

$(".donate_buttons").click(function() {

    var payment = $(this).attr("value");

    $.post('https://api.ipstack.com/check?access_key=14fe63e83d5cfefa0b3d4cec498479ba&output=json&fields=ip,continent_name,country_name,region_name,city',
        function(ip_data){

            $.post('https://www.macrotrends.net/assets/php/page_view_tracking.php', {ip: ip_data.ip, paid: payment});

        });

});

</script>

-->

<script type="text/javascript">
var clicky_site_ids = clicky_site_ids || [];
clicky_site_ids.push(100827248);
(function() {

```

```

var s = document.createElement('script');
s.type = 'text/javascript';
s.async = true;
s.src = '//static.getclicky.com/js';
( document.getElementsByTagName('head')[0] || document.getElementsByTagName('body')[0] ).appendChild( s );
})();
</script>
<noscript><p></p></noscript>

<!-- This site is converting visitors into subscribers and customers with OptinMonster - https://optinmonster.com -->
<!-- <script type="text/javascript" src="https://a.omappapi.com/app/js/api.min.js" data-account="6392" data-user="15772" async></script> -->
<!-- / OptinMonster -->

</body>

</html>

```

Parse the html data using `beautiful_soup` using parser i.e `html5lib` or `html.parser` .

```
In [11]: soup = BeautifulSoup(html_data, 'html.parser')
```

Using `BeautifulSoup` or the `read_html` function extract the table with `Tesla Revenue` and store it into a dataframe named `tesla_revenue` . The dataframe should have columns `Date` and `Revenue` .

► Step-by-step instructions

► [Click here if you need help locating the table](#)

```
In [12]: tesla_revenue = pd.DataFrame(columns=["Date", "Revenue"])
```

```
In [13]: read_html_pandas_data = pd.read_html(url)
```

```
In [14]: tesla_dataframe = read_html_pandas_data[0]

tesla_dataframe.head()
```

Out[14]:

| | Tesla Annual Revenue (Millions of US \$) | Tesla Annual Revenue (Millions of US \$).1 |
|---|--|--|
| 0 | 2021 | \$53,823 |
| 1 | 2020 | \$31,536 |
| 2 | 2019 | \$24,578 |
| 3 | 2018 | \$21,461 |
| 4 | 2017 | \$11,759 |

In [15]:

```
soup.find_all("tbody")[1]
```

Out[15]:

```
<tbody>
<tr>
<td style="text-align:center">2022-09-30</td>
<td style="text-align:center">$21,454</td>
</tr>
<tr>
<td style="text-align:center">2022-06-30</td>
<td style="text-align:center">$16,934</td>
</tr>
<tr>
<td style="text-align:center">2022-03-31</td>
<td style="text-align:center">$18,756</td>
</tr>
<tr>
<td style="text-align:center">2021-12-31</td>
<td style="text-align:center">$17,719</td>
</tr>
<tr>
<td style="text-align:center">2021-09-30</td>
<td style="text-align:center">$13,757</td>
</tr>
<tr>
<td style="text-align:center">2021-06-30</td>
<td style="text-align:center">$11,958</td>
</tr>
<tr>
<td style="text-align:center">2021-03-31</td>
<td style="text-align:center">$10,389</td>
</tr>
<tr>
<td style="text-align:center">2020-12-31</td>
<td style="text-align:center">$10,744</td>
</tr>
<tr>
<td style="text-align:center">2020-09-30</td>
<td style="text-align:center">$8,771</td>
</tr>
<tr>
<td style="text-align:center">2020-06-30</td>
<td style="text-align:center">$6,036</td>
</tr>
<tr>
<td style="text-align:center">2020-03-31</td>
<td style="text-align:center">$5,985</td>
</tr>
<tr>
<td style="text-align:center">2019-12-31</td>
<td style="text-align:center">$7,384</td>
</tr>
<tr>
<td style="text-align:center">2019-09-30</td>
```

```
<td style="text-align:center">$6,303</td>
</tr>
<tr>
<td style="text-align:center">2019-06-30</td>
<td style="text-align:center">$6,350</td>
</tr>
<tr>
<td style="text-align:center">2019-03-31</td>
<td style="text-align:center">$4,541</td>
</tr>
<tr>
<td style="text-align:center">2018-12-31</td>
<td style="text-align:center">$7,226</td>
</tr>
<tr>
<td style="text-align:center">2018-09-30</td>
<td style="text-align:center">$6,824</td>
</tr>
<tr>
<td style="text-align:center">2018-06-30</td>
<td style="text-align:center">$4,002</td>
</tr>
<tr>
<td style="text-align:center">2018-03-31</td>
<td style="text-align:center">$3,409</td>
</tr>
<tr>
<td style="text-align:center">2017-12-31</td>
<td style="text-align:center">$3,288</td>
</tr>
<tr>
<td style="text-align:center">2017-09-30</td>
<td style="text-align:center">$2,985</td>
</tr>
<tr>
<td style="text-align:center">2017-06-30</td>
<td style="text-align:center">$2,790</td>
</tr>
<tr>
<td style="text-align:center">2017-03-31</td>
<td style="text-align:center">$2,696</td>
</tr>
<tr>
<td style="text-align:center">2016-12-31</td>
<td style="text-align:center">$2,285</td>
</tr>
<tr>
<td style="text-align:center">2016-09-30</td>
<td style="text-align:center">$2,298</td>
</tr>
<tr>
```

```
<td style="text-align:center">2016-06-30</td>
<td style="text-align:center">$1,270</td>
</tr>
<tr>
<td style="text-align:center">2016-03-31</td>
<td style="text-align:center">$1,147</td>
</tr>
<tr>
<td style="text-align:center">2015-12-31</td>
<td style="text-align:center">$1,214</td>
</tr>
<tr>
<td style="text-align:center">2015-09-30</td>
<td style="text-align:center">$937</td>
</tr>
<tr>
<td style="text-align:center">2015-06-30</td>
<td style="text-align:center">$955</td>
</tr>
<tr>
<td style="text-align:center">2015-03-31</td>
<td style="text-align:center">$940</td>
</tr>
<tr>
<td style="text-align:center">2014-12-31</td>
<td style="text-align:center">$957</td>
</tr>
<tr>
<td style="text-align:center">2014-09-30</td>
<td style="text-align:center">$852</td>
</tr>
<tr>
<td style="text-align:center">2014-06-30</td>
<td style="text-align:center">$769</td>
</tr>
<tr>
<td style="text-align:center">2014-03-31</td>
<td style="text-align:center">$621</td>
</tr>
<tr>
<td style="text-align:center">2013-12-31</td>
<td style="text-align:center">$615</td>
</tr>
<tr>
<td style="text-align:center">2013-09-30</td>
<td style="text-align:center">$431</td>
</tr>
<tr>
<td style="text-align:center">2013-06-30</td>
<td style="text-align:center">$405</td>
</tr>
```



```
<tr>
<td style="text-align:center">2013-03-31</td>
<td style="text-align:center">$562</td>
</tr>
<tr>
<td style="text-align:center">2012-12-31</td>
<td style="text-align:center">$306</td>
</tr>
<tr>
<td style="text-align:center">2012-09-30</td>
<td style="text-align:center">$50</td>
</tr>
<tr>
<td style="text-align:center">2012-06-30</td>
<td style="text-align:center">$27</td>
</tr>
<tr>
<td style="text-align:center">2012-03-31</td>
<td style="text-align:center">$30</td>
</tr>
<tr>
<td style="text-align:center">2011-12-31</td>
<td style="text-align:center">$39</td>
</tr>
<tr>
<td style="text-align:center">2011-09-30</td>
<td style="text-align:center">$58</td>
</tr>
<tr>
<td style="text-align:center">2011-06-30</td>
<td style="text-align:center">$58</td>
</tr>
<tr>
<td style="text-align:center">2011-03-31</td>
<td style="text-align:center">$49</td>
</tr>
<tr>
<td style="text-align:center">2010-12-31</td>
<td style="text-align:center">$36</td>
</tr>
<tr>
<td style="text-align:center">2010-09-30</td>
<td style="text-align:center">$31</td>
</tr>
<tr>
<td style="text-align:center">2010-06-30</td>
<td style="text-align:center">$28</td>
</tr>
<tr>
<td style="text-align:center">2010-03-31</td>
<td style="text-align:center">$21</td>
```

```

</tr>
<tr>
<td style="text-align:center">2009-12-31</td>
<td style="text-align:center"></td>
</tr>
<tr>
<td style="text-align:center">2009-09-30</td>
<td style="text-align:center">$46</td>
</tr>
<tr>
<td style="text-align:center">2009-06-30</td>
<td style="text-align:center">$27</td>
</tr>
</tbody>

```

```

In [16]: tesla_revenue = pd.DataFrame(columns=["Date", "Revenue"])

table_body = soup.find_all("tbody")[1]

for row in table_body.find_all("tr"):
    col = row.find_all("td")
    date = col[0].text
    revenue = col[1].text

    tesla_revenue = pd.concat([tesla_revenue, pd.DataFrame({"Date": [date], "Revenue": [revenue]}), ignore_index=True)

```

```

In [17]: tesla_revenue.head()

```

```

Out[17]:

```

	Date	Revenue
0	2022-09-30	\$21,454
1	2022-06-30	\$16,934
2	2022-03-31	\$18,756
3	2021-12-31	\$17,719
4	2021-09-30	\$13,757

Execute the following line to remove the comma and dollar sign from the Revenue column.

```

In [18]: tesla_revenue["Revenue"] = tesla_revenue["Revenue"].str.replace(',', '\$', "")

```

```

In [19]: tesla_revenue["Revenue"] = tesla_revenue["Revenue"].str.replace('$', "")

```

```

In [20]: tesla_revenue["Revenue"] = tesla_revenue["Revenue"].str.replace('.', '')

```

Execute the following lines to remove an null or empty strings in the Revenue column.

In [21]: `tesla_revenue.dropna(inplace=True)`

```
tesla_revenue = tesla_revenue[tesla_revenue['Revenue'] != ""]
```

Display the last 5 row of the `tesla_revenue` dataframe using the `tail` function. Take a screenshot of the results.

In [22]: `tesla_revenue`

Out[22]:

	Date	Revenue
0	2022-09-30	21454
1	2022-06-30	16934
2	2022-03-31	18756
3	2021-12-31	17719
4	2021-09-30	13757
5	2021-06-30	11958
6	2021-03-31	10389
7	2020-12-31	10744
8	2020-09-30	8771
9	2020-06-30	6036
10	2020-03-31	5985
11	2019-12-31	7384
12	2019-09-30	6303
13	2019-06-30	6350
14	2019-03-31	4541
15	2018-12-31	7226
16	2018-09-30	6824
17	2018-06-30	4002
18	2018-03-31	3409
19	2017-12-31	3288
20	2017-09-30	2985
21	2017-06-30	2790
22	2017-03-31	2696
23	2016-12-31	2285
24	2016-09-30	2298
25	2016-06-30	1270
26	2016-03-31	1147
27	2015-12-31	1214

	Date	Revenue
28	2015-09-30	937
29	2015-06-30	955
30	2015-03-31	940
31	2014-12-31	957
32	2014-09-30	852
33	2014-06-30	769
34	2014-03-31	621
35	2013-12-31	615
36	2013-09-30	431
37	2013-06-30	405
38	2013-03-31	562
39	2012-12-31	306
40	2012-09-30	50
41	2012-06-30	27
42	2012-03-31	30
43	2011-12-31	39
44	2011-09-30	58
45	2011-06-30	58
46	2011-03-31	49
47	2010-12-31	36
48	2010-09-30	31
49	2010-06-30	28
50	2010-03-31	21
52	2009-09-30	46
53	2009-06-30	27

```
In [23]: tesla_revenue["Revenue"] = tesla_revenue["Revenue"].astype(float)
```

```
In [24]: tesla_revenue.tail()
```

Out[24]:

	Date	Revenue
48	2010-09-30	31.0
49	2010-06-30	28.0
50	2010-03-31	21.0
52	2009-09-30	46.0
53	2009-06-30	27.0

Question 3: Use yfinance to Extract Stock Data

Using the `Ticker` function enter the ticker symbol of the stock we want to extract data on to create a ticker object. The stock is GameStop and its ticker symbol is `GME`.

```
In [25]: gme = yf.Ticker("GME")
```

Using the ticker object and the function `history` extract stock information and save it in a dataframe named `gme_data`. Set the `period` parameter to `"max"` so we get information for the maximum amount of time.

```
In [26]: gme_data = gme.history(period="max")
```

Reset the index using the `reset_index(inplace=True)` function on the `gme_data` DataFrame and display the first five rows of the `gme_data` dataframe using the `head` function. Take a screenshot of the results and code from the beginning of Question 3 to the results below.

```
In [27]: gme_data.reset_index(inplace=True)
```

```
In [28]: gme_data.head()
```

Out[28]:

	Date	Open	High	Low	Close	Volume	Dividends	Stock Splits
0	2002-02-13 00:00:00-05:00	1.620128	1.693350	1.603296	1.691666	76216000	0.0	0.0
1	2002-02-14 00:00:00-05:00	1.712707	1.716074	1.670626	1.683250	11021600	0.0	0.0
2	2002-02-15 00:00:00-05:00	1.683250	1.687458	1.658001	1.674834	8389600	0.0	0.0
3	2002-02-19 00:00:00-05:00	1.666418	1.666418	1.578047	1.607504	7410400	0.0	0.0
4	2002-02-20 00:00:00-05:00	1.615921	1.662210	1.603296	1.662210	6892800	0.0	0.0

Question 4: Use Webscraping to Extract GME Revenue Data

Use the `requests` library to download the webpage <https://cf-courses-data.s3.us.cloud-object-storage.appdomain.cloud/IBMDeveloperSkillsNetwork-PY0220EN-SkillsNetwork/labs/project/stock.html>. Save the text of the response as a variable named `html_data_2`.

```
In [29]: url2 = "https://cf-courses-data.s3.us.cloud-object-storage.appdomain.cloud/IBMDeveloperSkillsNetwork-PY0220EN-SkillsNetwork/labs/project/stock.html"
html_data_2 = requests.get(url2).text
print(html_data_2)
```

```

<!DOCTYPE html>
<!-- saved from url=(0105)https://web.archive.org/web/20200814131437/https://www.macrotrends.net/stocks/charts/GME/gamestop/revenue -->
<html class=" js flexbox canvas canvastext webgl no-touch geolocation postmessage websqldatabase indexeddb hashchange history draganddrop websockets rgba hsla multiplebgs backgroundsize borderimage borderradius boxshadow textshadow opacity cssanimations csscolumns cssgradients cssreflections csstransforms csstransfo rms3d csstransitions fontface generatedcontent video audio localstorage sessionstorage webworkers no-applicationcache svg inlinesvg smil svgclippaths" style =""><!--<![endif]--><head><meta http-equiv="Content-Type" content="text/html; charset=UTF-8"><script type="text/javascript" async="" src="./GameStop Revenue 2 006-2020 _ GME _ MacroTrends_files/analytics.js.download"></script><script async="" type="text/javascript" src="./GameStop Revenue 2006-2020 _ GME _ MacroTren ds_files/gpt.js.download"></script><script async="" src="./GameStop Revenue 2006-2020 _ GME _ MacroTrends_files/analytics.js(1).download"></script><script asy nc="" src="./GameStop Revenue 2006-2020 _ GME _ MacroTrends_files/analytics.js(1).download"></script><script src="./GameStop Revenue 2006-2020 _ GME _ MacroTr ends_files/analytics.js(2).download" type="text/javascript"></script>
<script type="text/javascript">window.addEventListener('DOMContentLoaded',function(){var v=archive_analytics.values;v.service='wb';v.server_name='wwwb-app201. us.archive.org';v.server_ms=286;archive_analytics.send_pageview({});});</script>
<script type="text/javascript" src="./GameStop Revenue 2006-2020 _ GME _ MacroTrends_files/bundle-playback.js.download" charset="utf-8"></script>
<script type="text/javascript" src="./GameStop Revenue 2006-2020 _ GME _ MacroTrends_files/wombat.js.download" charset="utf-8"></script>
<script type="text/javascript">
  __wm.init("https://web.archive.org/web");
  __wm.wombat("https://www.macrotrends.net/stocks/charts/GME/gamestop/revenue","20200814131437","https://web.archive.org/","web","/_static/",
    "1597410877");
</script>
<link rel="stylesheet" type="text/css" href="./GameStop Revenue 2006-2020 _ GME _ MacroTrends_files/banner-styles.css">
<link rel="stylesheet" type="text/css" href="./GameStop Revenue 2006-2020 _ GME _ MacroTrends_files/iconochive.css">
<!-- End Wayback Rewrite JS Include -->

  <meta http-equiv="X-UA-Compatible" content="IE=edge,chrome=1">
    <link rel="canonical" href="https://web.archive.org/web/20200814131437/https://www.macrotrends.net/stocks/charts/GME/gamestop/revenue">
    <title>GameStop Revenue 2006-2020 | GME | MacroTrends</title>
    <meta name="description" content="GameStop revenue from 2006 to 2020. Revenue can be defined as the amount of money a company receives from it s customers in exchange for the sales of goods or services. Revenue is the top line item on an income statement from which all costs and expenses are subtrac ted to arrive at net income.">
    <meta name="robots" content="">

    <link rel="shortcut icon" href="https://web.archive.org/web/20200814131437im_/https://www.macrotrends.net/assets/images/icons/FAVICON/macro-tr ends_favicon.ico" type="image/x-icon">

    <meta name="msvalidate.01" content="1228954C688F5907894001CD8E5E624B">
    <meta name="google-site-verification" content="6MnD_3iDtAP1ZyoGK1YMyVIVck4r5Ws80I9xD3ue4_A">

    <!-- Load in Roboto Font -->
    <link rel="stylesheet" href="./GameStop Revenue 2006-2020 _ GME _ MacroTrends_files/css">

    <!-- Bootstrap -->
    <link rel="stylesheet" href="./GameStop Revenue 2006-2020 _ GME _ MacroTrends_files/bootstrap.min.css"> <!--for Bootstrap CDN version-->
    <link rel="stylesheet" href="./GameStop Revenue 2006-2020 _ GME _ MacroTrends_files/bootstrap-theme.min.css">

    <!-- Font Awesome -->
    <link rel="stylesheet" href="./GameStop Revenue 2006-2020 _ GME _ MacroTrends_files/font-awesome.min.css"> <!--for Font Awesome CDN version-->

    <!-- JQuery, Bootstrap and Menu Javascript -->
    <script src="./GameStop Revenue 2006-2020 _ GME _ MacroTrends_files/jquery-1.12.4.min.js.download" integrity="" crossorigin="anonymous"></scri pt>

```


ript>

```
<script src="./GameStop Revenue 2006-2020 _ GME _ MacroTrends_files/bootstrap.min.js.download"></script>
```

```
<!-- Modernizr for cross-browser support -->
```

```
<script type="text/javascript" src="./GameStop Revenue 2006-2020 _ GME _ MacroTrends_files/modernizr-2.6.2-respond-1.1.0.min.js.download"></sc
```

```
<!-- Latest compiled and minified CSS -->
```

```
<link rel="stylesheet" href="./GameStop Revenue 2006-2020 _ GME _ MacroTrends_files/fuelux.min.css">
```

```
<!-- Latest compiled and minified JavaScript -->
```

```
<script src="./GameStop Revenue 2006-2020 _ GME _ MacroTrends_files/fuelux.min.js.download"></script>
```

```
<!-- Twitter Card data -->
```

```
<meta name="twitter:card" content="summary_large_image">
```

```
<meta name="twitter:site" content="@tmacrorends">
```

```
<meta name="twitter:title" content="GameStop Revenue 2006-2020 | GME">
```

```
<meta name="twitter:description" content="GameStop revenue from 2006 to 2020. Revenue can be defined as the amount of money a company receive  
es from its customers in exchange for the sales of goods or services. Revenue is the top line item on an income statement from which all costs and expenses a  
re subtracted to arrive at net income.">
```

```
<!-- Open Graph data -->
```

```
<meta property="og:url" content="https://web.archive.org/web/20200814131437/https://www.macrotrends.net/stocks/charts/GME/gamestop/revenue">
```

```
<meta property="og:title" content="GameStop Revenue 2006-2020 | GME">
```

```
<meta property="og:description" content="GameStop revenue from 2006 to 2020. Revenue can be defined as the amount of money a company receive  
s from its customers in exchange for the sales of goods or services. Revenue is the top line item on an income statement from which all costs and expenses ar  
e subtracted to arrive at net income.">
```

```
<!-- JQXGRID STYLES AND JAVASCRIPT -->
```

```
<link rel="stylesheet" href="./GameStop Revenue 2006-2020 _ GME _ MacroTrends_files/jqx.base.css" type="text/css">
```

```
<link rel="stylesheet" href="./GameStop Revenue 2006-2020 _ GME _ MacroTrends_files/jqx.bootstrap.css" type="text/css">
```

```
<!-- LOAD THESE SCRIPTS EARLY SO THE TICKER INPUT FIELD IS STYLED INSTANTLY -->
```

```
<script type="text/javascript" src="./GameStop Revenue 2006-2020 _ GME _ MacroTrends_files/jqxc.js.download"></script>
```

```
<script type="text/javascript" src="./GameStop Revenue 2006-2020 _ GME _ MacroTrends_files/jqxdata.js.download"></script>
```

```
<script type="text/javascript" src="./GameStop Revenue 2006-2020 _ GME _ MacroTrends_files/jqxinput.js.download"></script>
```

```
<!-- Styling for search box -->
```

```
<link rel="stylesheet" type="text/css" href="./GameStop Revenue 2006-2020 _ GME _ MacroTrends_files/jquery.typeahead_pages.css">
```

```
<!-- Search box javascript -->
```

```
<script src="./GameStop Revenue 2006-2020 _ GME _ MacroTrends_files/jquery.typeahead.min.js.download"></script>
```

```
<link href="./GameStop Revenue 2006-2020 _ GME _ MacroTrends_files/select2.min.css" rel="stylesheet">
```

```
<script src="./GameStop Revenue 2006-2020 _ GME _ MacroTrends_files/select2.min.js.download"></script>
```

```
<!-- ToolTips -->
```

```
<script src="./GameStop Revenue 2006-2020 _ GME _ MacroTrends_files/tipped.js.download"></script>
```

```
<link rel="stylesheet" href="./GameStop Revenue 2006-2020 _ GME _ MacroTrends_files/tipped.css">
```

```

<script async="" src="./GameStop Revenue 2006-2020 _ GME _ MacroTrends_files/uat.js.download"></script>
<script type="text/javascript">
    InvestingChannelQueue = window.InvestingChannelQueue || [];
    var ic_page;
    InvestingChannelQueue.push(function() {ic_page = InvestingChannel.UAT.Run("df17ac1e-cc7f-11e8-82a5-0abbb61c4a6a");});
</script>

<!-- Global site tag (gtag.js) - Google Analytics -->
<script async="" src="./GameStop Revenue 2006-2020 _ GME _ MacroTrends_files/js"></script>
<script>
    window.dataLayer = window.dataLayer || [];
    function gtag(){dataLayer.push(arguments);}
    gtag('js', new Date());

    gtag('config', 'UA-62099500-1');
</script>

<!-- Amcharts Files -->
<script src="./GameStop Revenue 2006-2020 _ GME _ MacroTrends_files/amcharts.js.download" type="text/javascript"></script>
<script src="./GameStop Revenue 2006-2020 _ GME _ MacroTrends_files/serial.js.download" type="text/javascript"></script>
<script src="./GameStop Revenue 2006-2020 _ GME _ MacroTrends_files/light.js.download" type="text/javascript"></script>
<script src="./GameStop Revenue 2006-2020 _ GME _ MacroTrends_files/amstock.js.download" type="text/javascript"></script>
<script type="text/javascript" src="./GameStop Revenue 2006-2020 _ GME _ MacroTrends_files/export.min.js.download"></script>
<script type="text/javascript" src="./GameStop Revenue 2006-2020 _ GME _ MacroTrends_files/fabric.min.js.download"></script>
<script type="text/javascript" src="./GameStop Revenue 2006-2020 _ GME _ MacroTrends_files/FileSaver.js.download"></script>
<link rel="stylesheet" href="./GameStop Revenue 2006-2020 _ GME _ MacroTrends_files/export.css" type="text/css" media="all">

<!--<script>
    (function(i,s,o,g,r,a,m){i['GoogleAnalyticsObject']=r;i[r]=i[r]||function(){
    (i[r].q=i[r].q||[]).push(arguments)},i[r].l=1*new Date();a=s.createElement(o),
    m=s.getElementsByTagName(o)[0];a.async=1;a.src=g;m.parentNode.insertBefore(a,m)
    })(window,document,'script','//www.google-analytics.com/analytics.js','ga');

    ga('create', 'UA-62099500-1', 'auto');
    ga('send', 'pageview');

    //Send one event to GA at 30 seconds to control bounce rate
    setTimeout("ga('send','event','Engaged User','30 Second Engagement')",30000);

    //This code sends events to ga every 30 seconds when the window is in focus
    var count = 0;
    var myInterval;

    // Active

```

```

window.addEventListener('load', startTimer);
window.addEventListener('focus', startTimer);

// Inactive
window.addEventListener('blur', stopTimer);

function timerHandler() {
    count++;

    if(count % 60 == 0 && count <= 1800) {

        var interval = (count/60);
        interval = interval.toFixed(0);

        var action = interval + " Minute Engagement";

        ga('send','event','Engaged User',action);

    }

}

// Start timer
function startTimer() {
myInterval = window.setInterval(timerHandler, 1000);
}

// Stop timer
function stopTimer() {
window.clearInterval(myInterval);
}

```

</script>-->

<style>

```

#style-1::-webkit-scrollbar-track
{
    -webkit-box-shadow: inset 0 0 6px rgba(0,0,0,0.3);
    border-radius: 3px;
    background-color: #F5F5F5;
}

```

```

#style-1::-webkit-scrollbar
{
    width: 18px;
    background-color: #F5F5F5;
}

```

```
#style-1::-webkit-scrollbar-thumb
{
    border-radius: 3px;
    -webkit-box-shadow: inset 0 0 6px rgba(0,0,0,.3);
    background-color: #5B9BD5;
}
```

```
html {
    width:100%;
    position: relative;
    min-height: 100%;
}
```

```
body {

    width:100%;

    /* Margin bottom by footer height */
    margin-bottom: 80px;
    color: #444;
    background-color:#fff;
    font-family: 'Roboto', sans-serif;
    font-size:14px;
}
```

```
.header_content_container {

    min-width: 1250px;
    padding: 0px;
}
```

```
.main_content_container {

    min-width: 1366px;
    max-width: 1366px;
    padding: 0px 30px 100px 30px;
}
```

```
.sub_main_content_container {

}
```

```
#left_sidebar {
```

```
width: 180px;
float:left;
height:3080px;

}

#main_content {

    padding:0px 20px 0px 0px;
    width:826px;
    float:left;

}

#right_sidebar {

    width: 300px;
    float:left;
    height:3080px;

}

#sticky_ad_left {

    position: -webkit-sticky;
    position: sticky;
    top: 30px;

}

#sticky_ad_right {

    position: -webkit-sticky;
    position: sticky;
    top: 30px;

}

.footer {
    position: absolute;
    bottom: 0;
    width: 100%;
    /* Set the fixed height of the footer here */
    height: 100px;
    margin-top: 10px;
```

```
padding: 30px 20px 20px 20px;
color:#fff !important;
background-color:#444;
text-align: center;
font-size:16px;
}

.footer a {
color:#fff !important;
}

.ticker_search_box {

background-color:#F5F5F5;
border: 1px solid #E0E0E0;
border-bottom:none;
padding:10px 30px 10px 10px;
margin:0px 0px 0px 0px;
text-align:center;

}

.related_tickers {

width:100%;
background-color:#F5F5F5;
border: 1px solid #E0E0E0;
border-top: 0px;
padding:3px 30px 3px 10px;
margin:0px 0px 0px 0px;
text-align:center;

}

.statement_type_select {

width:100%;
height:28px;

}

.frequency_select {

width:100%;
height:28px;
font-weight:600;

}

.select2 {
```

```
        text-align:left;
        font-weight:600;

    }

#jqxInput {

        width:100%;
        height:28px;

    }


.header__parent_container {

        width:100%;
        height:50px;
        padding:15px 0px 10px -20px;
        margin:0px 0px 0px 0px;
        background-color:#444;

    }

.header_container {

        width:100%;
        height:50px;
        padding:15px 0px 10px -20px;
        margin:0px 0px 0px 0px;
        background-color:#444;

    }

.header_logo {

        padding-top:10px;
        margin-left:50px;

    }

.menu_parent_container {

        width:100%;
        height:34px;
        font-size:16px;
        padding:15px 0px 10px -20px;
        margin:0px 0px 0px 0px;
        background-color:#0089de;

    }
```

```
.menu_container {  
  
    width:1280px;  
    height:34px;  
    font-size:16px;  
    padding:11px 0px 0px -20px;  
    margin: 0 auto;  
    background-color:#0089de;  
    z-index:1000;  
}  
  
.menu_item {  
  
    height:34px;  
    float:left;  
    font-size:14px;  
    font-weight:bold;  
    color:#fff;  
    text-align:center;  
    padding:7px 16px 0px 16px;  
  
}  
  
.menu_item:hover  
{  
    background-color:#32a0e4;  
    cursor: pointer;  
}  
  
.menu_item a  
{  
    color:#fff;  
    cursor: pointer;  
}  
  
.menu_item a:hover  
{  
    text-decoration:none;  
    cursor: pointer;  
}  
  
.leaderboard_ad {  
  
    margin-top:20px;  
    margin-bottom:20px;  
    text-align:center;  
    min-height:100px;  
  
}
```



```
#filter_result_count {

    width:100%;
    text-align:center;
    font-size:24px;
    font-weight:bold;
    padding:10px 15px;
    background-color:#efefef;
    border: 1px solid #dfdfff;
    margin:20px;

}

select {
    color: #444;
    background-color: #FFF;
    border: 1px solid #AAA;
    border-radius: 4px;
    box-sizing: border-box;
    cursor: pointer;
    display: block;
    height:40px;
    line-height: 40px;
}

.historical_data_table {
    table-layout: fixed;
    margin:20px;
}

.historical_data_table tbody tr td {

    padding:6px;
    vertical-align: middle !important;

}

.descriptors {

    text-align:center;
    font-size:14px;
    padding:15px;

}

.td_metric_name {

    width:110px;
    padding-top:17px;
```

```
}

.metric_link {

    font-size:14px;
    font-weight:bold;

}

.help_icon {

    width:15px;
    height:18px;
    padding-bottom:3px;

}

.td_min_value {

    width:75px;
    text-align:center;
    font-size:13px;

}

.td_max_value {

    width:75px;
    text-align:center;
    font-size:13px;

}

#myCombobox .form-control {

    background-color: #99d5ff;

}

.dropdown-toggle {

    height:24px;
    padding-top:0px;
    padding-left:7px;
    width:24px;

}

.dropdown-menu-right {
```

```
        min-width:75px;
        font-size:13px;
    }

    .form-control {

        font-size:12px;
        padding:5px 10px;
        height:24px;

    }

    #myPills1 {

        margin:0px 15px 10px 0px;

    }

    #jqxgrid {

        border-radius:0px;

    }

    .jqx-widget-header {

        font-family: 'Roboto', sans-serif;
        font-size:13px;

    }

    .jqx-item {

        font-family: 'Roboto', sans-serif;
        font-size: 13px;

    }

    .jqx-widget-content {

        border-color: #E0E0E0;

    }

    #jqxgrid .jqx-grid-cell {

        border-color: #E0E0E0;
```

```
}

#jqxgrid .jqx-grid-cell-pinned {

    border-color: #E0E0E0;
    background-color: #F5F5F5;

}

#jqxgrid .jqx-grid-column-header {

    border-color: #E0E0E0;
    background-color: #F5F5F5;

}

.clear_zero {

    height:0px;

}


/* Styles for Popup Charts */

.tpd-size-large {

    margin:0px;
    padding: 0px;

}

.popup_window_wrapper {

    margin:15px;

}

.popup_stock_name {

    font-size:16px;
    font-weight:bold;
    margin:5px;

}

.popup_stock_attributes {

    font-size:13px;
    font-weight:bold;
    margin:5px;
```

```
}

.popup_stock_description {

    font-size:12px;
    margin:5px;

}

.jqx-input {

    font-size:14px;

}

.jqx-menu-item {

    font-size:14px;

}

.jqx-input {

    padding:5px 10px;

}

.nav-tabs {
    border: 1px solid #E0E0E0;
    background-color:#F5F5F5;
    padding: 3px 5px 0px 5px;
    margin: 0px 0px 10px 0px;
}

.nav-tabs>li>a {
    font-size:13px;
    padding:7px 12px;
    font-weight:600;
    margin-right: 0px;
    line-height: 1.42857143;
    border: 0px;
    border-radius: 0px 0px 0 0;
    background-color:#F5F5F5;

}

.nav-tabs>li>a .active {
    margin-right: 0px;
    line-height: 1.42857143;
    border: 1px solid #E0E0E0;
```

```
        border-radius: 0px 0px 0 0;
        background-color:#F5F5F5;

    }

    .nav-tabs>li>a:hover {
        background-color: #F5F5F5;
        text-decoration: underline;

    }

    .donate_buttons {

        margin-left:20px;

    }

    .modal-body {

        margin:10px 40px 20px 40px;
        text-align:left;
        font-size:18px;

    }

    .modal-body li {

        margin-top:20px;
        font-size:14px;

    }

    .modal_title {

        text-align:center;
        margin-bottom:30px;

    }

    .modal-body th{

        margin-left:10px;
        font-size:14px;

    }

    .modal-body td {

        color: #337ab7;
        margin-left:10px;
```

```

        font-size:14px;
    }

    .modal_button {

        margin-top:50px;
        text-align:center;
        font-size:16px;

    }

```

```

</style>

```

```

<script type="text/javascript" async="" src="./GameStop Revenue 2006-2020 _ GME _ MacroTrends_files/js(1)"></script><style type="text/css">@-webkit-keyframes
bounce{0%,20%,50%,80%,to{-webkit-transform:translateY(0);transform:translateY(0)}40%{-webkit-transform:translateY(-30px);transform:translateY(-30px)}60%{-webk
it-transform:translateY(-15px);transform:translateY(-15px)}}@keyframes bounce{0%,20%,50%,80%,to{-webkit-transform:translateY(0);transform:translateY(0)}40%{-w
ebkit-transform:translateY(-30px);transform:translateY(-30px)}60%{-webkit-transform:translateY(-15px);transform:translateY(-15px)}}.om-animation-bounce{-webki
t-animation-duration:1s;animation-duration:1s;-webkit-animation-fill-mode:both;animation-fill-mode:both;-webkit-animation-name:bounce;animation-name:bounce}@-
webkit-keyframes bounceIn{0%{opacity:0;-webkit-transform:scale(.3);transform:scale(.3)}50%{opacity:1;-webkit-transform:scale(1.05);transform:scale(1.05)}70%{-
webkit-transform:scale(.9);transform:scale(.9)}to{opacity:1;-webkit-transform:scale(1);transform:scale(1)}}@keyframes bounceIn{0%{opacity:0;-webkit-transform:
scale(.3);transform:scale(.3)}50%{opacity:1;-webkit-transform:scale(1.05);transform:scale(1.05)}70%{-webkit-transform:scale(.9);transform:scale(.9)}to{opacit
y:1;-webkit-transform:scale(1);transform:scale(1)}}.om-animation-bounce-in{-webkit-animation-duration:1s;animation-duration:1s;-webkit-animation-name:bounceI
n;animation-name:bounceIn}@-webkit-keyframes bounceInDown{0%{opacity:0;-webkit-transform:translateY(-2000px);transform:translateY(-2000px)}60%{opacity:1;-webk
it-transform:translateY(30px);transform:translateY(30px)}80%{-webkit-transform:translateY(-10px);transform:translateY(-10px)}to{-webkit-transform:translateY
(0);transform:translateY(0)}}@keyframes bounceInDown{0%{opacity:0;-webkit-transform:translateY(-2000px);transform:translateY(-2000px)}60%{opacity:1;-webkit-tr
ansform:translateY(30px);transform:translateY(30px)}80%{-webkit-transform:translateY(-10px);transform:translateY(-10px)}to{-webkit-transform:translateY(0);tra
nsform:translateY(0)}}.om-animation-bounce-in-down{-webkit-animation-duration:1s;animation-duration:1s;-webkit-animation-name:bounceInDown;animation-name:boun
ceInDown}@-webkit-keyframes bounceInLeft{0%{opacity:0;-webkit-transform:translateX(-2000px);transform:translateX(-2000px)}60%{opacity:1;-webkit-transform:tran
slateX(30px);transform:translateX(30px)}80%{-webkit-transform:translateX(-10px);transform:translateX(-10px)}to{-webkit-transform:translateX(0);transform:trans
lateX(0)}}@keyframes bounceInLeft{0%{opacity:0;-webkit-transform:translateX(-2000px);transform:translateX(-2000px)}60%{opacity:1;-webkit-transform:translateX
(30px);transform:translateX(30px)}80%{-webkit-transform:translateX(-10px);transform:translateX(-10px)}to{-webkit-transform:translateX(0);transform:translateX
(0)}}.om-animation-bounce-in-left{-webkit-animation-duration:1s;animation-duration:1s;-webkit-animation-name:bounceInLeft;animation-name:bounceInLeft}@-webkit
-keyframes bounceInRight{0%{opacity:0;-webkit-transform:translateX(2000px);transform:translateX(2000px)}60%{opacity:1;-webkit-transform:translateX(-30px);tran
sform:translateX(-30px)}80%{-webkit-transform:translateX(10px);transform:translateX(10px)}to{-webkit-transform:translateX(0);transform:translateX(0)}}@keyfram
es bounceInRight{0%{opacity:0;-webkit-transform:translateX(2000px);transform:translateX(2000px)}60%{opacity:1;-webkit-transform:translateX(-30px);transform:tr
anslateX(-30px)}80%{-webkit-transform:translateX(10px);transform:translateX(10px)}to{-webkit-transform:translateX(0);transform:translateX(0)}}.om-animation-bo
unce-in-right{-webkit-animation-duration:1s;animation-duration:1s;-webkit-animation-name:bounceInRight;animation-name:bounceInRight}@-webkit-keyframes bounceI
nUp{0%{opacity:0;-webkit-transform:translateY(2000px);transform:translateY(2000px)}60%{opacity:1;-webkit-transform:translateY(-30px);transform:translateY(-30p
x)}80%{-webkit-transform:translateY(10px);transform:translateY(10px)}to{-webkit-transform:translateY(0);transform:translateY(0)}}@keyframes bounceInUp{0%{opac
ity:0;-webkit-transform:translateY(2000px);transform:translateY(2000px)}60%{opacity:1;-webkit-transform:translateY(-30px);transform:translateY(-30px)}80%{-web
kit-transform:translateY(10px);transform:translateY(10px)}to{-webkit-transform:translateY(0);transform:translateY(0)}}.om-animation-bounce-in-up{-webkit-anima
tion-duration:1s;animation-duration:1s;-webkit-animation-name:bounceInUp;animation-name:bounceInUp}@-webkit-keyframes flash{0%,50%,to{opacity:1}25%,75%{opacit
y:0}}@keyframes flash{0%,50%,to{opacity:1}25%,75%{opacity:0}}.om-animation-flash{-webkit-animation-duration:1s;animation-duration:1s;-webkit-animation-fill-mo
de:both;animation-fill-mode:both;-webkit-animation-name:flash;animation-name:flash}@-webkit-keyframes flip{0%{-webkit-transform:perspective(800px) translateZ
(0) rotateY(0) scale(1);transform:perspective(800px) translateZ(0) rotateY(0) scale(1);-webkit-animation-timing-function:ease-out;animation-timing-function:ea
se-out}40%{-webkit-transform:perspective(800px) translateZ(150px) rotateY(170deg) scale(1);transform:perspective(800px) translateZ(150px) rotateY(170deg) scal
e(1);-webkit-animation-timing-function:ease-out;animation-timing-function:ease-out}50%{-webkit-transform:perspective(800px) translateZ(150px) rotateY(190deg) scal
e(1);transform:perspective(800px) translateZ(150px) rotateY(190deg) scale(1);-webkit-animation-timing-function:ease-in;animation-timing-function:ease-in}8
0%{-webkit-transform:perspective(800px) translateZ(0) rotateY(1turn) scale(.95);transform:perspective(800px) translateZ(0) rotateY(1turn) scale(.95);-webkit-a

```

animation-timing-function:ease-in;-webkit-animation-timing-function:ease-in}to{-webkit-transform:perspective(800px) translateZ(0) rotateY(1turn) scale(1);transform:perspective(800px) translateZ(0) rotateY(1turn) scale(1);-webkit-animation-timing-function:ease-in;animation-timing-function:ease-in}}@keyframes flip{0%{-webkit-transform:perspective(800px) translateZ(0) rotateY(0) scale(1);transform:perspective(800px) translateZ(0) rotateY(0) scale(1);-webkit-animation-timing-function:ease-out;animation-timing-function:ease-out}40%{-webkit-transform:perspective(800px) translateZ(150px) rotateY(170deg) scale(1);transform:perspective(800px) translateZ(150px) rotateY(170deg) scale(1);-webkit-animation-timing-function:ease-out;animation-timing-function:ease-out}50%{-webkit-transform:perspective(800px) translateZ(150px) rotateY(190deg) scale(1);transform:perspective(800px) translateZ(150px) rotateY(190deg) scale(1);-webkit-animation-timing-function:ease-in;animation-timing-function:ease-in}80%{-webkit-transform:perspective(800px) translateZ(0) rotateY(1turn) scale(.95);transform:perspective(800px) translateZ(0) rotateY(1turn) scale(.95);-webkit-animation-timing-function:ease-in;animation-timing-function:ease-in}to{-webkit-transform:perspective(800px) translateZ(0) rotateY(1turn) scale(1);transform:perspective(800px) translateZ(0) rotateY(1turn) scale(1);-webkit-animation-timing-function:ease-in;animation-timing-function:ease-in}}.om-animation-flip{-webkit-animation-duration:1s;animation-duration:1s;-webkit-backface-visibility:visible;backface-visibility:visible;-webkit-animation-name:flip;animation-name:flip}@-webkit-keyframes flipInX{0%{-webkit-transform:perspective(800px) rotateX(90deg);transform:perspective(800px) rotateX(90deg);opacity:0}40%{-webkit-transform:perspective(800px) rotateX(-10deg);transform:perspective(800px) rotateX(-10deg)}70%{-webkit-transform:perspective(800px) rotateX(10deg);transform:perspective(800px) rotateX(10deg)}to{-webkit-transform:perspective(800px) rotateX(0deg);transform:perspective(800px) rotateX(0deg);opacity:1}}@keyframes flipInX{0%{-webkit-transform:perspective(800px) rotateX(90deg);transform:perspective(800px) rotateX(90deg);opacity:0}40%{-webkit-transform:perspective(800px) rotateX(-10deg);transform:perspective(800px) rotateX(-10deg)}70%{-webkit-transform:perspective(800px) rotateX(10deg);transform:perspective(800px) rotateX(10deg)}to{-webkit-transform:perspective(800px) rotateX(0deg);transform:perspective(800px) rotateX(0deg);opacity:1}}.om-animation-flip-down{-webkit-animation-duration:1s;animation-duration:1s;-webkit-backface-visibility:visible;backface-visibility:visible;-webkit-animation-name:flipInX;animation-name:flipInX}@-webkit-keyframes flipInY{0%{-webkit-transform:perspective(800px) rotateY(90deg);transform:perspective(800px) rotateY(90deg);opacity:0}40%{-webkit-transform:perspective(800px) rotateY(-10deg);transform:perspective(800px) rotateY(-10deg)}70%{-webkit-transform:perspective(800px) rotateY(10deg);transform:perspective(800px) rotateY(10deg)}to{-webkit-transform:perspective(800px) rotateY(0deg);transform:perspective(800px) rotateY(0deg);opacity:1}}@keyframes flipInY{0%{-webkit-transform:perspective(800px) rotateY(90deg);transform:perspective(800px) rotateY(90deg);opacity:0}40%{-webkit-transform:perspective(800px) rotateY(-10deg);transform:perspective(800px) rotateY(-10deg)}70%{-webkit-transform:perspective(800px) rotateY(10deg);transform:perspective(800px) rotateY(10deg)}to{-webkit-transform:perspective(800px) rotateY(0deg);transform:perspective(800px) rotateY(0deg);opacity:1}}.om-animation-flip-side{-webkit-animation-duration:1s;animation-duration:1s;-webkit-backface-visibility:visible;backface-visibility:visible;-webkit-animation-name:flipInY;animation-name:flipInY}@-webkit-keyframes lightSpeedIn{0%{-webkit-transform:translateX(100%) skewX(-30deg);transform:translateX(100%) skewX(-30deg);opacity:0}60%{-webkit-transform:translateX(-20%) skewX(30deg);transform:translateX(-20%) skewX(30deg);opacity:1}80%{-webkit-transform:translateX(0) skewX(-15deg);transform:translateX(0) skewX(-15deg);opacity:1}to{-webkit-transform:translateX(0) skewX(0deg);transform:translateX(0) skewX(0deg);opacity:1}}@keyframes lightSpeedIn{0%{-webkit-transform:translateX(100%) skewX(-30deg);transform:translateX(100%) skewX(-30deg);opacity:0}60%{-webkit-transform:translateX(-20%) skewX(30deg);transform:translateX(-20%) skewX(30deg);opacity:1}80%{-webkit-transform:translateX(0) skewX(-15deg);transform:translateX(0) skewX(-15deg);opacity:1}to{-webkit-transform:translateX(0) skewX(0deg);transform:translateX(0) skewX(0deg);opacity:1}}.om-animation-light-speed{-webkit-animation-duration:1s;animation-duration:1s;-webkit-animation-name:lightSpeedIn;animation-name:lightSpeedIn;-webkit-animation-timing-function:ease-out;animation-timing-function:ease-out}@-webkit-keyframes pulse{0%{-webkit-transform:scale(1);transform:scale(1)}50%{-webkit-transform:scale(1.1);transform:scale(1.1)}to{-webkit-transform:scale(1);transform:scale(1)}}@keyframes pulse{0%{-webkit-transform:scale(1);transform:scale(1)}50%{-webkit-transform:scale(1.1);transform:scale(1.1)}to{-webkit-transform:scale(1);transform:scale(1)}}.om-animation-pulse{-webkit-animation-duration:1s;animation-duration:1s;-webkit-animation-fill-mode:both;animation-fill-mode:both;-webkit-animation-name:pulse;animation-name:pulse}@-webkit-keyframes rollIn{0%{opacity:0;-webkit-transform:translateX(-100%) rotate(-120deg);transform:translateX(-100%) rotate(-120deg)}to{opacity:1;-webkit-transform:translateX(0) rotate(0deg);transform:translateX(0) rotate(0deg)}}@keyframes rollIn{0%{opacity:0;-webkit-transform:translateX(-100%) rotate(-120deg);transform:translateX(-100%) rotate(-120deg)}to{opacity:1;-webkit-transform:translateX(0) rotate(0deg);transform:translateX(0) rotate(0deg)}}.om-animation-roll-in{-webkit-animation-duration:1s;animation-duration:1s;-webkit-animation-name:rollIn;animation-name:rollIn}@-webkit-keyframes rotateIn{0%{-webkit-transform-origin:center center;transform-origin:center center;-webkit-transform:rotate(-200deg);transform:rotate(-200deg);opacity:0}to{-webkit-transform-origin:center center;transform-origin:center center;-webkit-transform:rotate(0);transform:rotate(0);opacity:1}}@keyframes rotateIn{0%{-webkit-transform-origin:center center;transform-origin:center center;-webkit-transform:rotate(-200deg);transform:rotate(-200deg);opacity:0}to{-webkit-transform-origin:center center;transform-origin:center center;-webkit-transform:rotate(0);transform:rotate(0);opacity:1}}.om-animation-rotate{-webkit-animation-duration:1s;animation-duration:1s;-webkit-animation-name:rotateIn;animation-name:rotateIn}@-webkit-keyframes rotateInDownLeft{0%{-webkit-transform-origin:left bottom;transform-origin:left bottom;-webkit-transform:rotate(-90deg);transform:rotate(-90deg);opacity:0}to{-webkit-transform-origin:left bottom;transform-origin:left bottom;-webkit-transform:rotate(0);transform:rotate(0);opacity:1}}@keyframes rotateInDownLeft{0%{-webkit-transform-origin:left bottom;transform-origin:left bottom;-webkit-transform:rotate(-90deg);transform:rotate(-90deg);opacity:0}to{-webkit-transform-origin:left bottom;transform-origin:left bottom;-webkit-transform:rotate(0);transform:rotate(0);opacity:1}}.om-animation-rotate-down-left{-webkit-animation-duration:1s;animation-duration:1s;-webkit-animation-name:rotateInDownLeft;animation-name:rotateInDownLeft}@-webkit-keyframes rotateInDownRight{0%{-webkit-transform-origin:right bottom;transform-origin:right bottom;-webkit-transform:rotate(90deg);transform:rotate(90deg);opacity:0}to{-webkit-transform-origin:right bottom;transform-origin:right bottom;-webkit-transform:rotate(0);transform:rotate(0);opacity:1}}@keyframes rotateInDownRight{0%{-webkit-transform-origin:right bottom;transform-origin:right bottom;-webkit-transform:rotate(90deg);transform:rotate(90deg);opacity:0}to{-webkit-transform-origin:right bottom;transform-origin:right bottom;-webkit-transform:rotate(0);transform:rotate(0);opacity:1}}.om-animation-rotate

-down-right{-webkit-animation-duration:1s;animation-duration:1s;-webkit-animation-name:rotateInRight;animation-name:rotateInRight}@-webkit-keyframes rotateInUpLeft{0%{-webkit-transform-origin:left bottom;transform-origin:left bottom;-webkit-transform:rotate(90deg);transform:rotate(90deg);opacity:0}to{-webkit-transform-origin:left bottom;transform-origin:left bottom;-webkit-transform:rotate(0);transform:rotate(0);opacity:1}}@keyframes rotateInUpLeft{0%{-webkit-transform-origin:left bottom;transform-origin:left bottom;-webkit-transform:rotate(90deg);transform:rotate(90deg);opacity:0}to{-webkit-transform-origin:left bottom;transform-origin:left bottom;-webkit-transform:rotate(0);transform:rotate(0);opacity:1}}.om-animation-rotate-up-left{-webkit-animation-duration:1s;animation-duration:1s;-webkit-animation-name:rotateInUpLeft;animation-name:rotateInUpLeft}@-webkit-keyframes rotateInUpRight{0%{-webkit-transform-origin:right bottom;transform-origin:right bottom;-webkit-transform:rotate(-90deg);transform:rotate(-90deg);opacity:0}to{-webkit-transform-origin:right bottom;transform-origin:right bottom;-webkit-transform:rotate(0);transform:rotate(0);opacity:1}}@keyframes rotateInUpRight{0%{-webkit-transform-origin:right bottom;transform-origin:right bottom;-webkit-transform:rotate(-90deg);transform:rotate(-90deg);opacity:0}to{-webkit-transform-origin:right bottom;transform-origin:right bottom;-webkit-transform:rotate(0);transform:rotate(0);opacity:1}}.om-animation-rotate-up-right{-webkit-animation-duration:1s;animation-duration:1s;-webkit-animation-name:rotateInUpRight;animation-name:rotateInUpRight}@-webkit-keyframes rubberBand{0%{-webkit-transform:scale(1);transform:scale(1)}30%{-webkit-transform:scaleX(1.25) scaleY(.75);transform:scaleX(1.25) scaleY(.75)}40%{-webkit-transform:scaleX(.75) scaleY(1.25);transform:scaleX(.75) scaleY(1.25)}60%{-webkit-transform:scaleX(1.15) scaleY(.85);transform:scaleX(1.15) scaleY(.85)}to{-webkit-transform:scale(1);transform:scale(1)}}@keyframes rubberBand{0%{-webkit-transform:scale(1);transform:scale(1)}30%{-webkit-transform:scaleX(1.25) scaleY(.75);transform:scaleX(1.25) scaleY(.75)}40%{-webkit-transform:scaleX(.75) scaleY(1.25);transform:scaleX(.75) scaleY(1.25)}60%{-webkit-transform:scaleX(1.15) scaleY(.85);transform:scaleX(1.15) scaleY(.85)}to{-webkit-transform:scale(1);transform:scale(1)}}.om-animation-rubber-band{-webkit-animation-duration:1s;animation-duration:1s;-webkit-animation-fill-mode:both;animation-fill-mode:both;-webkit-animation-name:rubberBand;animation-name:rubberBand}@-webkit-keyframes shake{0%,to{-webkit-transform:translateX(0);transform:translateX(0)}10%,30%,50%,70%,90%{-webkit-transform:translateX(-10px);transform:translateX(-10px)}20%,40%,60%,80%{-webkit-transform:translateX(10px);transform:translateX(10px)}}@keyframes shake{0%,to{-webkit-transform:translateX(0);transform:translateX(0)}10%,30%,50%,70%,90%{-webkit-transform:translateX(-10px);transform:translateX(-10px)}20%,40%,60%,80%{-webkit-transform:translateX(10px);transform:translateX(10px)}}.om-animation-shake{-webkit-animation-duration:1s;animation-duration:1s;-webkit-animation-fill-mode:both;animation-fill-mode:both;-webkit-animation-name:shake;animation-name:shake}@-webkit-keyframes slideInDown{0%{opacity:0;-webkit-transform:translateY(-2000px);transform:translateY(-2000px)}to{-webkit-transform:translateY(0);transform:translateY(0)}}@keyframes slideInDown{0%{opacity:0;-webkit-transform:translateY(-2000px);transform:translateY(-2000px)}to{-webkit-transform:translateY(0);transform:translateY(0)}}.om-animation-slide-in-down{-webkit-animation-duration:1s;animation-duration:1s;-webkit-animation-name:slideInDown;animation-name:slideInDown}@-webkit-keyframes slideInLeft{0%{opacity:0;-webkit-transform:translateX(-2000px);transform:translateX(-2000px)}to{-webkit-transform:translateX(0);transform:translateX(0)}}@keyframes slideInLeft{0%{opacity:0;-webkit-transform:translateX(-2000px);transform:translateX(-2000px)}to{-webkit-transform:translateX(0);transform:translateX(0)}}.om-animation-slide-in-left{-webkit-animation-duration:1s;animation-duration:1s;-webkit-animation-name:slideInLeft;animation-name:slideInLeft}@-webkit-keyframes slideInRight{0%{opacity:0;-webkit-transform:translateX(2000px);transform:translateX(2000px)}to{-webkit-transform:translateX(0);transform:translateX(0)}}@keyframes slideInRight{0%{opacity:0;-webkit-transform:translateX(2000px);transform:translateX(2000px)}to{-webkit-transform:translateX(0);transform:translateX(0)}}.om-animation-slide-in-right{-webkit-animation-duration:1s;animation-duration:1s;-webkit-animation-name:slideInRight;animation-name:slideInRight}@-webkit-keyframes swing{20%{-webkit-transform:rotate(15deg);transform:rotate(15deg)}40%{-webkit-transform:rotate(-10deg);transform:rotate(-10deg)}60%{-webkit-transform:rotate(5deg);transform:rotate(5deg)}80%{-webkit-transform:rotate(-5deg);transform:rotate(-5deg)}to{-webkit-transform:rotate(0deg);transform:rotate(0deg)}}@keyframes swing{20%{-webkit-transform:rotate(15deg);transform:rotate(15deg)}40%{-webkit-transform:rotate(-10deg);transform:rotate(-10deg)}60%{-webkit-transform:rotate(5deg);transform:rotate(5deg)}80%{-webkit-transform:rotate(-5deg);transform:rotate(-5deg)}to{-webkit-transform:rotate(0deg);transform:rotate(0deg)}}.om-animation-swing{-webkit-animation-duration:1s;animation-duration:1s;-webkit-animation-name:swing;animation-name:swing}@-webkit-keyframes tada{0%{-webkit-transform:scale(1);transform:scale(1)}10%,20%{-webkit-transform:scale(.9) rotate(-3deg);transform:scale(.9) rotate(-3deg)}30%,50%,70%,90%{-webkit-transform:scale(1.1) rotate(3deg);transform:scale(1.1) rotate(3deg)}40%,60%,80%{-webkit-transform:scale(1.1) rotate(-3deg);transform:scale(1.1) rotate(-3deg)}to{-webkit-transform:scale(1) rotate(0);transform:scale(1) rotate(0)}}@keyframes tada{0%{-webkit-transform:scale(1);transform:scale(1)}10%,20%{-webkit-transform:scale(.9) rotate(-3deg);transform:scale(.9) rotate(-3deg)}30%,50%,70%,90%{-webkit-transform:scale(1.1) rotate(3deg);transform:scale(1.1) rotate(3deg)}40%,60%,80%{-webkit-transform:scale(1.1) rotate(-3deg);transform:scale(1.1) rotate(-3deg)}to{-webkit-transform:scale(1) rotate(0);transform:scale(1) rotate(0)}}.om-animation-tada{-webkit-animation-duration:1s;animation-duration:1s;-webkit-animation-name:tada;animation-name:tada}@-webkit-keyframes wobble{0%{-webkit-transform:translateX(0);transform:translateX(0)}15%{-webkit-transform:translateX(-25%) rotate(-5deg);transform:translateX(-25%) rotate(-5deg)}30%{-webkit-transform:translateX(20%) rotate(3deg);transform:translateX(20%) rotate(3deg)}45%{-webkit-transform:translateX(-15%) rotate(-3deg);transform:translateX(-15%) rotate(-3deg)}60%{-webkit-transform:translateX(10%) rotate(2deg);transform:translateX(10%) rotate(2deg)}75%{-webkit-transform:translateX(-5%) rotate(-1deg);transform:translateX(-5%) rotate(-1deg)}to{-webkit-transform:translateX(0);transform:translateX(0)}}@keyframes wobble{0%{-webkit-transform:translateX(0);transform:translateX(0)}15%{-webkit-transform:translateX(-25%) rotate(-5deg);transform:translateX(-25%) rotate(-5deg)}30%{-webkit-transform:translateX(20%) rotate(3deg);transform:translateX(20%) rotate(3deg)}45%{-webkit-transform:translateX(-15%) rotate(-3deg);transform:translateX(-15%) rotate(-3deg)}60%{-webkit-transform:translateX(10%) rotate(2deg);transform:translateX(10%) rotate(2deg)}75%{-webkit-transform:translateX(-5%) rotate(-1deg);transform:translateX(-5%) rotate(-1deg)}to{-webkit-transform:translateX(0);transform:translateX(0)}}.om-animation-wobble{-webkit-animation-duration:1s;animation-duration:1s;-webkit-animation-name:wobble;animation-name:wobble}.om-content-lock{color:transparent!important;text-shadow:rgba(0,0,0,.5) 0 0 10px;-webkit-user-select:none;-moz-user-select:none;-ms-user-select:none;user-select:none;pointer-events:none;filter:url("data:image/svg+xml;utf9,<svg%20version='1.1'%20xmlns='http://www.w3.org/2000/svg'><filter%20id='blu

```
r'><feGaussianBlur%20stdDeviation='10'%20/></filter></svg>#blur");-webkit-filter:blur(10px);-ms-filter:blur(10px);-o-filter:blur(10px);filter:blur(10px)}html.
om-mobile-position,html.om-mobile-position body{position:fixed!important}html.om-ios-form,html.om-ios-form body{-webkit-transform:translateZ(0)!important;tran
sform:translateZ(0)!important;-webkit-overflow-scrolling:touch!important;height:100%!important;overflow:auto!important}html.om-position-popup body{overflow:hi
dden!important}html.om-position-floating-top{transition:padding-top .5s ease!important}html.om-position-floating-bottom{transition:padding-bottom .5s ease!imp
ortant}html.om-reset-dimensions{height:100%!important;width:100%!important}.om-verification-confirmation{font-family:Lato,Arial,Helvetica,sans-serif;position:
fixed;border-radius:10px;bottom:20px;left:20px;padding:10px 20px;opacity:0;transition:opacity .3s ease-in;background:#85bf31;color:#fff;font-size:18px;font-we
ight:700;z-index:9999}</style><link rel="preload" href="/GameStop Revenue 2006-2020 _ GME _ MacroTrends_files/f.txt" as="script"><script type="text/javascrip
t" src="/GameStop Revenue 2006-2020 _ GME _ MacroTrends_files/f.txt"></script><script src="/GameStop Revenue 2006-2020 _ GME _ MacroTrends_files/pubads_impl
_2020080501.js.download" async=""></script></head>
    <body class="fuelux" data-new-gr-c-s-check-loaded="14.1050.0" data-gr-ext-installed=""><!-- BEGIN WAYBACK TOOLBAR INSERT -->
<style type="text/css">
body {
    margin-top:0 !important;
    padding-top:0 !important;
    /*min-width:800px !important;*/
}
</style>
<script>__wm.rw(0);</script>
<div id="wm-ipp-base" lang="en" style="display: block; direction: ltr;">
</div><div id="wm-ipp-print">The Wayback Machine - https://web.archive.org/web/20200814131437/https://www.macrotrends.net/stocks/charts/GME/gamestop/revenue</
div>
<script type="text/javascript">
__wm.bt(675,27,25,2,"web","https://www.macrotrends.net/stocks/charts/GME/gamestop/revenue","20200814131437",1996,"/_static/","/_static/css/banner-styles.css?v=
fantw0h2","/_static/css/iconochive.css?v=qtvmKcIJ", false);
__wm.rw(1);
</script>
<!-- END WAYBACK TOOLBAR INSERT -->
    <!--[if lt IE 7]>
        <p class="browsehappy">You are using an <strong>outdated</strong> browser. Please <a href="https://browsehappy.com/">upgrade your browser</a> to i
mprove your experience.</p>
    <![endif]-->

<div class="header_content_container container-fluid">

<div class="header_parent_container">

<div class="header_container">

    <div class="header_logo col-xs-2">
        <a class="logo" href="https://web.archive.org/web/20200814131437/https://www.macrotrends.net/" title="MacroTrends Home Page"></a>
    </div>

    <div class="col-xs-1 pull-right" style="padding-top:8px; margin-right:10px; margin-left:0px; padding-left:0px;">

</div>
```

```
<div class="col-xs-5 pull-right" style="padding-top:8px;">
<form>
  <div class="typeahead__container" style="z-index: 1041; position: relative;">
    <div class="typeahead__field">

      <span class="typeahead__query">
        <span class="typeahead__cancel-button">Ã&#246;</span><input class="js-typeahead" name="q" type="search" placeholder="Search over 200,000 charts..."
autofocus="" autocomplete="off">
      </span>
      <span class="typeahead__button">
        <button type="submit">
          <span class="typeahead__search-icon"></span>
        </button>
      </span>

    </div>
    <div class="typeahead__result"></div></div><div class="typeahead__backdrop" style="opacity: 0.6; position: fixed; inset: 0px; z-index: 1040; backgroun
d-color: rgb(255, 255, 255);"></div>
  </form>

  </div>

</div>

<div class="menu_parent_container">

<div class="menu_container">

  <a href="https://web.archive.org/web/20200814131437/https://www.macrotrends.net/stocks/stock-screener"><div class="menu_item">Stock Screener</div></a>
  <a href="https://web.archive.org/web/20200814131437/https://www.macrotrends.net/stocks/research"><div class="menu_item">Stock Research</div></a>
  <a href="https://web.archive.org/web/20200814131437/https://www.macrotrends.net/charts/stock-indexes"><div class="menu_item">Market Indexes</div></a>
  <a href="https://web.archive.org/web/20200814131437/https://www.macrotrends.net/charts/precious-metals"><div class="menu_item">Precious Metals</div></
a>
  <a href="https://web.archive.org/web/20200814131437/https://www.macrotrends.net/charts/energy"><div class="menu_item">Energy</div></a>
  <a href="https://web.archive.org/web/20200814131437/https://www.macrotrends.net/charts/commodities"><div class="menu_item">Commodities</div></a>
  <a href="https://web.archive.org/web/20200814131437/https://www.macrotrends.net/charts/exchange-rates"><div class="menu_item">Exchange Rates</div></a>
  <a href="https://web.archive.org/web/20200814131437/https://www.macrotrends.net/charts/interest-rates"><div class="menu_item">Interest Rates</div></a>
  <a href="https://web.archive.org/web/20200814131437/https://www.macrotrends.net/futures"><div class="menu_item">Futures</div></a>
  <a href="https://web.archive.org/web/20200814131437/https://www.macrotrends.net/charts/economy"><div class="menu_item">Economy</div></a>
  <a href="https://web.archive.org/web/20200814131437/https://www.macrotrends.net/countries/topic-overview"><div class="menu_item">Global Metrics</div>
</a>

</div>

</div>
```

</div>

<div id="main_content_container" class="main_content_container container-fluid">

<div id="ic_leaderboard" class="adx_top_ad col-xs-12" style="margin: 20px 20px 30px 20px; min-height:265px; text-align:center;">

<!--Smartad # 4058: Macrotrends - 970x250 Image - Placement 2-->

<iframe id="dianomi_leaderboard" width="970" height="250" scrolling="NO" src="./GameStop Revenue 2006-2020 _ GME _ MacroTrends_files/smartads.html" style="height: 250px; border: none; overflow: hidden;"></iframe>

</div>

<div style="margin:20px;">

<h2 style="margin-left:180px; font-weight:600; color:#444;">GameStop Revenue 2006-2020 | GME</h2>

</div>

<div class="sub_main_content_container">

<div id="left_sidebar">

<div id="sticky_ad_left">

<div id="ic_160_600">

</div>

</div>

</div>

<div id="main_content">

<div class="navigation_tabs" style="margin-bottom:20px;">

<ul class="nav nav-tabs" id="myTabs" style="font-size:15px;">

tory">Prices

Prices

ments">Financials

Financials

<li class="active">Revenue & Profit

revenue">Revenue & Profit

Assets & Liabilities

assets & Liabilities

Margins

s">Margins

Price Ratios

Ratios

Other Ratios

Other Ratios

Other Metrics

history">Other Metrics

<ul class="nav nav-tabs" id="myTabs" style="font-size:15px;">

<li class="active"><a href="https://web.archive.org/web/20200814131437/https://www.macrotrends.net/stocks/charts/GME/gamestop/
revenue">Revenue

G
ross Profit

<a href="https://web.archive.org/web/20200814131437/https://www.macrotrends.net/stocks/charts/GME/gamestop/operating-incom
e">Operating Income

EBITDA

Net
Income

<a href="https://web.archive.org/web/20200814131437/https://www.macrotrends.net/stocks/charts/GME/gamestop/eps-earnings-pe
r-share-diluted">EPS

[Shares Outstanding](https://web.archive.org/web/20200814131437/https://www.macrotrends.net/stocks/charts/GME/gamestop/shares-outstanding)

GameStop revenue from 2006 to 2020. Revenue can be defined as the amount of money a company receives from its customers in exchange for the sales of goods or services. Revenue is the top line item on an income statement from which all costs and expenses are subtracted to arrive at net income.

```

// prepare the data
var source =
{
    datatype: "json",
    datafields: [
        { name: 'n' },
        { name: 's' }
    ],
    url: url
};
var dataAdapter = new $.jqx.dataAdapter(source);
// Create a jqxInput
$("#jqxInput").jqxInput({ source: dataAdapter, minLength: 1, placeholder: "Search for ticker or company name...", items: 20, searchMode: 'containsignorecase', displayMember: "n", valueMember: "s", width: '100%', height: 22, theme: 'bootstrap'});
$("#jqxInput").on('select', function (event) {
    if (event.args) {
        var item = event.args.item;

        //Have to split the ticker and slug back out since jqxinput only seems to allow one data value
        var itemArray = item.value.split("/");
        var ticker = itemArray[0];
        var slug = itemArray[1];

        if (item) {

            window.location = "https://web.archive.org/web/20200814131437/https://www.macrotrends.net/stocks/charts/" + ticker + "/" + slug + "/revenue";

        }
    }
});
</script>
<input id="jqxInput" role="textbox" aria-autocomplete="both" aria-disabled="false" aria-readonly="false" aria-multiline="false" class="jqx-widget-content jqx-widget-content-bootstrap jqx-input jqx-input-bootstrap jqx-widget jqx-widget-bootstrap jqx-rc-all jqx-rc-all-bootstrap" placeholder="Search for ticker or company name..." style="width: 100%; height: 22px;">

</div>

<div style="width:280px; margin-top: -32px; margin-left:80px; border-bottom:none; float:right;">

<button id="compareStocks" style="margin-right:15px;" class="chart_buttons btn btn-success btn-sm"><span class="glyphicon glyphicon-stats"></span>&nbsp;&nbsp;&nbsp;<strong>Compare GME With Other Stocks</strong></button>&nbsp;&nbsp;&nbsp;

</div>

</div>

<div style="height:690px; background-color:#fff; border:1px solid #dfdfdf;">

```


<iframe id="chart_iframe" title="Interactive chart: GameStop Revenue 2006-2020 | GME" valign="middle" margin="0px" width="800" height="680" marginheight="0" marginwidth="0" frameborder="0" vspace="0" hspace="0" scrolling="NO" src="./GameStop Revenue 2006-2020 _ GME _ MacroTrends_files/fundamental_iframe.html"></iframe>

</div>

<div style="background-color:#fff; margin: 30px 0px; padding:10px 30px; border:1px solid #dfdfdf;">

<iframe id="dianomi_below_chart" valign="middle" width="100%" height="300" marginheight="0" marginwidth="0" frameborder="0" vspace="0" hspace="0" scrolling="NO" src="./GameStop Revenue 2006-2020 _ GME _ MacroTrends_files/smartads(1).html"></iframe>

</div>

<div id="style-1" style="background-color:#fff; height:510px; overflow:auto; margin: 30px 0px 30px 0px; padding:0px 30px 20px 0px; border:1px solid #dfdfdf;">

<div class="col-xs-6">

<table class="historical_data_table table">

<thead>

<tr>

<th colspan="2" style="text-align:center">GameStop Annual Revenue
(Millions of US \$)

</tr>

</thead>

<tbody>

<tr>

<td style="text-align:center">2020</td>

<td style="text-align:center">\$6,466</td>

</tr>

<tr>

<td style="text-align:center">2019</td>

<td style="text-align:center">\$8,285</td>

</tr>

<tr>

<td style="text-align:center">2018</td>

<td style="text-align:center">\$8,547</td>

</tr>

<tr>

<td style="text-align:center">2017</td>

<td style="text-align:center">\$7,965</td>

</tr>

<tr>

<td style="text-align:center">2016</td>

<td style="text-align:center">\$9,364</td>

</tr>

<tr>

<td style="text-align:center">2015</td>

<td style="text-align:center">\$9,296</td>

</tr>

	2014	\$9,040
	2013	\$8,887
	2012	\$9,551
	2011	\$9,474
	2010	\$9,078

</tr>

<tr>

<td style="text-align:center">2009</td>

<td style="text-align:center">\$8,806</td>

</tr>

<tr>

<td style="text-align:center">2008</td>

<td style="text-align:center">\$7,094</td>

</tr>

<tr>

<td style="text-align:center">2007</td>

<td style="text-align:center">\$5,319</td>

</tr>

<tr>

<td style="text-align:center">2006</td>

<td style="text-align:center">\$3,092</td>

</tr>

<tr>

<td style="text-align:center">2005</td>

<td style="text-align:center">\$1,843</td>

</tr>

</tbody>
</table>

</div>

<div class="col-xs-6">

<table class="historical_data_table table">
<thead>
<tr>

<th colspan="2" style="text-align:center">GameStop Quarterly Revenue
(Millions of US
\$)</th>

</tr>
</thead>
<tbody>

<tr>
<td style="text-align:center">2020-04-30</td>

<td style="text-align:center">\$1,021</td>

</tr>

<tr>
<td style="text-align:center">2020-01-31</td>

<td style="text-align:center">\$2,194</td>

</tr>

<tr>

<td style="text-align:center">2019-10-31</td>

<td style="text-align:center">\$1,439</td>

</tr>

<tr>

<td style="text-align:center">2019-07-31</td>

<td style="text-align:center">\$1,286</td>

</tr>

<tr>

<td style="text-align:center">2019-04-30</td>

<td style="text-align:center">\$1,548</td>

</tr>

<tr>

<td style="text-align:center">2019-01-31</td>

<td style="text-align:center">\$3,063</td>

</tr>

<tr>

<td style="text-align:center">2018-10-31</td>

<td style="text-align:center">\$1,935</td>

</tr>

<tr>

<td style="text-align:center">2018-07-31</td>

<td style="text-align:center">\$1,501</td>

</tr>

<tr>

<td style="text-align:center">2018-04-30</td>

<td style="text-align:center">\$1,786</td>

</tr>

<tr>

	<td style="text-align:center">2018-01-31</td>
	<td style="text-align:center">\$2,825</td>
	</tr>
<tr>	<td style="text-align:center">2017-10-31</td>
	<td style="text-align:center">\$1,989</td>
	</tr>
<tr>	<td style="text-align:center">2017-07-31</td>
	<td style="text-align:center">\$1,688</td>
	</tr>
<tr>	<td style="text-align:center">2017-04-30</td>
	<td style="text-align:center">\$2,046</td>

</tr>

<tr>

<td style="text-align:center">2017-01-31</td>

<td style="text-align:center">\$2,403</td>

</tr>

<tr>

<td style="text-align:center">2016-10-31</td>

<td style="text-align:center">\$1,959</td>

</tr>

<tr>

<td style="text-align:center">2016-07-31</td>

<td style="text-align:center">\$1,632</td>

</tr>

<tr>

<td style="text-align:center">2016-04-30</td>

<td style="text-align:center">\$1,972</td>

</tr>

<tr>

<td style="text-align:center">2016-01-31</td>

<td style="text-align:center">\$3,525</td>

</tr>

<tr>

<td style="text-align:center">2015-10-31</td>

<td style="text-align:center">\$2,016</td>

</tr>

<tr>

<td style="text-align:center">2015-07-31</td>

<td style="text-align:center">\$1,762</td>

</tr>

	<td style="text-align:center">2015-04-30</td>
	<td style="text-align:center">\$2,061</td>
	</tr>
<tr>	<td style="text-align:center">2015-01-31</td>
	<td style="text-align:center">\$3,476</td>
	</tr>
<tr>	<td style="text-align:center">2014-10-31</td>
	<td style="text-align:center">\$2,092</td>
	</tr>
<tr>	<td style="text-align:center">2014-07-31</td>
	<td style="text-align:center">\$1,731</td>

</tr>

<tr>

<td style="text-align:center">2014-04-30</td>

<td style="text-align:center">\$1,996</td>

</tr>

<tr>

<td style="text-align:center">2014-01-31</td>

<td style="text-align:center">\$3,684</td>

</tr>

<tr>

<td style="text-align:center">2013-10-31</td>

<td style="text-align:center">\$2,107</td>

</tr>

<tr>

<td style="text-align:center">2013-07-31</td>

<td style="text-align:center">\$1,384</td>

</tr>

<tr>

<td style="text-align:center">2013-04-30</td>

<td style="text-align:center">\$1,865</td>

</tr>

<tr>

<td style="text-align:center">2013-01-31</td>

<td style="text-align:center">\$3,562</td>

</tr>

<tr>

<td style="text-align:center">2012-10-31</td>

<td style="text-align:center">\$1,773</td>

</tr>

	<td style="text-align:center">2012-07-31</td>
	<td style="text-align:center">\$1,550</td>
</tr>	
<tr>	<td style="text-align:center">2012-04-30</td>
	<td style="text-align:center">\$2,002</td>
</tr>	
<tr>	<td style="text-align:center">2012-01-31</td>
	<td style="text-align:center">\$3,579</td>
</tr>	
<tr>	<td style="text-align:center">2011-10-31</td>
	<td style="text-align:center">\$1,947</td>

</tr>

<tr>

<td style="text-align:center">2011-07-31</td>

<td style="text-align:center">\$1,744</td>

</tr>

<tr>

<td style="text-align:center">2011-04-30</td>

<td style="text-align:center">\$2,281</td>

</tr>

<tr>

<td style="text-align:center">2011-01-31</td>

<td style="text-align:center">\$3,693</td>

</tr>

<tr>

<td style="text-align:center">2010-10-31</td>

<td style="text-align:center">\$1,899</td>

</tr>

<tr>

<td style="text-align:center">2010-07-31</td>

<td style="text-align:center">\$1,799</td>

</tr>

<tr>

<td style="text-align:center">2010-04-30</td>

<td style="text-align:center">\$2,083</td>

</tr>

<tr>

<td style="text-align:center">2010-01-31</td>

<td style="text-align:center">\$3,524</td>

</tr>

	<td style="text-align:center">2009-10-31</td>
	<td style="text-align:center">\$1,835</td>
</tr>	
	<td style="text-align:center">2009-07-31</td>
	<td style="text-align:center">\$1,739</td>
</tr>	
	<td style="text-align:center">2009-04-30</td>
	<td style="text-align:center">\$1,981</td>
</tr>	
	<td style="text-align:center">2009-01-31</td>

	<td style="text-align:center">\$3,492</td>
	</tr>
<tr>	<td style="text-align:center">2008-10-31</td>
	<td style="text-align:center">\$1,696</td>
	</tr>
<tr>	<td style="text-align:center">2008-07-31</td>
	<td style="text-align:center">\$1,804</td>
	</tr>
<tr>	<td style="text-align:center">2008-04-30</td>
	<td style="text-align:center">\$1,814</td>
	</tr>
<tr>	<td style="text-align:center">2008-01-31</td>

<td style="text-align:center">\$2,866</td>

</tr>

<tr>

<td style="text-align:center">2007-10-31</td>

<td style="text-align:center">\$1,611</td>

</tr>

<tr>

<td style="text-align:center">2007-07-31</td>

<td style="text-align:center">\$1,338</td>

</tr>

<tr>

<td style="text-align:center">2007-04-30</td>

<td style="text-align:center">\$1,279</td>

|
| |
 2007-01-31 | \$2,304 ||
 2006-10-31 | \$1,012 ||
 2006-07-31 | \$963 ||
 2006-04-30 |

<td style="text-align:center">\$1,040</td>

</tr>

<tr>

<td style="text-align:center">2006-01-31</td>

<td style="text-align:center">\$1,667</td>

</tr>

<tr>

<td style="text-align:center">2005-10-31</td>

<td style="text-align:center">\$534</td>

</tr>

<tr>

<td style="text-align:center">2005-07-31</td>

<td style="text-align:center">\$416</td>

</tr>

<tr>

```

        <td style="text-align:center">2005-04-30</td>

        <td style="text-align:center">$475</td>

    </tr>

    <tr>
        <td style="text-align:center">2005-01-31</td>

        <td style="text-align:center">$709</td>

    </tr>

</tbody>
</table>

</div>

</div>

<div style="background-color:#fff; margin: 0px 0px 20px 0px; padding:5px 50px 5px 10px; border:1px solid #dfdfdf;">

    <table class="historical_data_table table">
        <thead>
            <tr>
                <th style="text-align:center">Sector</th>
                <th style="text-align:center">Industry</th>
                <th style="text-align:center">Market Cap</th>
                <th style="text-align:center">Revenue</th>
            </tr>
        </thead>
        <tbody>
            <tr>
```

```

        <td style="text-align:center"><a href="https://web.archive.org/web/20200814131437/https://www.macrotrends.net/stocks/s
ector/3/retail-wholesale">Retail/Wholesale</a></td>
        <td style="text-align:center"><a href="https://web.archive.org/web/20200814131437/https://www.macrotrends.net/stocks/i
ndustry/156/">Retail - Consumer Electronics</a></td>
        <td style="text-align:center">$0.293B</td>
        <td style="text-align:center">$6.466B</td>
    </tr>
    <tr>
        <td colspan="4" style="padding:15px;">
            <span>GameStop Corp. is the world's largest video game and entertainment software retailer. The company operat
es 4,816 retail stores across the United States and in fifteen countries worldwide. The company also operates two e-commerce sites, GameStop.com and EBgames.c
om, and publishes Game Informer? magazine, a leading multi-platform video game publication. GameStop Corp. sells new and used video game software, hardware an
d accessories for next generation video game systems from Sony, Nintendo, and Microsoft. In addition, the company sells PC entertainment software, related acc
essories and other merchandise.</span>
        </td>
    </tr>
</tbody>
</table>
</div>

```

```

<div style="background-color:#fff; margin: 20px 0px 30px 0px; padding:5px 50px 5px 10px; border:1px solid #dfdfdf;">

```

```

    <table class="historical_data_table table">
    <thead>
    <tr>
        <th style="text-align:center; width:40%;">Stock Name</th>
        <th style="text-align:center; width:20%;">Country</th>
        <th style="text-align:center; width:20%;">Market Cap</th>
        <th style="text-align:center; width:20%;">PE Ratio</th>
    </tr>
    </thead>
    <tbody>

    <tr>
        <td style="text-align:left"><a href="https://web.archive.org/web/20200814131437/https://www.macrotrends.net/stocks/cha
rts/BBY/best-buy/revenue">Best Buy (BBY)</a></td>
        <td style="text-align:center">United States</td>
        <td style="text-align:center">$27.033B</td>
        <td style="text-align:center">18.16</td>
    </tr>

    <tr>
        <td style="text-align:left"><a href="https://web.archive.org/web/20200814131437/https://www.macrotrends.net/stocks/cha
rts/AAN/aarons,-/revenue">Aaron's, (AAN)</a></td>
        <td style="text-align:center">United States</td>

```

			<td style="text-align:center">\$3.975B</td>
			<td style="text-align:center">15.14</td>
			</tr>
			<tr>
			<td style="text-align:left">GOME Retail Holdings (GMELY)</td>
			<td style="text-align:center">China</td>
			<td style="text-align:center">\$1.684B</td>
			<td style="text-align:center">0.00</td>
			</tr>
			<tr>
			<td style="text-align:left">Systemax (SYX)</td>
			<td style="text-align:center">United States</td>
			<td style="text-align:center">\$0.873B</td>
			<td style="text-align:center">18.34</td>
			</tr>
			<tr>
			<td style="text-align:left">Conn's (CONN)</td>
			<td style="text-align:center">United States</td>
			<td style="text-align:center">\$0.325B</td>
			<td style="text-align:center">0.00</td>
			</tr>
			<tr>
			<td style="text-align:left">Taitron Components (TAIT)</td>
			<td style="text-align:center">United States</td>
			<td style="text-align:center">\$0.016B</td>
			<td style="text-align:center">10.50</td>
			</tr>
			</tbody>
			</table>
			</div>


```
</div>
```

```
<div id="right_sidebar" "">
```

```
    <!--<a href="/stocks/stock-screener" style="text-decoration:none; color: #fff; ">
```

```
        <div style="margin:0px; padding: 20px; width:300px; background-color: #01579b; min-height:150px; text-align:center;">
```

```
            <h2 style="font-weight:600;">Try our new<br />stock screener!</h2></a>
```

```
        </div>
```

```
    </a>-->
```

```
    <!--<div style="margin-top:0px; min-height:250px;">
```

```
        <script src="//ads.investingchannel.com/adtags/MacroTrends/fundamentalanalysis/300x600.js?zhpos=300_2&multi_size=false" type='text/javascript' charset='utf-8'></script>
```

```
    </div>-->
```

```
<div style="margin-top:0px; min-height:250px;">
```

```
    <div id="ic_300_250">
```

```
    </div>
```

```
</div>
```

```
<div id="sticky_ad_right">
```

```
    <div style="margin-top:30px; min-height:250px;">
```

```
        <div id="ic_300_600">
```

```
        </div>
```

```
    </div>
```

```
</div>
```

[illegible]

GameStop Revenue 2006-2020 GME	https://www.macrotrends.net/stocks/charts/GME/gamestop/revenue GameStop Revenue 2006-2020 GME
Macrotrends	https://www.macrotrends.net/stocks/charts/GME/gamestop/revenue Macrotrends
Source	https://www.macrotrends.net/stocks/charts/GME/gamestop/revenue Source

Your image export is now complete. Please check your download folder.

Close Window

We Need Your Support!

Backlinks from other websites are the lifeblood of our site and a primary source of new traffic.

If you use our datasets on your site or blog, we ask that you provide attribution via a "dofollow" link back to this page. We have provided a few examples below that you can copy and paste to your site:

Link Preview

```
<th>HTML Code (Click to Copy)</th>
</tr>
</thead>
<tbody>
<tr>
<td><a>GameStop Revenue 2006-2020 | GME</a></td>
<td><input type="text" class="modal_link" size="50" value="&lt;a href=&#39;https://www.macrotrends.net/stocks/charts/GME/gamestop/revenue&#39;&gt;GameStop Revenue 2006-2020 | GME&lt;/a&gt;"></td>
</tr>
<tr>
<td><a>Macrotrends</a></td>
<td><input type="text" class="modal_link" size="50" value="&lt;a href=&#39;https://www.macrotrends.net/stocks/charts/GME/gamestop/revenue&#39;&gt;Macrotrends&lt;/a&gt;"></td>
</tr>
<tr>
<td><a>Source</a></td>
<td><input type="text" class="modal_link" size="50" value="&lt;a href=&#39;https://www.macrotrends.net/stocks/charts/GME/gamestop/revenue&#39;&gt;Source&lt;/a&gt;"></td>
</tr>
```

```
</tbody>
</table>
```

```
<br>
```

```
<p style="text-align:center">Your data export is now complete. Please check your download folder. </p>
```

```
</div>
<div class="modal-footer">
  <button type="button" class="btn btn-primary" data-dismiss="modal">Close Window</button>
</div>
</div>
</div>
</div>
```

```
<script type="text/javascript">
  $.typeahead({
    input: '.js-typeahead',
    minLength: 1,
    filter: false, //Disables typahead filter to just show everything in the results from the database
    debug: false,
    highlight: true,
    maxItem: 10,
    dynamic: true,
    delay: 200,
    searchOnFocus: true,
    backdrop: {
      "background-color": "#fff"
```

```

    },
    href: "{{url}}",
    emptyTemplate: "no result for {{query}}",
    display: ["name"],
    source: {
        users: {
            ajax: {
                url: '/assets/php/all_pages_query.php',
                data: {
                    q: '{{query}}'
                }
            }
        }
    }
});
</script>

```

```

<script>

$(document).ready(function() {

    // Selects all of the text in the chart export window when clicked
    $(".modal_link").focus(function() {
        var $this = $(this);
        $this.select();

        // Work around Chrome's little problem
        $this.mouseup(function() {
            // Prevent further mouseup intervention
            $this.unbind("mouseup");
            return false;
        });
    });

    $('[data-toggle="tooltip"]').tooltip();

    $('.statement_type_select').select2({

        theme: "classic",
        minimumResultsForSearch: 20

    });

    $('.frequency_select').select2({

        theme: "classic",
        minimumResultsForSearch: 20

    });

```

```
});

$( "#compareStocks" ).click(function() {

    window.location.href = '/stocks/stock-comparison?s=revenue&axis=single&comp=GME';

});

$( "#chartExport" ).click(function() {

    window.$('#smallWidthModal1').modal();

    //Turn off scroll bar for image export
    chart.chartScrollbarSettings.enabled = false;
    chart.validateNow();

    chart.export.capture({},function() {
        this.toPNG({},function(data) {
            // Download the image to the browser
            this.download( data, "image/png", "GME-revenue-2020-08-14-macrorends.png" );

        });

        //Turn scroll bar back on again
        chart.chartScrollbarSettings.enabled = true;
        chart.validateNow();

    });

});

$( ".statement_type_select" ).change(function() {

    window.location.href = 'https://web.archive.org/web/20200814131437/https://testing.macrotrends.net/assets/php/income_statement_testing.php?t=TAIT&type=' + this.value + '&freq=Q';

});

$( ".frequency_select" ).change(function() {

    window.location.href = '/assets/php/new_chart_page.php?t=TAIT&type=revenue&freq=' + this.value;

});

</script>
```

```

<!--<div class="modal" id="contribute_modal" tabindex="-1" role="dialog" aria-labelledby="exampleModalLabel" aria-hidden="false">
  <div class="modal-dialog modal-lg">
    <div class="modal-content">
      <div class="modal-body" style="margin:20px 40px 20px 40px; text-align:left;font-size:18px;">

<div class="row">

<div class="col-xs-6">

&ltscript src="https://donorbox.org/widget.js" paypalExpress="true"></script><iframe src="https://donorbox.org/embed/macrotrends-donations?hide_donation_meter=t
rue" height="685px" width="100%" style="max-width:500px; min-width:310px; max-height:none!important" seamless="seamless" name="donorbox" frameborder="0" scrol
ling="no" allowpaymentrequest></iframe>

</div>

<div class="col-xs-6">

      <div class="modal_title"><h1><strong>We Need Your Support!</strong></h1></div>

      <p><strong>Macrotrends has been subscription-free since 2010 and we want to keep it that way.</strong></p>

<p>Our goal has always been to serve as an easily accessible, high quality source of investment research for both professionals and amateurs alike.</p>

<p>Any amount that you can contribute will help ensure we can keep the site completely free for many years to come.</p>

<p style="margin-top:20px;">Regards,</p>
<p>The Macrotrends Team</p>

</div>

</div>

</div>

      <div class="modal-footer" style="text-align:center;">
        <button type="button" class="btn btn-success" data-dismiss="modal">Maybe Next Time...</button>
      </div>
    </div>
  </div>
</div>

<script src="/ads.js" type="text/javascript"></script>

<script>

$(document).ready(function() {

    var botPattern = "(googlebot\\|Googlebot-Mobile|Googlebot-Image|Google favicon|Mediapartners-Google|bingbot|slurp|java|wget|curl|Commons-HttpClient|Py

```

thon-urllib|libwww|httpunit|nutch|phpcrawl|msnbot|jyxbot|FAST-WebCrawler|FAST Enterprise Crawler|biglotron|teoma|convera|seekbot|gigablast|exabot|ngbot|ia_archiver|GingerCrawler|webmon |httrack|webcrawler|grub.org|UsineNouvelleCrawler|antibot|netresearchserver|speedy|fluffy|bibnum.bnf|findlink|msrbot|panscient|yac ybot|AISearchBot|IOI|ips-agent|tagoobot|MJ12bot|dotbot|woriobot|yanga|buzzbot|mlbot|yandexbot|purebot|Linguee Bot|Voyager|CyberPatrol|voilabot|baiduspider|cit eseerxbot|spbot|twengabot|postrank|turnitinbot|scribdblbot|page2rss|sitebot|linkdex|Adidxbot|blekkobot|ezooms|dotbot|Mail.RU_Bot|discobot|heritrix|findthatfile| europarchive.org|NerdByNature.Bot|sistrix crawler|ahrefsbot|Aboundex|domaincrawler|wbsearchbot|summify|ccbot|edisterbot|seznambot|ec2linkfinder|gs1fbot|aihitb ot|intelium_bot|facebookexternalhit|yeti|RetrevoPageAnalyzer|lb-spider|sogou|lssbot|careerbot|wotbox|wocbot|ichiro|DuckDuckBot|lssrocketcrawler|drupact|webcom panycrawler|aconbot|openindexspider|gnam gnam spider|web-archive-net.com.bot|backlinkcrawler|coccoc|integromedb|content crawler spider|toplistbot|seokicks-ro bot|it2media-domain-crawler|ip-web-crawler.com|siteexplorer.info|elisabot|proximic|changedetection|blexbot|arabot|WeSEE:Search|niki-bot|CrystalSemanticsBot|ro gerbot|360Spider|psbot|InterfaxScanBot|Lipperhey SEO Service|CC Metadata Scaper|g00g1e.net|GrapeshotCrawler|urlappendbot|brainobot|fr-crawler|binlar|SimpleCra wler|Livelapbot|Twitterbot|cXensebot|smtbot|bnf.fr_bot|A6-Indexer|ADmantX|Facebot|Twitterbot|OrangeBot|memorybot|AdvBot|MegaIndex|SemanticScholarBot|ltx71|ner dybot|xovibot|BUbiNG|Qwantify|archive.org_bot|Applebot|TweetmemeBot|crawler4j|findxbot|SemrushBot|yoozBot|lipperhey|y!j-asr|Domain Re-Animator Bot|AddThis)";

```

var re = new RegExp(botPattern, 'i');

if (re.test(navigator.userAgent)) {

} else {

    //Check to see whether they are running an ad blocker
    if(document.getElementById('12mORwMnaEkJXlxz')){
        var ad_blocker = 'N';
    } else {
        var ad_blocker = 'Y';
    }

    $.post('https://api.ipstack.com/check?access_key=14fe63e83d5cfefa0b3d4cec498479ba&output=json&fields=ip,continent_name,country_name,region_name,city',
        function(ip_data){

            $.post('https://www.macrotrends.net/assets/php/page_view_tracking.php', {ip: ip_data.ip,continent: ip_data.continent_name, country: ip_data.country_name, state: ip_data.region_name, city: ip_data.city, screen_width: screen.width, ads: ad_blocker, page_type: 'stock'},
                function(data){
                    /*
                    if(data % 20 === 0) {

                        $('#contribute_modal').modal();

                    }
                    */
                });

        });

    }

});

$.post('https://api.ipstack.com/check?access_key=14fe63e83d5cfefa0b3d4cec498479ba&output=json&fields=ip,continent_name,country_name,region_name,city',

```



```

function(ip_data){

    $(".contribute_user_id").val(ip_data.ip);

});

$( ".donate_buttons" ).click(function() {

    var payment = $(this).attr("value");

    $.post('https://api.ipstack.com/check?access_key=14fe63e83d5cfe0b3d4cec498479ba&output=json&fields=ip,continent_name,country_name,region_name,city',
        function(ip_data){

            $.post('https://www.macrotrends.net/assets/php/page_view_tracking.php', {ip: ip_data.ip, paid: payment});

        });

});

</script>

-->

<script>
// Begin editable configuration
window.ABD = {
    bannerSuppress: false, // Optionally suppress the banner asking the user to disable their adblocker.
    bannerTheme: 'blue', // The bannerTheme of the banner (e.g. 'blue', 'black', 'gray')
    bannerSnoozeTime: 86400, // Set in seconds
    remoteURL: "https://web.archive.org/web/20200814131437/https://abd.investingchannel.com", // Remote ABD URL for JS bundle fetch and event reporting.
    proxyURL: "/proxy.php" // Proxy URL to use for event and bundle fetching if the remote URL is unreachable.
};
// End editable configuration

function getBundle(e,n,r){var o=new XMLHttpRequest;o.addEventListener("load",n),o.addEventListener("error",r),o.open("GET",e),o.send()}function handleSuccess
(){if(200!=this.status)throw new Error("ABD was able to reach the server but received a non 200:OK response.");var e=document.createElement("script");e.innereH
TML=this.responseText,document.body.appendChild(e)}function handleErrorInitial(){getBundle(window.ABD.proxyURL+"?remoteURL="+encodeURIComponent(window.ABD.rem
oteURL+"/js/bundle.js"),handleSuccess,handleErrorProxy)}function handleErrorProxy(){throw new Error("ABD was unable to fetch the JS component from the remote
site or local proxy.")}getBundle(window.ABD.remoteURL+"/js/bundle.js",handleSuccess,handleErrorInitial);

</script>

<script type="text/javascript">
var clicky_site_ids = clicky_site_ids || [];
clicky_site_ids.push(100827248);
(function() {
    var s = document.createElement('script');

```

```
s.type = 'text/javascript';
s.async = true;
s.src = '//web.archive.org/web/20200814131437/https://static.getclicky.com/js';
( document.getElementsByTagName('head')[0] || document.getElementsByTagName('body')[0] ).appendChild( s );
})();
</script>
<noscript><p></p></noscript>
```

```
<!--<script type="text/javascript">
  window._mfq = window._mfq || [];
  (function() {
    var mf = document.createElement("script");
    mf.type = "text/javascript"; mf.async = true;
    mf.src = "//cdn.mouseflow.com/projects/de879dfd-36cc-4d5e-adcd-3e97d4a41e06.js";
    document.getElementsByTagName("head")[0].appendChild(mf);
  })();
</script>-->
```

```
<!-- This site is converting visitors into subscribers and customers with OptinMonster - https://optinmonster.com-->
<script type="text/javascript" src="./GameStop Revenue 2006-2020 _ GME _ MacroTrends_files/api.min.js.download" data-account="6392" data-user="15772" async=""></script>
<!-- / OptinMonster -->
```

```
<!--
  FILE ARCHIVED ON 13:14:37 Aug 14, 2020 AND RETRIEVED FROM THE
  INTERNET ARCHIVE ON 08:06:04 Feb 24, 2022.
  JAVASCRIPT APPENDED BY WAYBACK MACHINE, COPYRIGHT INTERNET ARCHIVE.
```

```
  ALL OTHER CONTENT MAY ALSO BE PROTECTED BY COPYRIGHT (17 U.S.C.
  SECTION 108(a)(3)).
```

```
-->
```

```
<!--
```

```
playback timings (ms):
  captures_list: 147.271
  exclusion.robots: 0.161
  exclusion.robots.policy: 0.154
  cdx.remote: 0.078
  esindex: 0.008
  LoadShardBlock: 111.691 (3)
  PetaboxLoader3.datanode: 195.902 (4)
  CDXLines.iter: 18.257 (3)
  load_resource: 122.531
```

```
PetaboxLoader3.resolve: 30.75
--><script> </script><script type="text/javascript" async="" src="./GameStop Revenue 2006-2020 _ GME _ MacroTrends_files/in.php"></script></body><grammarly-de
sktop-integration data-grammarly-shadow-root="true"></grammarly-desktop-integration></html>
```

Parse the html data using `beautiful_soup` using parser i.e `html5lib` or `html.parser` .

```
In [30]: soup2 = BeautifulSoup(html_data_2, 'html.parser')
```

Using `BeautifulSoup` or the `read_html` function extract the table with `GameStop Revenue` and store it into a dataframe named `gme_revenue` . The dataframe should have columns `Date` and `Revenue` . Make sure the comma and dollar sign is removed from the `Revenue` column.

Note: Use the method similar to what you did in question 2.

► [Click here](#) if you need help locating the table

```
In [31]: gme_revenue = pd.DataFrame(columns=["Date", "Revenue"])
```

```
In [32]: read_html_pandas_data = pd.read_html(url2)
```

```
In [33]: gme_dataframe = read_html_pandas_data[0]
gme_dataframe.head()
```

```
Out[33]:
```

	GameStop Annual Revenue (Millions of US \$)	GameStop Annual Revenue (Millions of US \$).1
0	2020	\$6,466
1	2019	\$8,285
2	2018	\$8,547
3	2017	\$7,965
4	2016	\$9,364

```
In [34]: soup2.find_all("tbody")[1]
```

Out[34]:

```
<tbody>
<tr>
<td style="text-align:center">2020-04-30</td>
<td style="text-align:center">$1,021</td>
</tr>
<tr>
<td style="text-align:center">2020-01-31</td>
<td style="text-align:center">$2,194</td>
</tr>
<tr>
<td style="text-align:center">2019-10-31</td>
<td style="text-align:center">$1,439</td>
</tr>
<tr>
<td style="text-align:center">2019-07-31</td>
<td style="text-align:center">$1,286</td>
</tr>
<tr>
<td style="text-align:center">2019-04-30</td>
<td style="text-align:center">$1,548</td>
</tr>
<tr>
<td style="text-align:center">2019-01-31</td>
<td style="text-align:center">$3,063</td>
</tr>
<tr>
<td style="text-align:center">2018-10-31</td>
<td style="text-align:center">$1,935</td>
</tr>
<tr>
<td style="text-align:center">2018-07-31</td>
<td style="text-align:center">$1,501</td>
</tr>
<tr>
<td style="text-align:center">2018-04-30</td>
<td style="text-align:center">$1,786</td>
</tr>
<tr>
<td style="text-align:center">2018-01-31</td>
<td style="text-align:center">$2,825</td>
</tr>
<tr>
<td style="text-align:center">2017-10-31</td>
<td style="text-align:center">$1,989</td>
</tr>
<tr>
<td style="text-align:center">2017-07-31</td>
<td style="text-align:center">$1,688</td>
</tr>
<tr>
<td style="text-align:center">2017-04-30</td>
```

```
<td style="text-align:center">$2,046</td>
</tr>
<tr>
<td style="text-align:center">2017-01-31</td>
<td style="text-align:center">$2,403</td>
</tr>
<tr>
<td style="text-align:center">2016-10-31</td>
<td style="text-align:center">$1,959</td>
</tr>
<tr>
<td style="text-align:center">2016-07-31</td>
<td style="text-align:center">$1,632</td>
</tr>
<tr>
<td style="text-align:center">2016-04-30</td>
<td style="text-align:center">$1,972</td>
</tr>
<tr>
<td style="text-align:center">2016-01-31</td>
<td style="text-align:center">$3,525</td>
</tr>
<tr>
<td style="text-align:center">2015-10-31</td>
<td style="text-align:center">$2,016</td>
</tr>
<tr>
<td style="text-align:center">2015-07-31</td>
<td style="text-align:center">$1,762</td>
</tr>
<tr>
<td style="text-align:center">2015-04-30</td>
<td style="text-align:center">$2,061</td>
</tr>
<tr>
<td style="text-align:center">2015-01-31</td>
<td style="text-align:center">$3,476</td>
</tr>
<tr>
<td style="text-align:center">2014-10-31</td>
<td style="text-align:center">$2,092</td>
</tr>
<tr>
<td style="text-align:center">2014-07-31</td>
<td style="text-align:center">$1,731</td>
</tr>
<tr>
<td style="text-align:center">2014-04-30</td>
<td style="text-align:center">$1,996</td>
</tr>
<tr>
```

```
<td style="text-align:center">2014-01-31</td>
<td style="text-align:center">$3,684</td>
</tr>
<tr>
<td style="text-align:center">2013-10-31</td>
<td style="text-align:center">$2,107</td>
</tr>
<tr>
<td style="text-align:center">2013-07-31</td>
<td style="text-align:center">$1,384</td>
</tr>
<tr>
<td style="text-align:center">2013-04-30</td>
<td style="text-align:center">$1,865</td>
</tr>
<tr>
<td style="text-align:center">2013-01-31</td>
<td style="text-align:center">$3,562</td>
</tr>
<tr>
<td style="text-align:center">2012-10-31</td>
<td style="text-align:center">$1,773</td>
</tr>
<tr>
<td style="text-align:center">2012-07-31</td>
<td style="text-align:center">$1,550</td>
</tr>
<tr>
<td style="text-align:center">2012-04-30</td>
<td style="text-align:center">$2,002</td>
</tr>
<tr>
<td style="text-align:center">2012-01-31</td>
<td style="text-align:center">$3,579</td>
</tr>
<tr>
<td style="text-align:center">2011-10-31</td>
<td style="text-align:center">$1,947</td>
</tr>
<tr>
<td style="text-align:center">2011-07-31</td>
<td style="text-align:center">$1,744</td>
</tr>
<tr>
<td style="text-align:center">2011-04-30</td>
<td style="text-align:center">$2,281</td>
</tr>
<tr>
<td style="text-align:center">2011-01-31</td>
<td style="text-align:center">$3,693</td>
</tr>
```

```
<tr>
<td style="text-align:center">2010-10-31</td>
<td style="text-align:center">$1,899</td>
</tr>
<tr>
<td style="text-align:center">2010-07-31</td>
<td style="text-align:center">$1,799</td>
</tr>
<tr>
<td style="text-align:center">2010-04-30</td>
<td style="text-align:center">$2,083</td>
</tr>
<tr>
<td style="text-align:center">2010-01-31</td>
<td style="text-align:center">$3,524</td>
</tr>
<tr>
<td style="text-align:center">2009-10-31</td>
<td style="text-align:center">$1,835</td>
</tr>
<tr>
<td style="text-align:center">2009-07-31</td>
<td style="text-align:center">$1,739</td>
</tr>
<tr>
<td style="text-align:center">2009-04-30</td>
<td style="text-align:center">$1,981</td>
</tr>
<tr>
<td style="text-align:center">2009-01-31</td>
<td style="text-align:center">$3,492</td>
</tr>
<tr>
<td style="text-align:center">2008-10-31</td>
<td style="text-align:center">$1,696</td>
</tr>
<tr>
<td style="text-align:center">2008-07-31</td>
<td style="text-align:center">$1,804</td>
</tr>
<tr>
<td style="text-align:center">2008-04-30</td>
<td style="text-align:center">$1,814</td>
</tr>
<tr>
<td style="text-align:center">2008-01-31</td>
<td style="text-align:center">$2,866</td>
</tr>
<tr>
<td style="text-align:center">2007-10-31</td>
<td style="text-align:center">$1,611</td>
```

```

</tr>
<tr>
<td style="text-align:center">2007-07-31</td>
<td style="text-align:center">$1,338</td>
</tr>
<tr>
<td style="text-align:center">2007-04-30</td>
<td style="text-align:center">$1,279</td>
</tr>
<tr>
<td style="text-align:center">2007-01-31</td>
<td style="text-align:center">$2,304</td>
</tr>
<tr>
<td style="text-align:center">2006-10-31</td>
<td style="text-align:center">$1,012</td>
</tr>
<tr>
<td style="text-align:center">2006-07-31</td>
<td style="text-align:center">$963</td>
</tr>
<tr>
<td style="text-align:center">2006-04-30</td>
<td style="text-align:center">$1,040</td>
</tr>
<tr>
<td style="text-align:center">2006-01-31</td>
<td style="text-align:center">$1,667</td>
</tr>
<tr>
<td style="text-align:center">2005-10-31</td>
<td style="text-align:center">$534</td>
</tr>
<tr>
<td style="text-align:center">2005-07-31</td>
<td style="text-align:center">$416</td>
</tr>
<tr>
<td style="text-align:center">2005-04-30</td>
<td style="text-align:center">$475</td>
</tr>
<tr>
<td style="text-align:center">2005-01-31</td>
<td style="text-align:center">$709</td>
</tr>
</tbody>

```

```
In [35]: gme_revenue = pd.DataFrame(columns=["Date", "Revenue"])
```

```
table_body = soup2.find_all("tbody")[1]
```



```

for row in table_body.find_all("tr"):
    col = row.find_all("td")
    date = col[0].text
    revenue = col[1].text

    gme_revenue = pd.concat([gme_revenue, pd.DataFrame({"Date": [date], "Revenue": [revenue]})], ignore_index=True)

```

In [36]: `gme_revenue.head()`

Out[36]:

	Date	Revenue
0	2020-04-30	\$1,021
1	2020-01-31	\$2,194
2	2019-10-31	\$1,439
3	2019-07-31	\$1,286
4	2019-04-30	\$1,548

In [37]: `gme_revenue["Revenue"] = gme_revenue['Revenue'].str.replace(',', '\$', "")`

In [38]: `gme_revenue["Revenue"] = gme_revenue['Revenue'].str.replace('$', "")`

In [39]: `gme_revenue["Revenue"] = gme_revenue['Revenue'].str.replace('.', '')`

In [40]: `gme_revenue.dropna(inplace=True)`

```
gme_revenue = gme_revenue[gme_revenue['Revenue'] != ""]
```

Display the last five rows of the `gme_revenue` dataframe using the `tail` function. Take a screenshot of the results.

In [41]: `gme_revenue`

Out[41]:

	Date	Revenue
0	2020-04-30	1021
1	2020-01-31	2194
2	2019-10-31	1439
3	2019-07-31	1286
4	2019-04-30	1548
...
57	2006-01-31	1667
58	2005-10-31	534
59	2005-07-31	416
60	2005-04-30	475
61	2005-01-31	709

62 rows × 2 columns

```
In [42]: gme_revenue["Revenue"] = gme_revenue["Revenue"].astype(float)
```

```
In [43]: gme_revenue.tail()
```

Out[43]:

	Date	Revenue
57	2006-01-31	1667.0
58	2005-10-31	534.0
59	2005-07-31	416.0
60	2005-04-30	475.0
61	2005-01-31	709.0

Question 5: Plot Tesla Stock Graph

Use the `make_graph` function to graph the Tesla Stock Data, also provide a title for the graph. Note the graph will only show data upto June 2021.

► Hint

```
In [44]: make_graph(tesla_data, tesla_revenue, 'Tesla')
```

/tmp/ipykernel_5003/109047474.py:5: UserWarning:

The argument 'infer_datetime_format' is deprecated and will be removed in a future version. A strict version of it is now the default, see <https://pandas.pydata.org/pdeps/0004-consistent-to-datetime-parsing.html>. You can safely remove this argument.

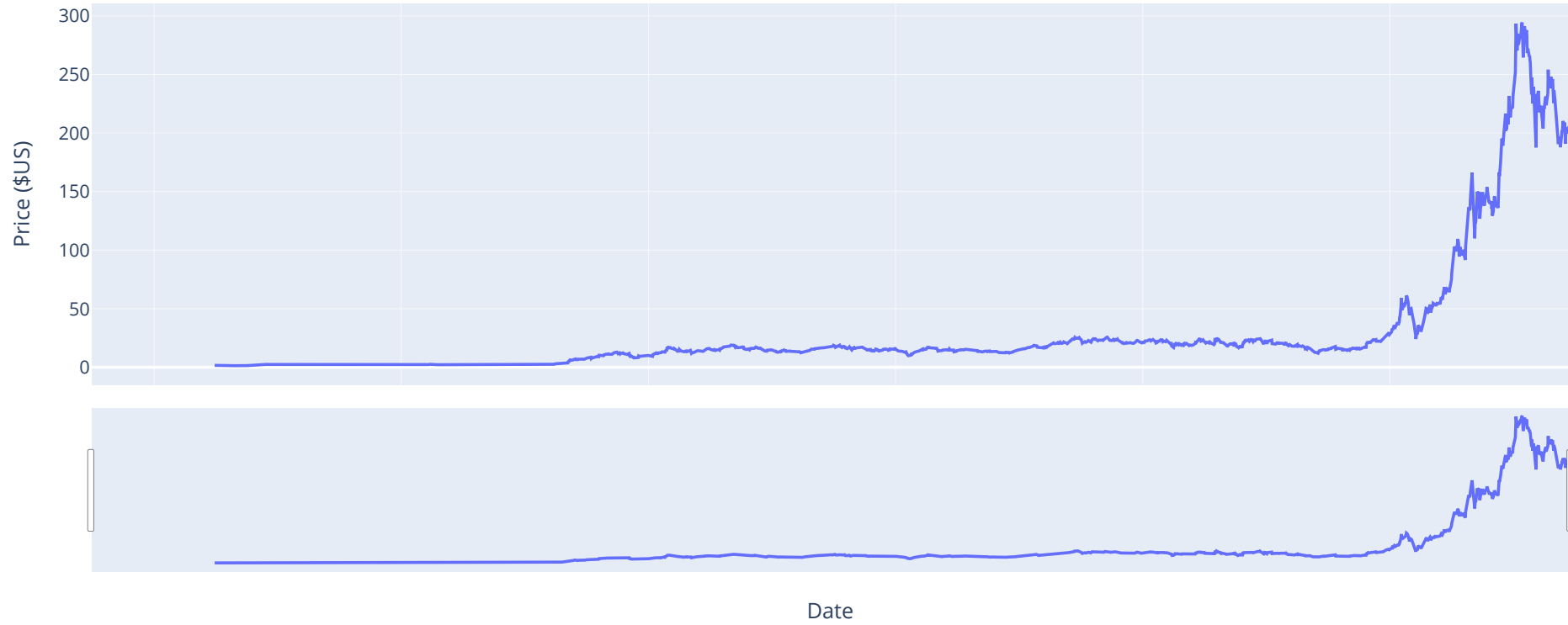
/tmp/ipykernel_5003/109047474.py:6: UserWarning:

The argument 'infer_datetime_format' is deprecated and will be removed in a future version. A strict version of it is now the default, see <https://pandas.pydata.org/pdeps/0004-consistent-to-datetime-parsing.html>. You can safely remove this argument.

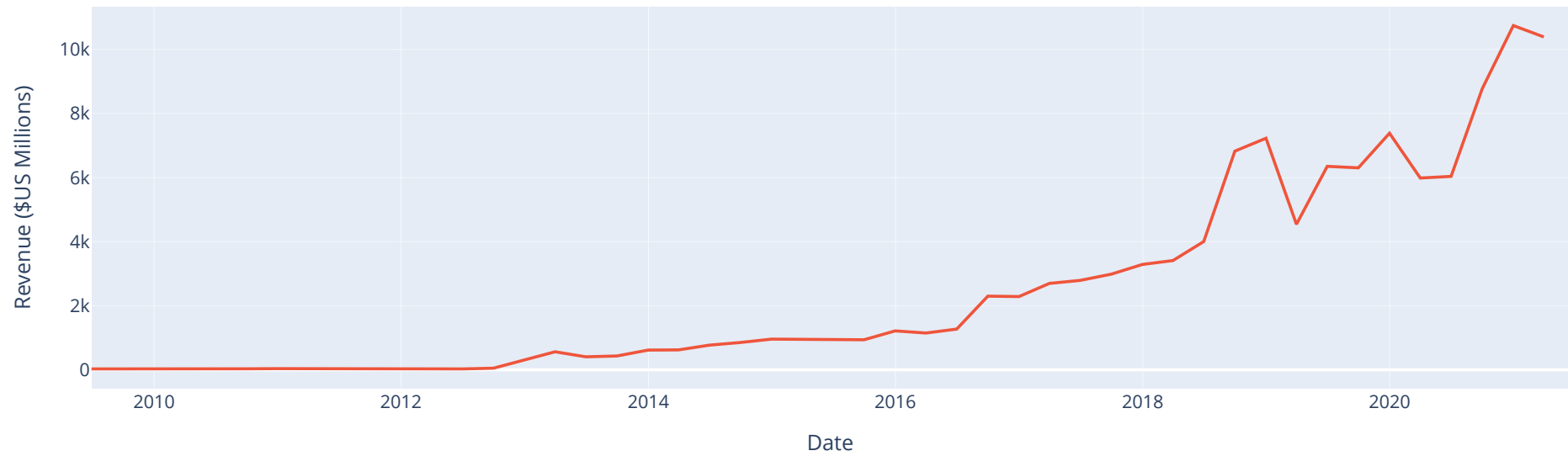


Tesla

Historical Share Price



Historical Revenue



Question 6: Plot GameStop Stock Graph

Use the `make_graph` function to graph the GameStop Stock Data, also provide a title for the graph. The structure to call the `make_graph` function is `make_graph(gme_data, gme_revenue, 'GameStop')`. Note the graph will only show data upto June 2021.

► Hint

```
In [45]: make_graph(gme_data, gme_revenue, 'GameStop')
```

```
/tmp/ipykernel_5003/109047474.py:5: UserWarning:
```

```
The argument 'infer_datetime_format' is deprecated and will be removed in a future version. A strict version of it is now the default, see https://pandas.pydata.org/pdeps/0004-consistent-to-datetime-parsing.html. You can safely remove this argument.
```

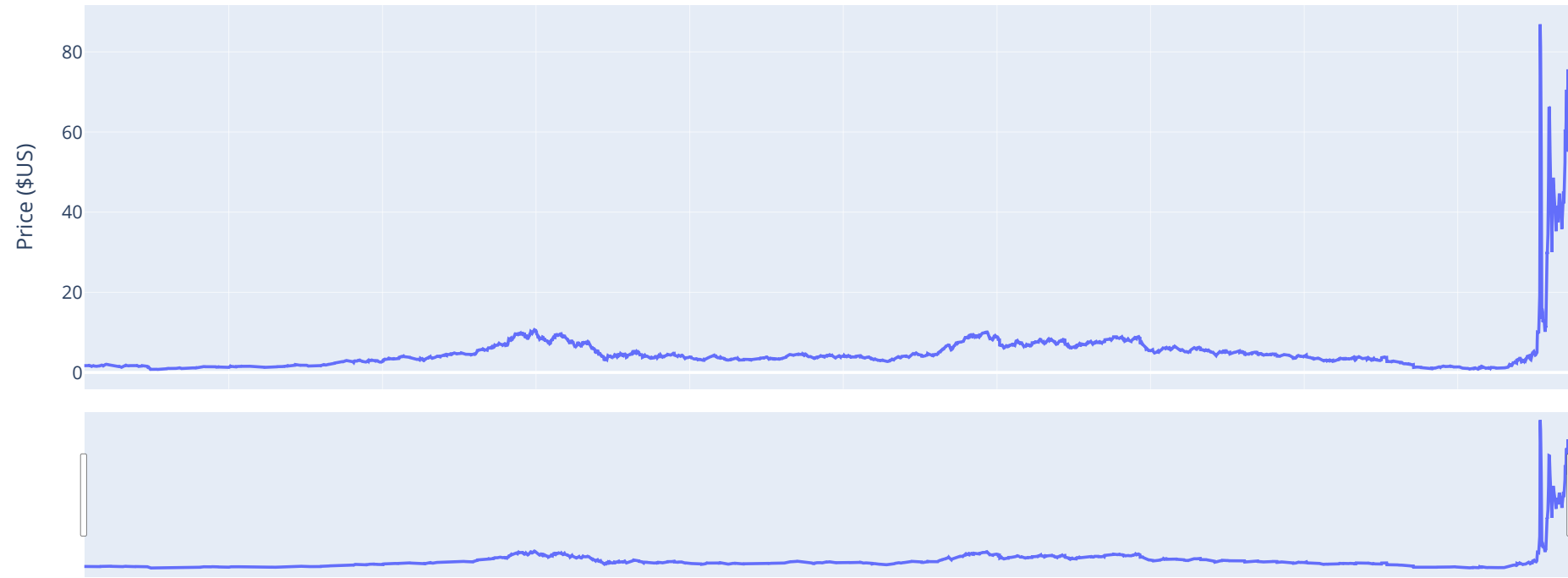
```
/tmp/ipykernel_5003/109047474.py:6: UserWarning:
```

```
The argument 'infer_datetime_format' is deprecated and will be removed in a future version. A strict version of it is now the default, see https://pandas.pydata.org/pdeps/0004-consistent-to-datetime-parsing.html. You can safely remove this argument.
```



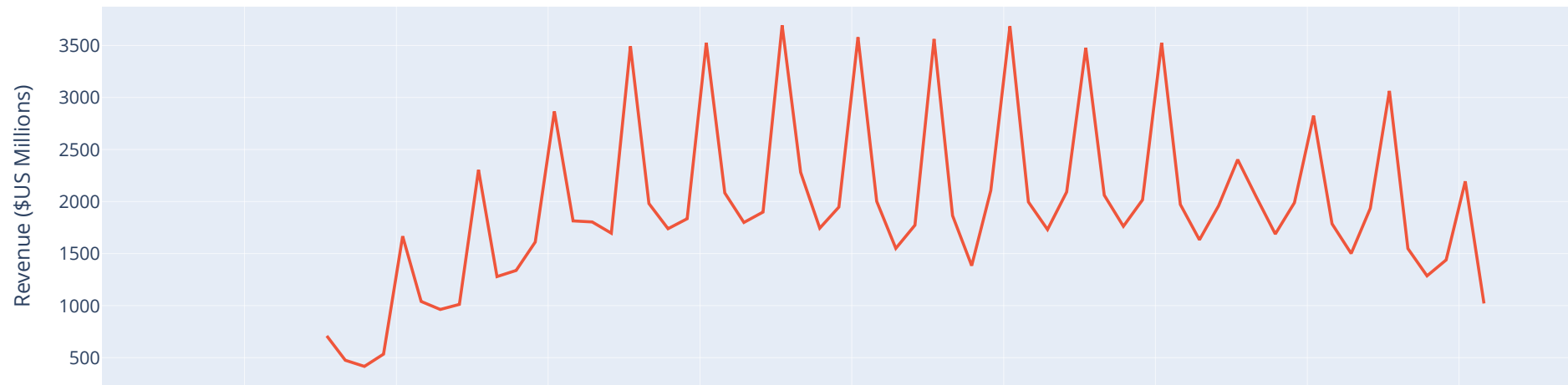
GameStop

Historical Share Price



Date

Historical Revenue



Date

About the Authors:

[Joseph Santarcangelo](#) has a PhD in Electrical Engineering, his research focused on using machine learning, signal processing, and computer vision to determine how videos impact human cognition. Joseph has been working for IBM since he completed his PhD.

Azim Hirjani

Change Log

Date (YYYY-MM-DD)	Version	Changed By	Change Description
2022-02-28	1.2	Lakshmi Holla	Changed the URL of GameStop
2020-11-10	1.1	Malika Singla	Deleted the Optional part
2020-08-27	1.0	Malika Singla	Added lab to GitLab

© IBM Corporation 2020. All rights reserved.