

# Credit Card Transaction Report

Total Revenue

55M

Transaction  
Amount

45M

Total Interest

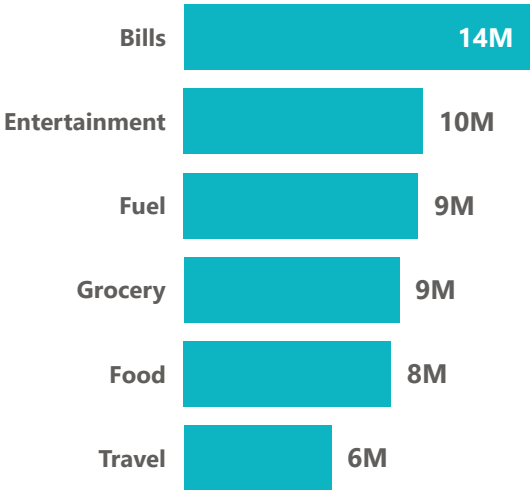
8M

Transaction  
Count

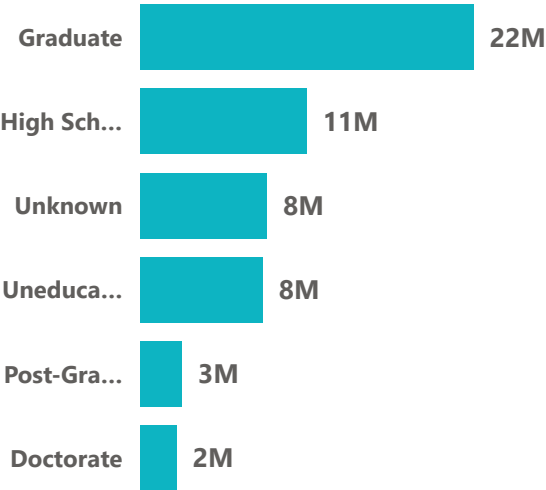
656K

Card_Category	Revenue	Sum of Annual Fees	Sum of Interest_Earned
Blue	46139398	36957875	6495888
Silver	5586332	4586746	812081
Gold	2454072	2024078	373784
Platinum	1135608	953314	161629
Total	55315410	44522013	7843382


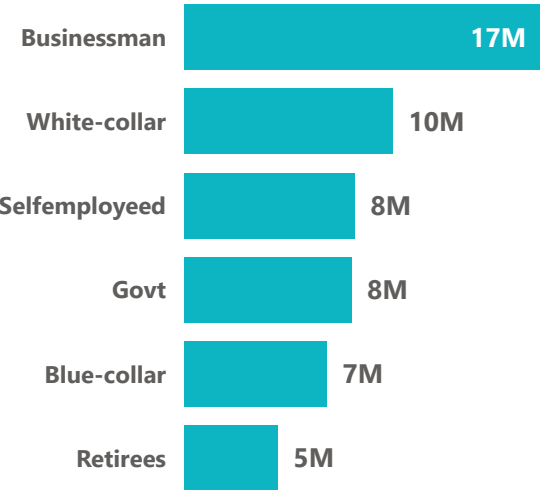
## Revenue by Expenditure Type



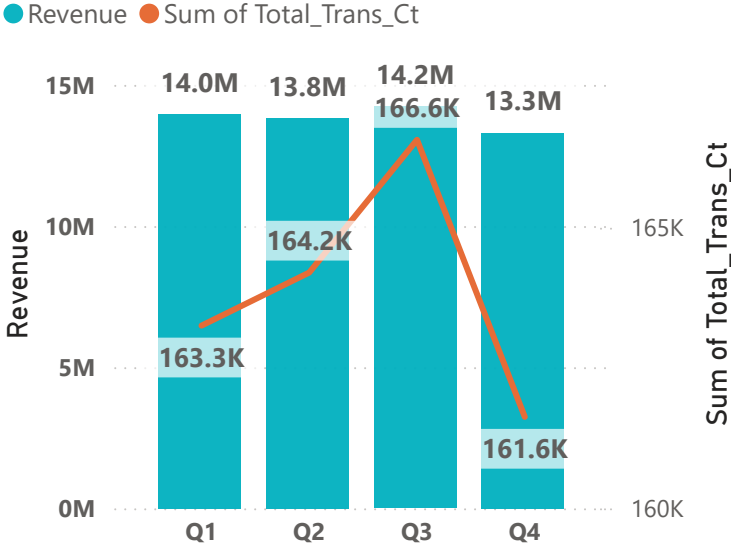
## Revenue by Education



## Revenue by Customer Job



## Qtr Revenue & Transaction Count



Week\_Start\_Date

All

F

M

Silver

Blue

Gold

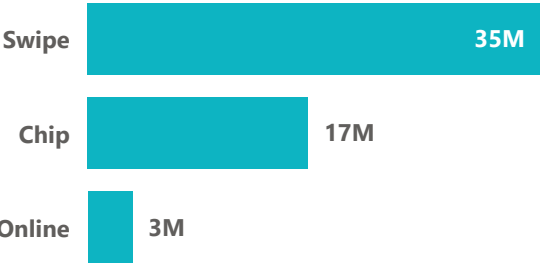
Platinum

Med


Low

High

## Revenue by Use Chip



## Revenue by Card Category



# Credit Card Customer Report

Q4

Q3

Q2

Q1

Week\_Start\_Date

All

Revenue

55M

Income

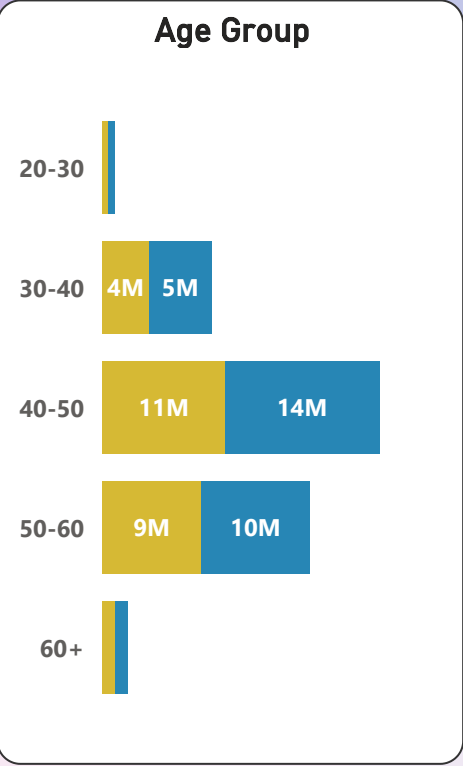
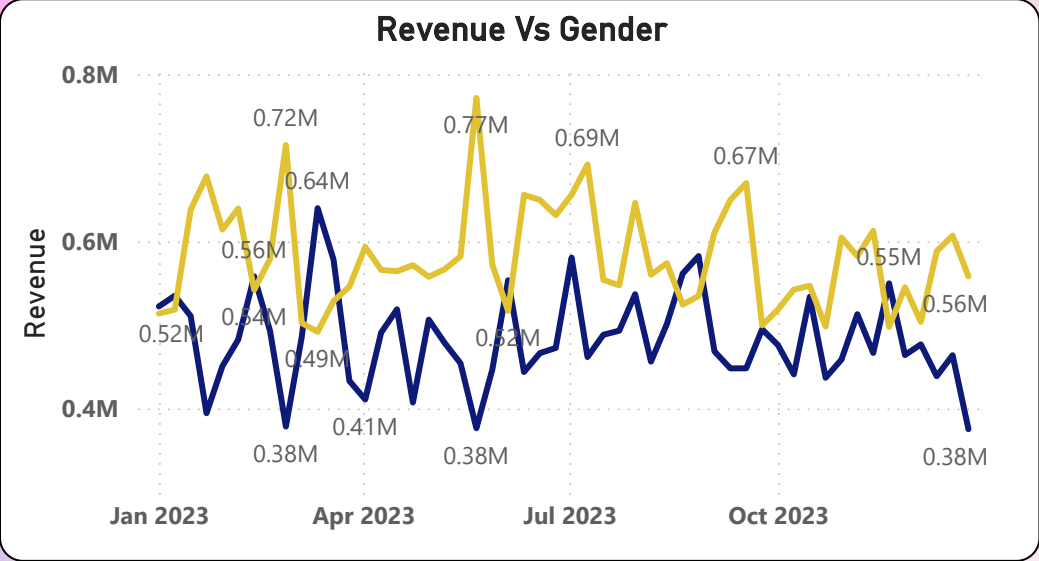
576M

Total Interest

8M

CSS

3.19



M

F

30M

25M

Silver

Blue

Gold

Platinum

Swipe

Online

Chip

Customer_Job	Sum of Revenue	Sum of Interest_Earned	Sum of Income
Retirees	4535184	630359	48675030
Blue-collar	6904279	952801	72262158
Govt	8111701	1160016	88773989
Selfemployed	8261758	1119742	75313288
White-collar	10114656	1441074	103930055
Businessman	17387832	2539390	186959919
Total	55315410	7843382	575914439

