

REVENUE

1688M

filter by booking

☐ Cancelled

☐ Checked Out

☐ No Show

filter city

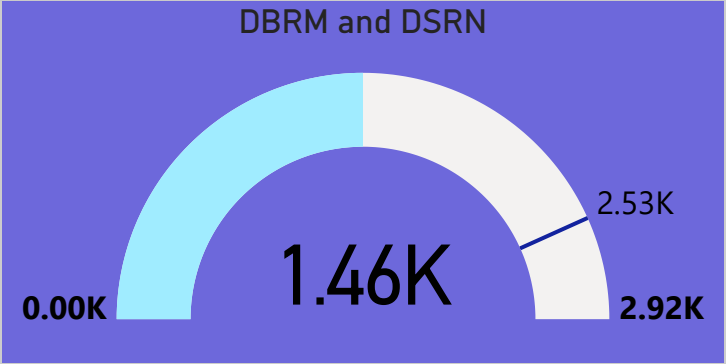
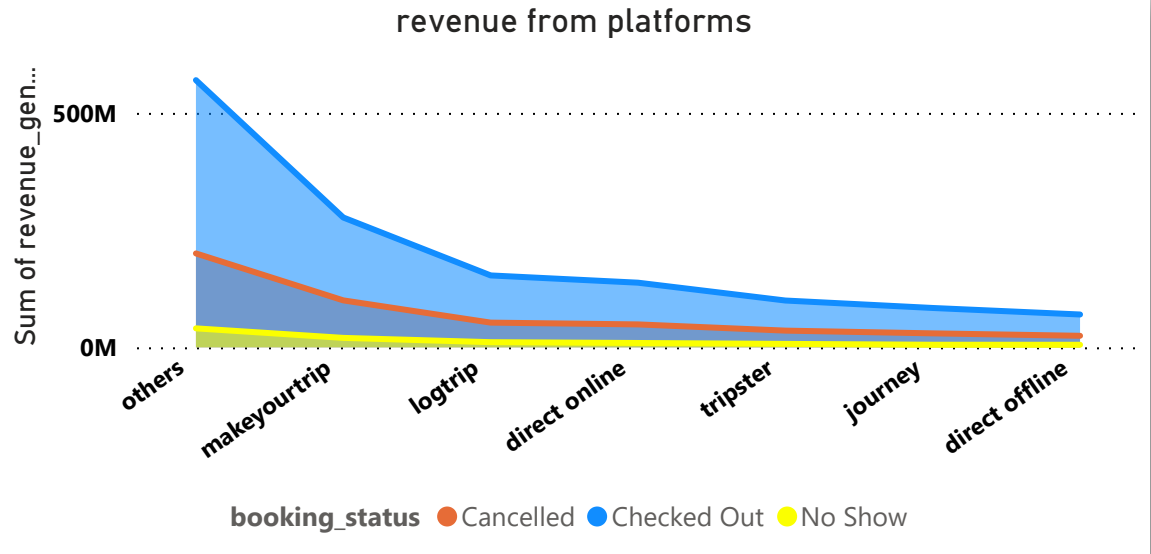
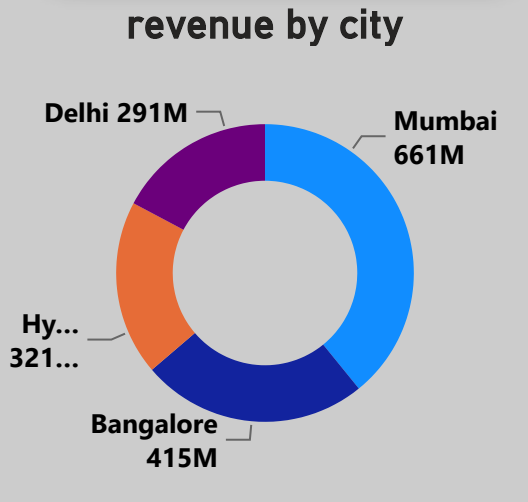
All

filter by property...

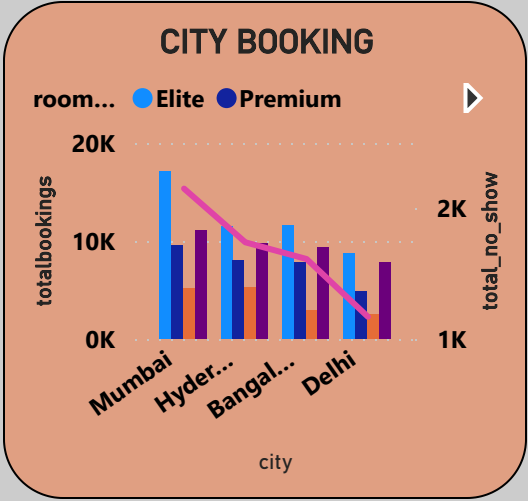
All

NUM OF DAYS

91



days	%occupancy	%realisation	REVPAR	ADR
weekend	62.64%	70.59%	7972	12,725
weekday	55.85%	69.94%	7083	12,682
Total	57.79%	70.14%	7337	12,696



property_name	category	room_class	city	revenue	booking_platf orm	booking_status	avg_rating	DBRM	DSRN	DURN	ADR	REVPAR
Atliq Exotica	Luxury	Elite	Mumbai	22327290	others	Checked Out	4.35	15.49	80.00	15.49	15,835	3067
Atliq Exotica	Luxury	Presidential	Mumbai	19328320	others	Checked Out	4.29	6.27	32.00	6.27	33,850	6637
Atliq Exotica	Luxury	Premium	Mumbai	17444040	others	Checked Out	4.39	8.95	48.00	8.95	21,430	3994
Atliq Palace	Business	Elite	Mumbai	12111480	others	Checked Out	4.25	8.51	44.00	8.51	15,648	3025
Atliq Exotica	Luxury	Standard	Mumbai	11678745	others	Checked Out	4.26	11.20	62.00	11.20	11,461	2070
Atliq Palace	Business	Presidential	Mumbai	11124120	others	Checked Out	4.30	3.65	19.00	3.65	33,506	6434
Atliq Grands	Luxury	Elite	Mumbai	10968570	others	Checked Out	3.03	7.59	50.00	7.59	15,873	2411
Atliq Exotica	Luxury	Elite	Mumbai	9889920	makeyourtrip	Checked Out	4.37	6.85	80.00	6.85	15,875	1359
Atliq City	Business	Elite	Mumbai	9885330	others	Checked Out	3.07	6.95	45.00	6.95	15,641	2414
Total				1687760868			3.62	1,460.87	2,528.00	1,024.64	12,696	7337



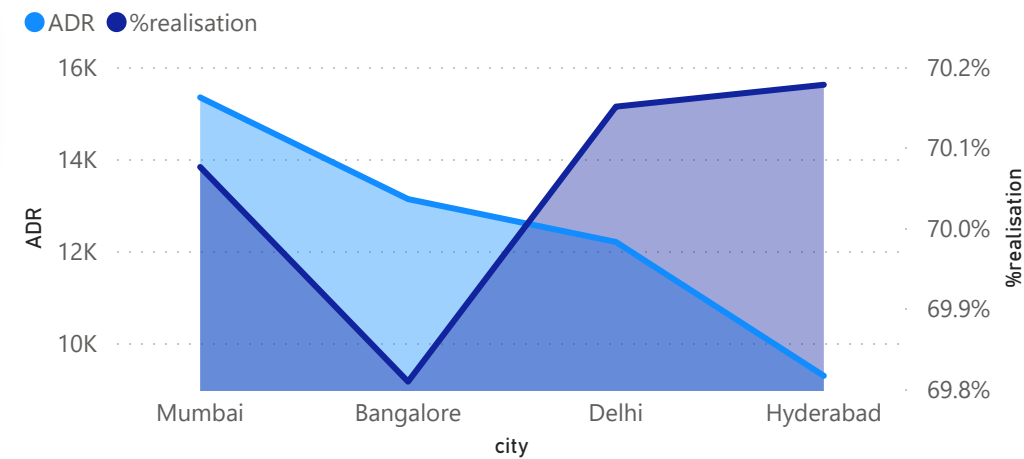
filter by week

23	25	27
24	26	


Total Bookings

44K

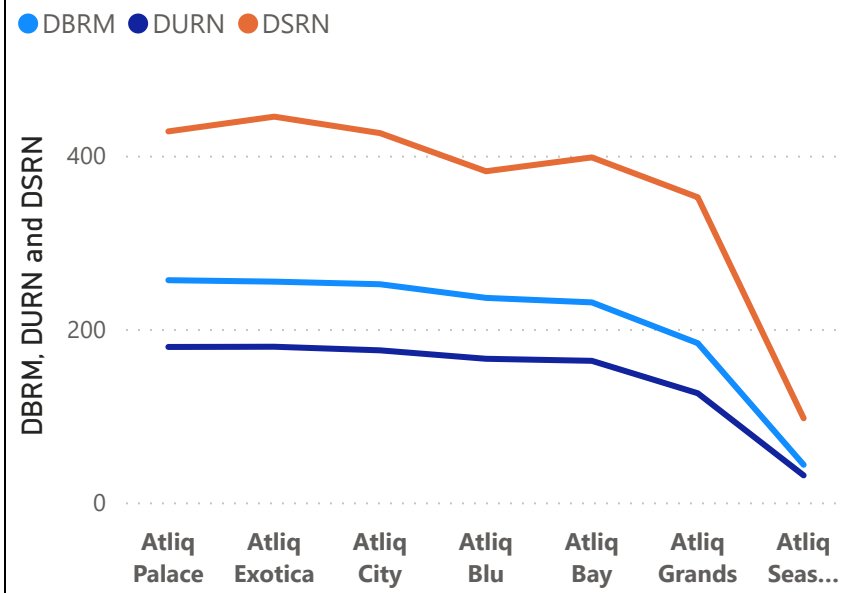
ADR and %realisation by city



ratings given by occupancy



DURN by each property



filter by month

May, 2022

June, 2022

July, 2022

%realisation

70.1% ↑ 1%

DSRN

2.5K ↑ 0%

%occupancy

57.6% ↑ 18%

revenue

0.6bn ↓ -15%

REVPAR

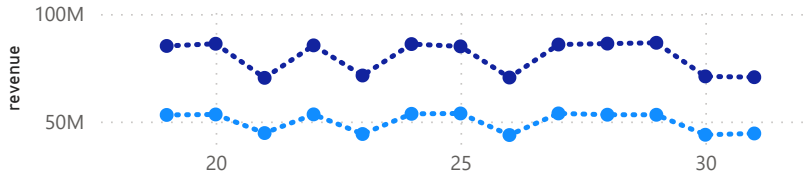
7.3K ↑ 19%

ADR

12.7K ↑ 1%

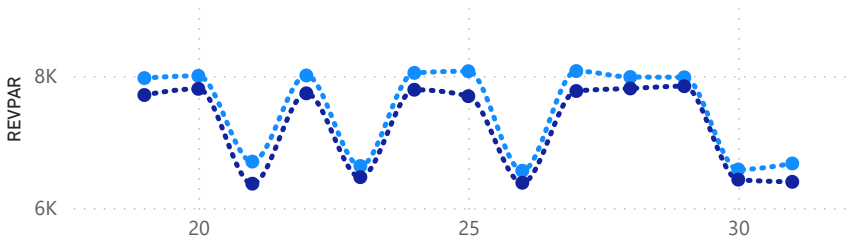
revenue by week

category ● Business ● Luxury



RAVPAR by week

category ● Business ● Luxury



ADR by week

category ● Business ● Luxury

