


# credit card Transaction Report



week\_start\_Date

All

Revenue

57M

Total Interest

8M

Amount

46M

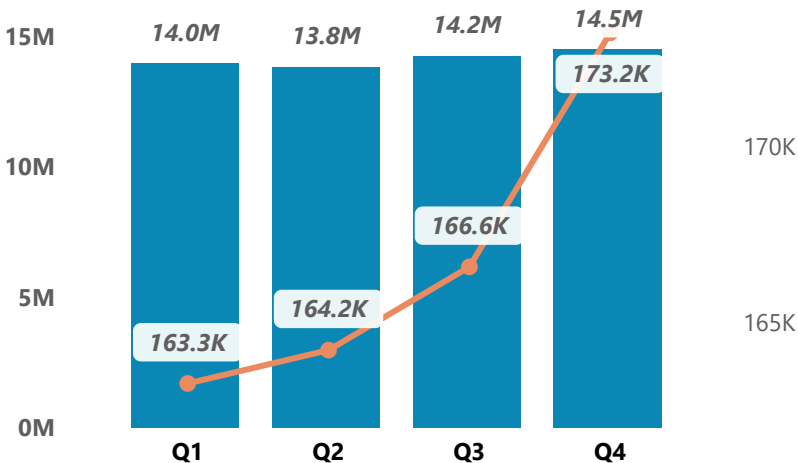
Count

667K

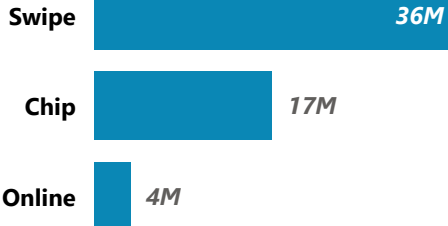
card_category	Sum of Revenue	Sum of total_trans_amt	Sum of interest_earned
Blue	47188612	37840749	6,614,172.62
Silver	5659109	4647596	821,922.98
Gold	2533682	2091362	384,755.16
Platinum	1135608	953314	161,629.05
Total	56517011	45533021	7,982,479.81

QTR Revenue and total trans count

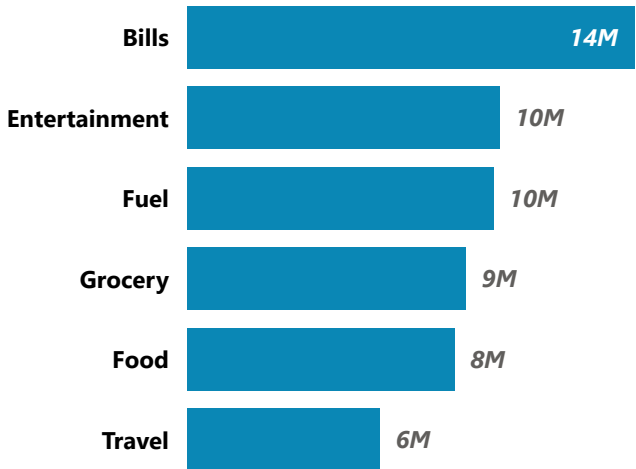
Sum of Revenue Sum of total\_trans\_ct



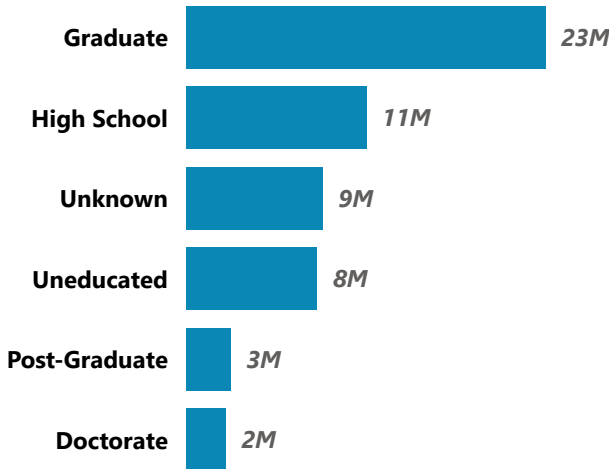
Revenue by use chip



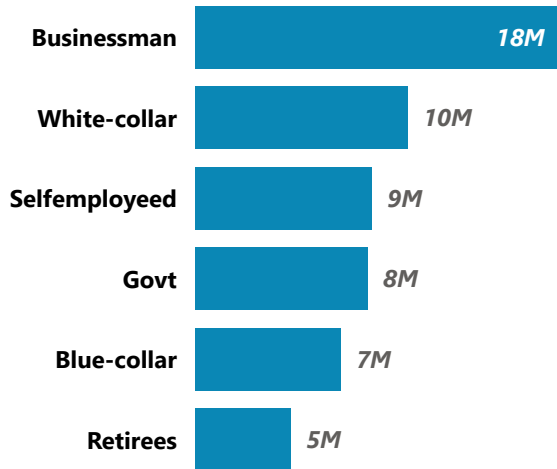
Revenue by Expenditure Type



Revenue by Education level



Revenue by Customer Job



Revenue by card category

