


2019 RT-Thread 物联网操作系统

学习永无止境~

——杰杰

本讲义所有权归杰杰所有



关于我

一个梦想成为物联网全栈工程师的小菜鸟~


博客: <https://jiejietop.cn>

CSDN: <https://blog.csdn.net/jiejie MCU>

GitHub : <https://github.com/jiejieTop>



+ 个人公众号



目录

01

线程状态

02

线程状态迁移

03

rt_thread_suspend()

04

rt_thread_resume()

05

线程设计要点

06

实验

01. 线程的状态

初始态 (RT_THREAD_INIT)

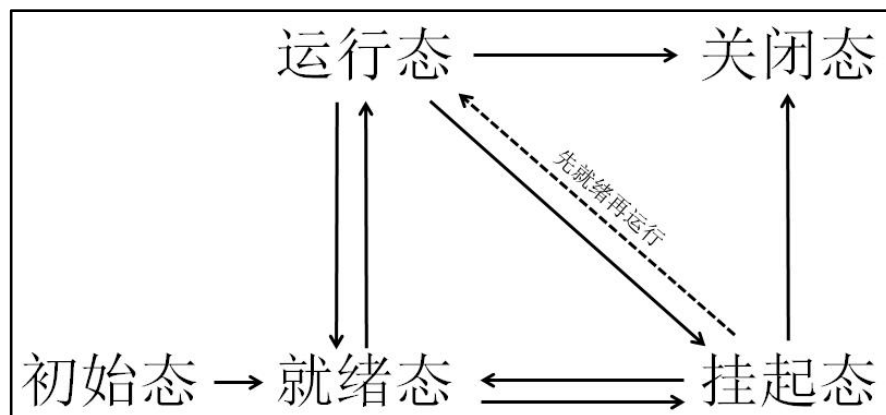
就绪态 (RT_THREAD_READY)

运行态 (RT_THREAD_RUNNING)

挂起态 (RT_THREAD_SUSPEND) 、 阻塞状态 (RT_THREAD_BLOCK)

关闭态 (RT_THREAD_CLOSE)

02. 线程状态迁移



03. 线程挂起 rt_thread_suspend()

线程挂起可以由多种方法实现：线程调用rt_thread_delay()、rt_thread_suspend()等函数接口可以使得线程主动挂起，放弃CPU使用权，当线程调用rt_sem_take()，rt_mb_recv()等函数时，资源不可使用也会导致调用线程被动挂起。

04. 线程恢复 `rt_thread_resume()`

让挂起的线程重新进入就绪状态，恢复的线程会保留挂起前的状态信息，在恢复的时候根据挂起时的状态继续运行。如果被恢复线程在所有就绪态线程中，位于最高优先级链表的第一位，那么系统将进行线程上下文的切换。

05. 线程设计要点

中断上下文环境：不能使用挂起当前线程的操作，不允许调用任何会阻塞运行的API函数接口。

线程上下文环境：线程中不允许出现死循环（此处的死循环是指没有不带阻塞机制的线程循环体），将紧急的处理事件的线程优先级设置得高一些。

空闲线程：空闲钩子函数、回收删除的线程。

空闲钩子函数不允许出现阻塞线程的情况，也不允许出现死循环。

线程的执行时间：程序运行时间、周期。

06. 写代码做实验

创建两个线程，按下按键就挂起线程

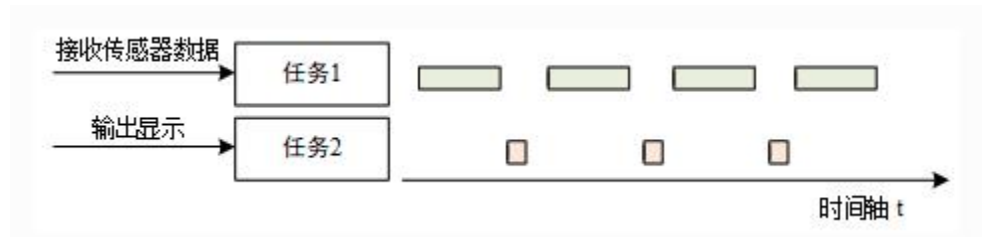

THANKS



01

线程的概念

把一个复杂的应用分解成多个小的、可调度的、序列化的程序单元，当合理地划分线程并正确地执行。



02. 线程的概念

线程是 RT-Thread 中最基本的调度单位，它描述了一个线程执行的运行环境，也描述了这个线程所处的优先级。

线程执行时的运行环境称为上下文。

无限循环模式：

```
void thread_entry(void* parameter)
{
    while (1)
    {
        /* 等待事件的发生 */
        /* 对事件进行服务、进行处理 */
    }
}
```

顺序执行或有限次循环模式：

```
void thread_entry(void* parameter)
{
    /* 处理事务 #1 */
    ...
    /* 处理事务 #2 */
    ...
    /* 处理事务 #3 */
}
```

此类线程不会循环或不会永久循环，而是“一次性”线程，一定会被执行完毕。在执行完毕后，线程将被系统自动删除。

线程中必须出现阻塞情况，以让出CPU使用权。

03. 线程控制块

通常我们认为线程控制块就是线程的身份证。

线程控制块就是一个结构体，里面有非常多的成员，这些成员共同描述了线程的全部信息

代码：https://github.com/jiejieTop/RT-Thread_Demo

04. 线程栈

RT-Thread 线程具有独立的栈空间，当进行线程切换时，会将当前线程的上下文存在栈中，当线程要恢复运行时，再从栈中读取上下文信息，进行恢复。

线程栈的增长方向是芯片构架密切相关的（比如stm32就是向下增长的）。



04. 线程栈

Cortex-M3 权威指南

第 3 章

向下生长的满栈”模型。栈指针 SP 指向最后一个被压入栈的 32 位数值。在下一次压栈时，SP 先自减 4，再存入新的数值

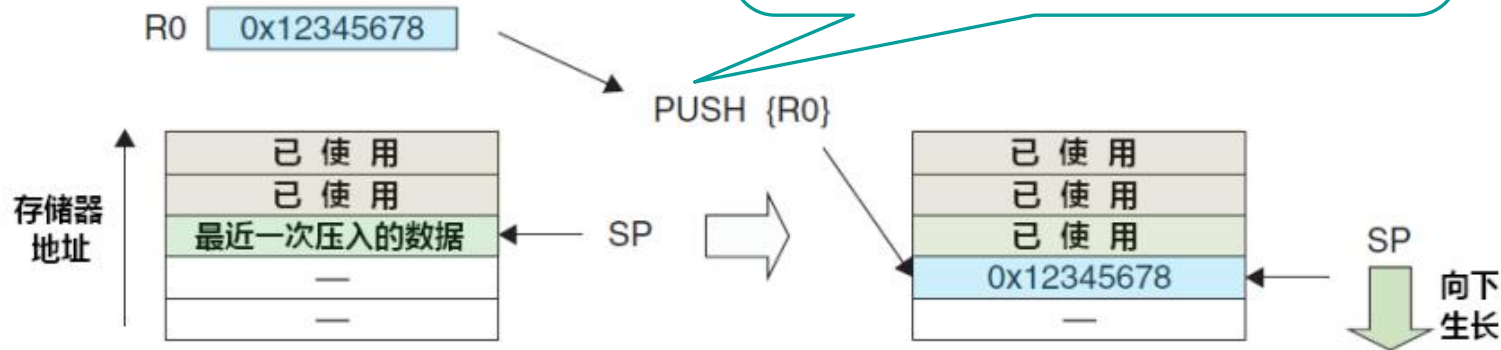


图 3.13 Cortex-M3 堆栈的 PUSH 实现方式

POP 操作刚好相反：先从 SP 指针处读出上一次被压入的值，再把 SP 指针自增 4。

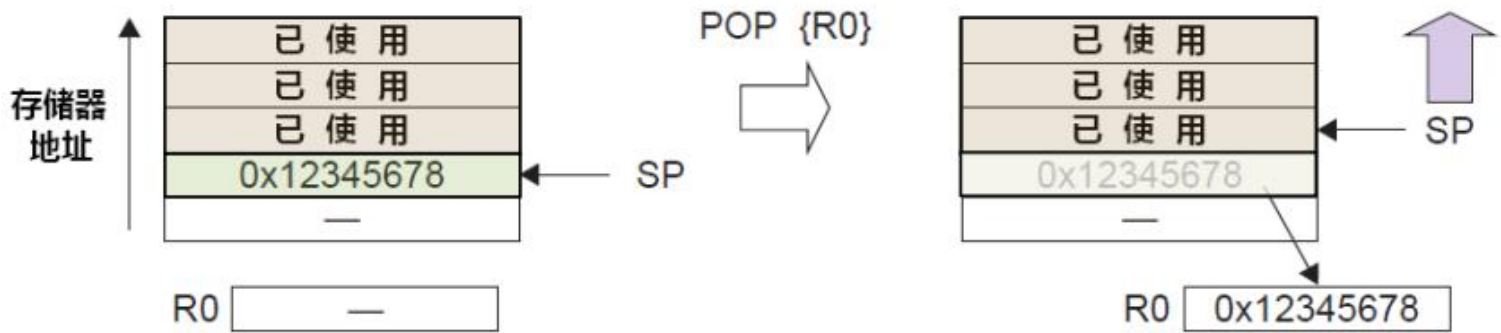


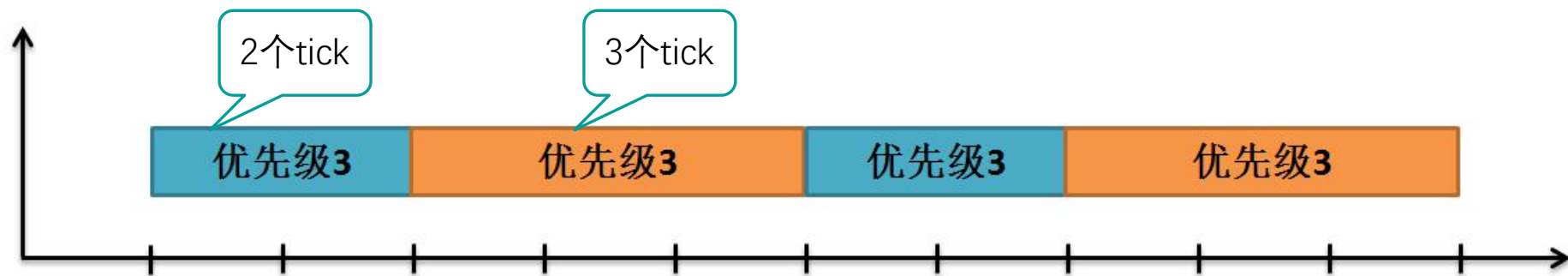
图 3.14 Cortex-M3 堆栈的 POP 实现方式

05. 线程优先级

RT-Thread 线程的优先级是表示线程被调度的优先程度。每个线程都具有优先级，线程越重要，赋予的优先级就应越高，线程被调度的可能才会越大。

RT-Thread 最大支持 256 个线程优先级 (0~255)，数值越小的优先级越高，0 为最高优先级。最低优先级默认分配给空闲线程使用。

06. 线程时间片



相同优先级下时间片才有效。

THANKS



Thanks.
And Your Slogan Here.

Speaker name and title

www.islide.cc

THANKS



Thanks.
And Your Slogan Here.

Speaker name and title

www.islide.cc

THANKS



02

Section Header Here

Supporting text here.

When you copy & paste, choose "keep text only" option.



Click to edit Master title style



*地图素材来源于国家测绘局
审图号: GS(2008)1503号

01

Text here

- Supporting text here.
 - You can use the icon library in iSlide (www.islide.cc) to filter and replace existing icon elements with one click.
-

02

Text here

- Supporting text here.
 - You can use the icon library in iSlide (www.islide.cc) to filter and replace existing icon elements with one click.
-

03

Text here

- Supporting text here.
- You can use the icon library in iSlide (www.islide.cc) to filter and replace existing icon elements with one click.

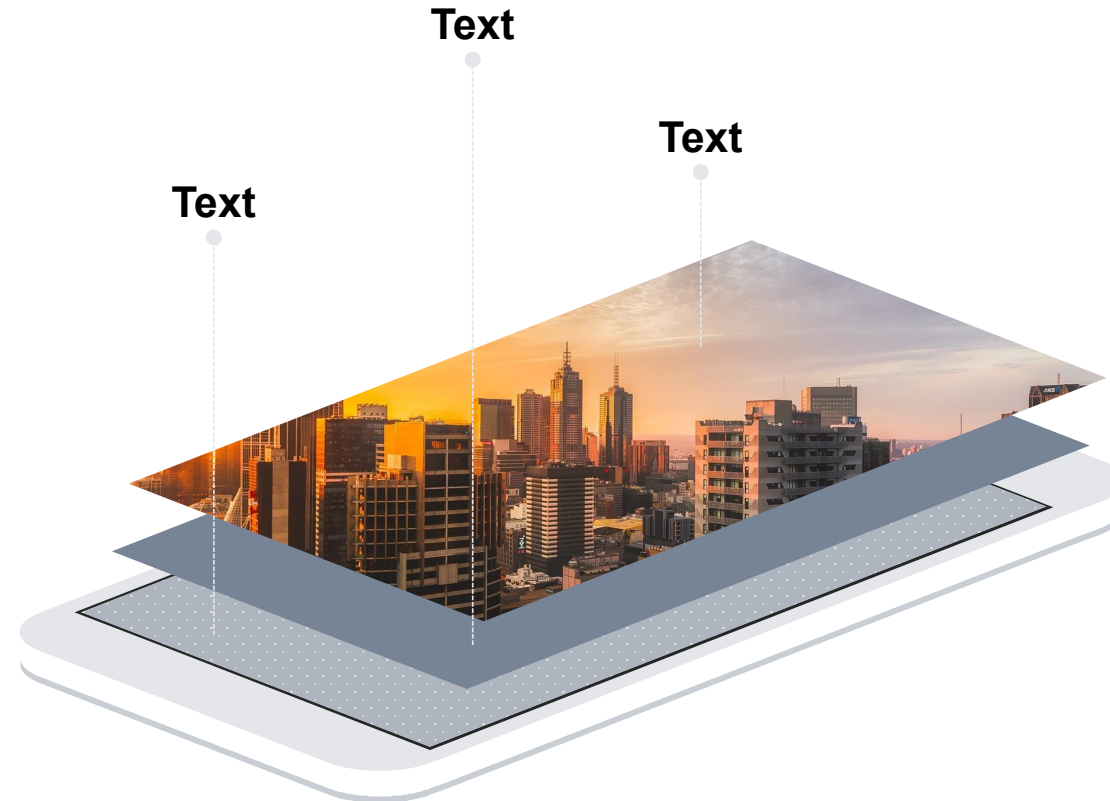
Click to edit Master title style

Text here

Copy paste fonts. Choose the only option to retain text.....

Copy paste fonts. Choose the only option to retain text.....

Copy paste fonts. Choose the only option to retain text.....



Text here

Copy paste fonts. Choose the only option to retain text.....

Copy paste fonts. Choose the only option to retain text.....


Copy paste fonts. Choose the only option to retain text.....

Click to edit Master title style

Unified fonts make reading more fluent.

Theme color makes PPT more convenient to change.

Adjust the spacing to adapt to Chinese typesetting, use the reference line in PPT.



Text here

- Supporting Text here.
 - You can use the icon library in iSlide (www.islide.cc) to filter and replace existing icon elements with one click.
-



Text here

- Supporting Text here.
- You can use the icon library in iSlide (www.islide.cc) to filter and replace existing icon elements with one click.

03

Section Header Here

Supporting text here.

When you copy & paste, choose "keep text only" option.



Click to edit Master title style

Text here



- Copy paste fonts. Choose the only option to retain text.
-



Text here

- Copy paste fonts. Choose the only option to retain text.
-

Text here

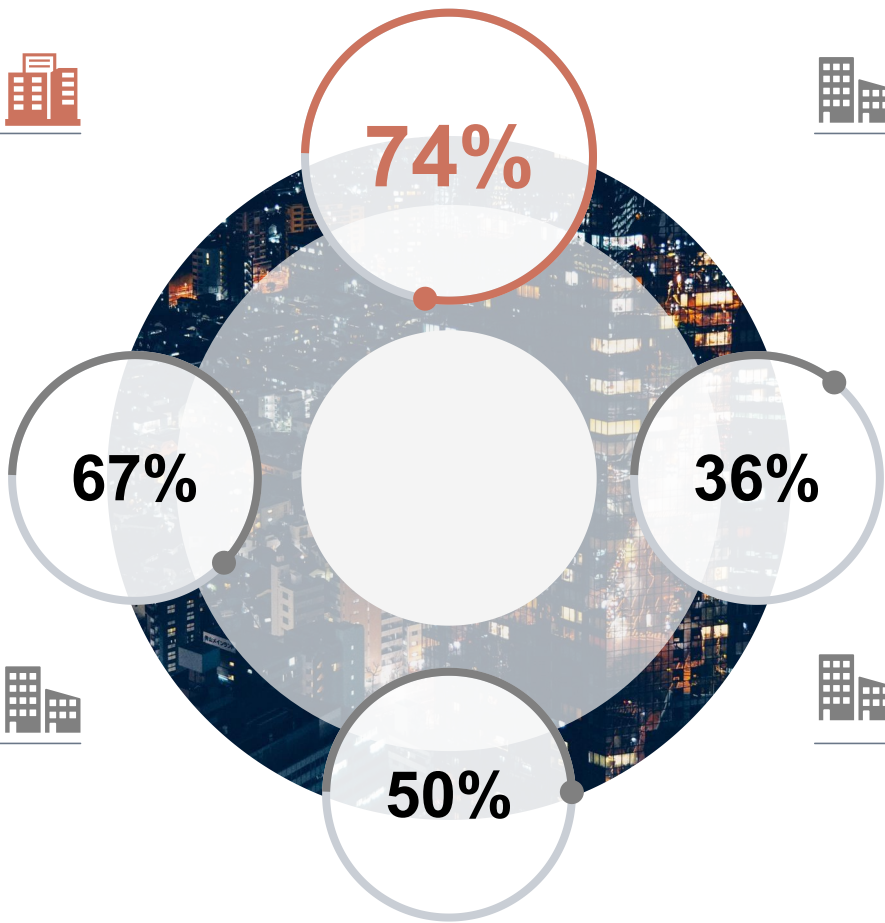


- Copy paste fonts. Choose the only option to retain text.
-

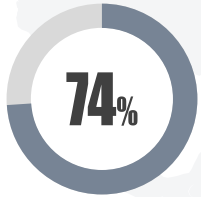


Text here

- Copy paste fonts. Choose the only option to retain text.
-



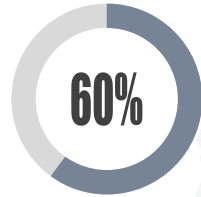
Click to edit Master title style



Text here

Copy paste fonts. Choose the only option to retain text.

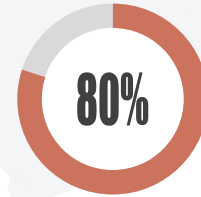
.....



Text here

Copy paste fonts. Choose the only option to retain text.

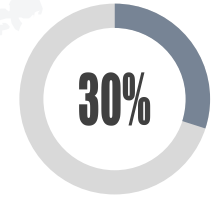
.....



Text here

Copy paste fonts. Choose the only option to retain text.

.....



Text here

Copy paste fonts. Choose the only option to retain text.

.....

Click to edit Master title style

Text here	Supporting text here																											
	1	2	3	4	5	6	7	8	9	10	11	12	13	14	15	16	17	18	19	20	21							
Text here																												
Text here																												
Text here																												
Text here																												
Text here																												
Text here																												

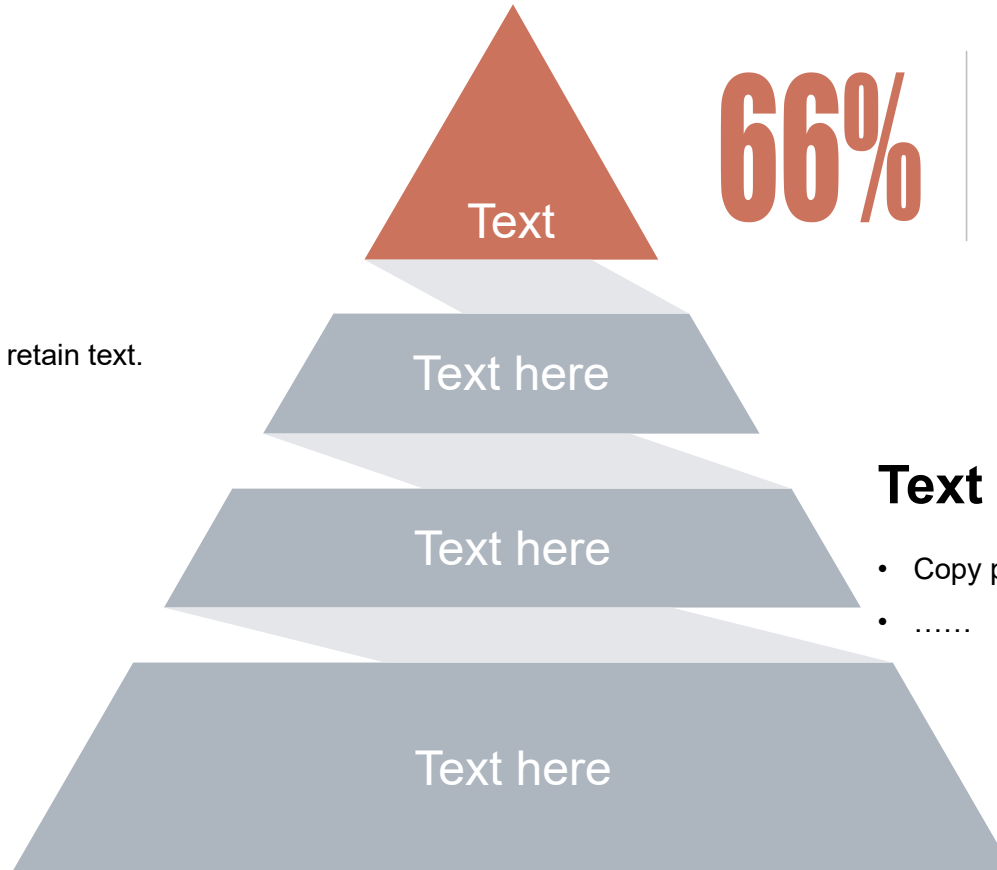
Click to edit Master title style

Text here

- Copy paste fonts. Choose the only option to retain text.
-

Text here

- Copy paste fonts. Choose the only option to retain text.
-



66%

Text here

- Copy paste fonts. Choose the only option to retain text.
-

Text here


- Copy paste fonts. Choose the only option to retain text.
-

04

Section Header Here

Supporting text here.

When you copy & paste, choose "keep text only" option.



Click to edit Master title style



Text here

Copy paste fonts. Choose the only option to retain text.....

Text here

Copy paste fonts. Choose the only option to retain text.....

Text here

Copy paste fonts. Choose the only option to retain text.....

Text here

Copy paste fonts. Choose the only option to retain text.....

Click to edit Master title style

Text here

- Supporting text here.
-

Text here

- Supporting text here.
-

Text here

- Copy paste fonts. Choose the only option to retain text.
-



Text here

- Copy paste fonts. Choose the only option to retain text.
-

Text here

- Supporting text here.
-

Click to edit Master title style



Text here

Unified fonts make reading more fluent.

Theme color makes PPT more convenient to change.

Adjust the spacing to adapt to Chinese typesetting, use
the reference line in PPT.

Text here

Unified fonts make reading more fluent.

Theme color makes PPT more convenient to change.

Adjust the spacing to adapt to Chinese typesetting, use
the reference line in PPT.

Click to edit Master title style


Text Here	Text Here	Text Here	Text Here
Text		Text Here	Supporting text here
Text		Text Here	Supporting text here
Text		Text Here	Supporting text here
Text		Text Here	Supporting text here
Text		Text Here	Supporting text here
Text		Text Here	Supporting text here
Text		Text Here	Supporting text here
Text		Text Here	Supporting text here
Text		Text Here	Supporting text here

05

Section Header Here

Supporting text here.

When you copy & paste, choose "keep text only" option.



Click to edit Master title style

Text here

Unified fonts make reading more fluent.

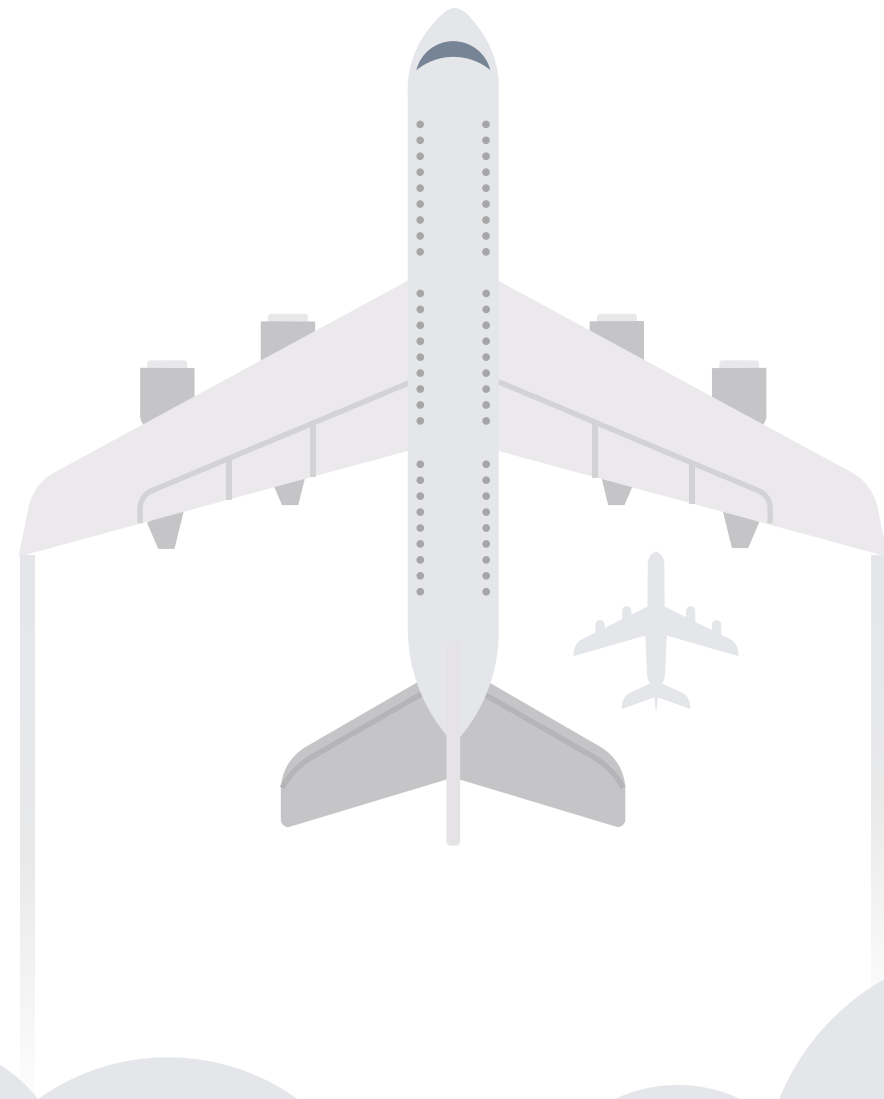
Theme color makes PPT more convenient to change.

Adjust the spacing to adapt to Chinese typesetting, use the reference line in PPT.

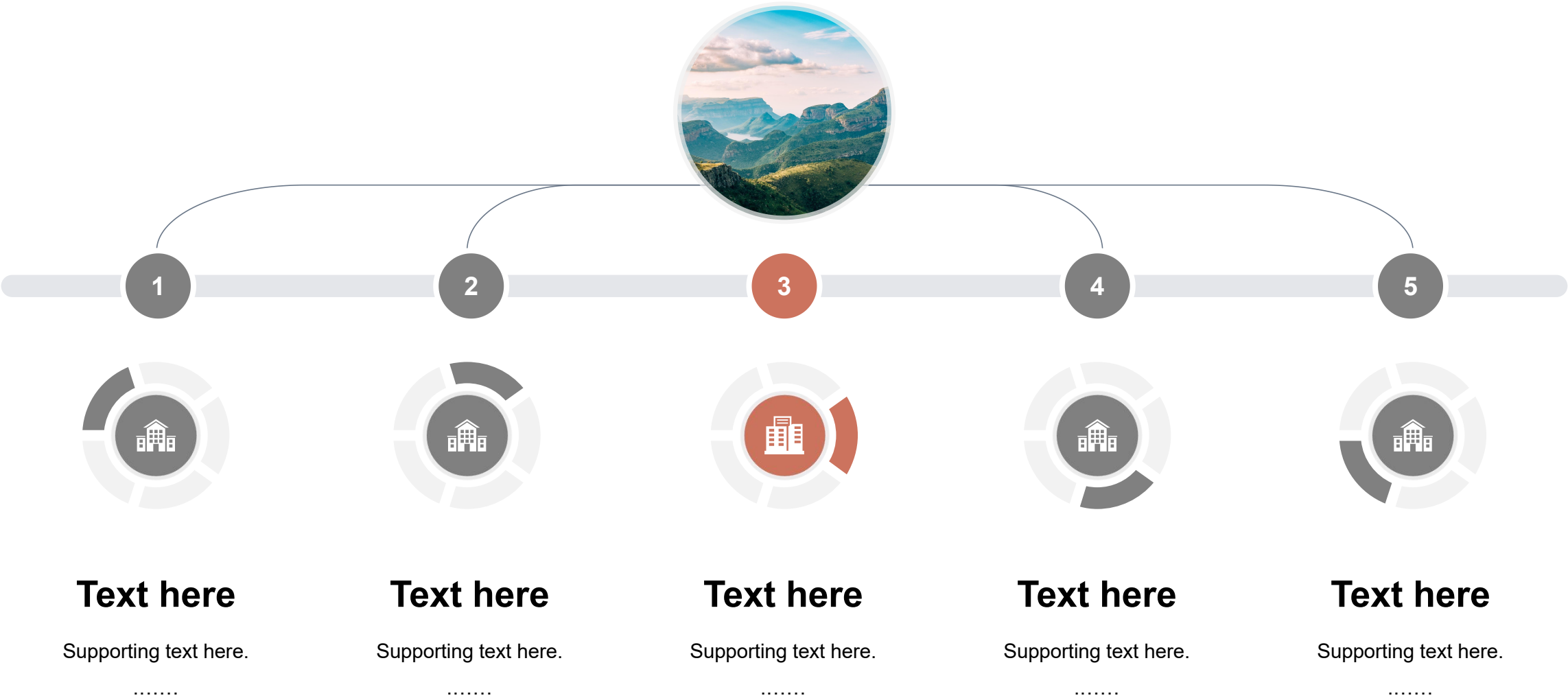


Text here

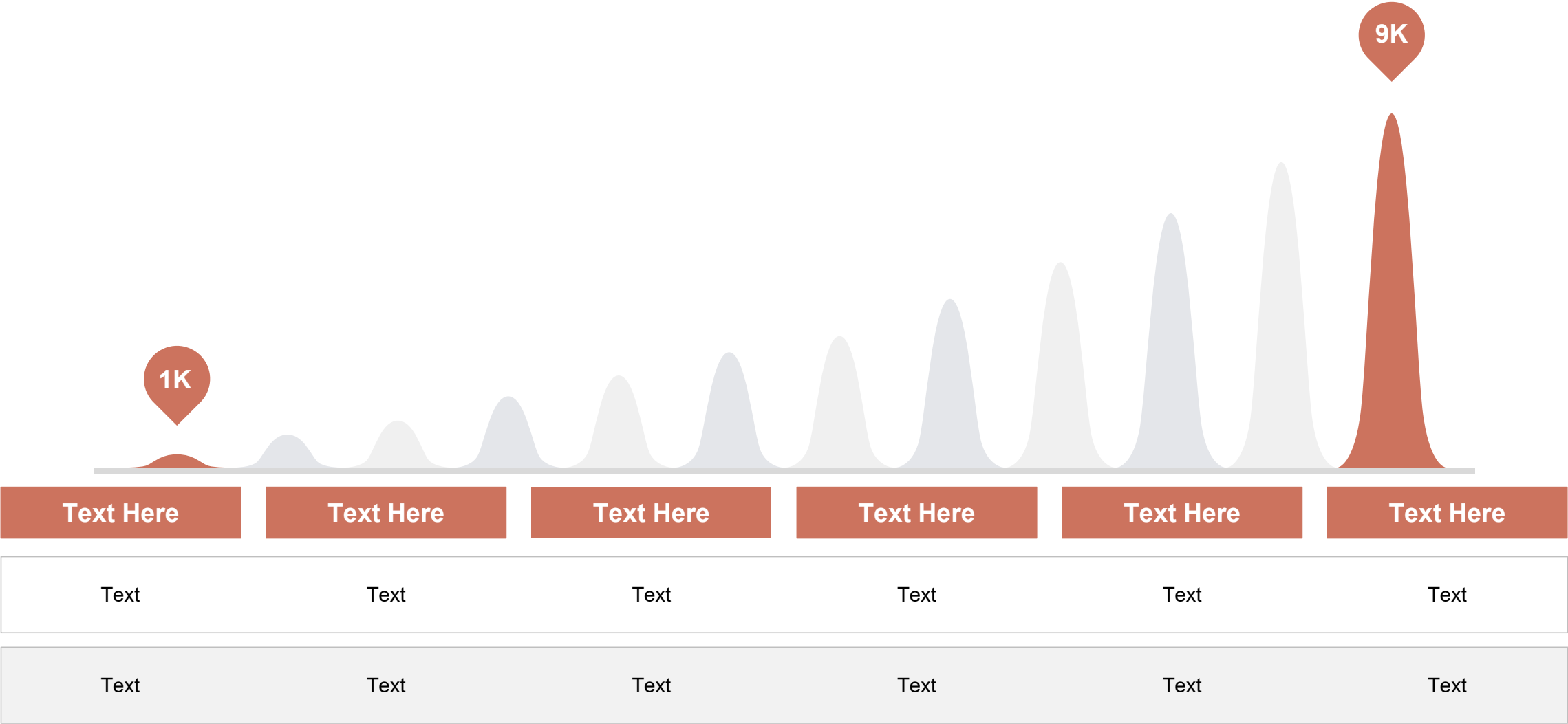
- Supporting text here.
- When you copy & paste, choose "keep text only" option.



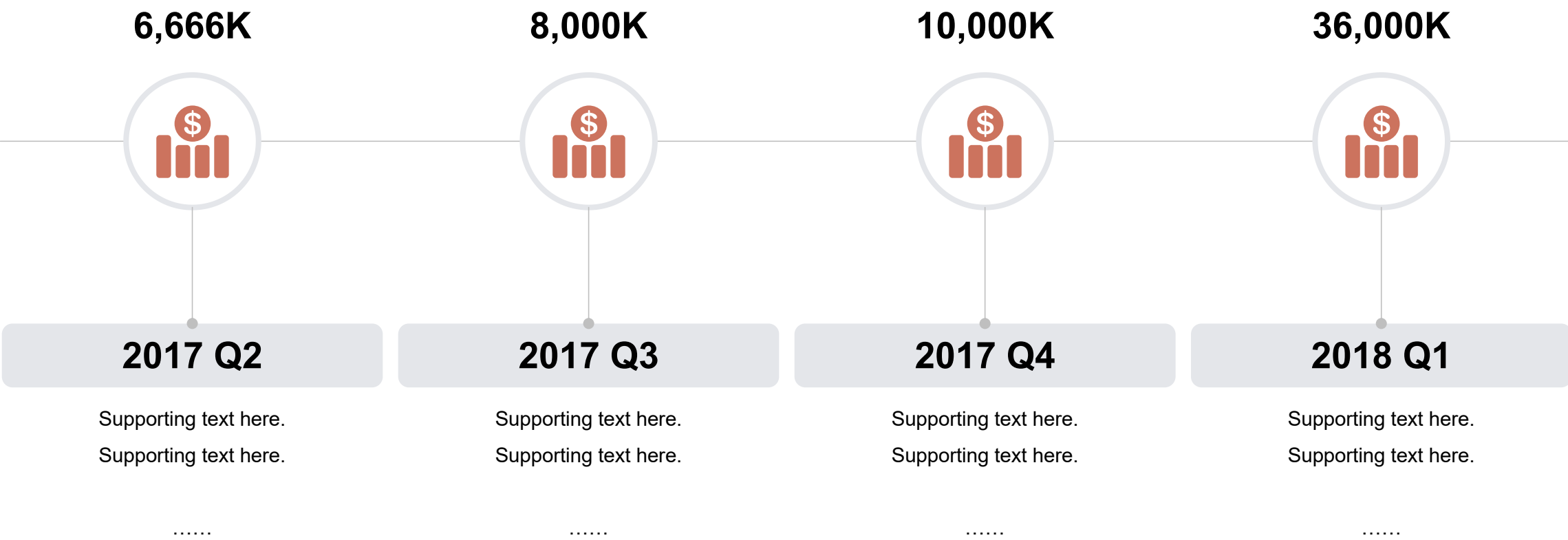
Click to edit Master title style



Click to edit Master title style



Click to edit Master title style



06

Section Header Here

Supporting text here.

When you copy & paste, choose "keep text only" option.

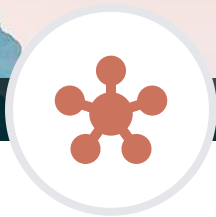


Click to edit Master title style



Text here

Text	Text	Text
Text	Text	Text



Text here

Text	Text	Text
------	------	------



Text here

Text	Text	Text
Text	Text	Text

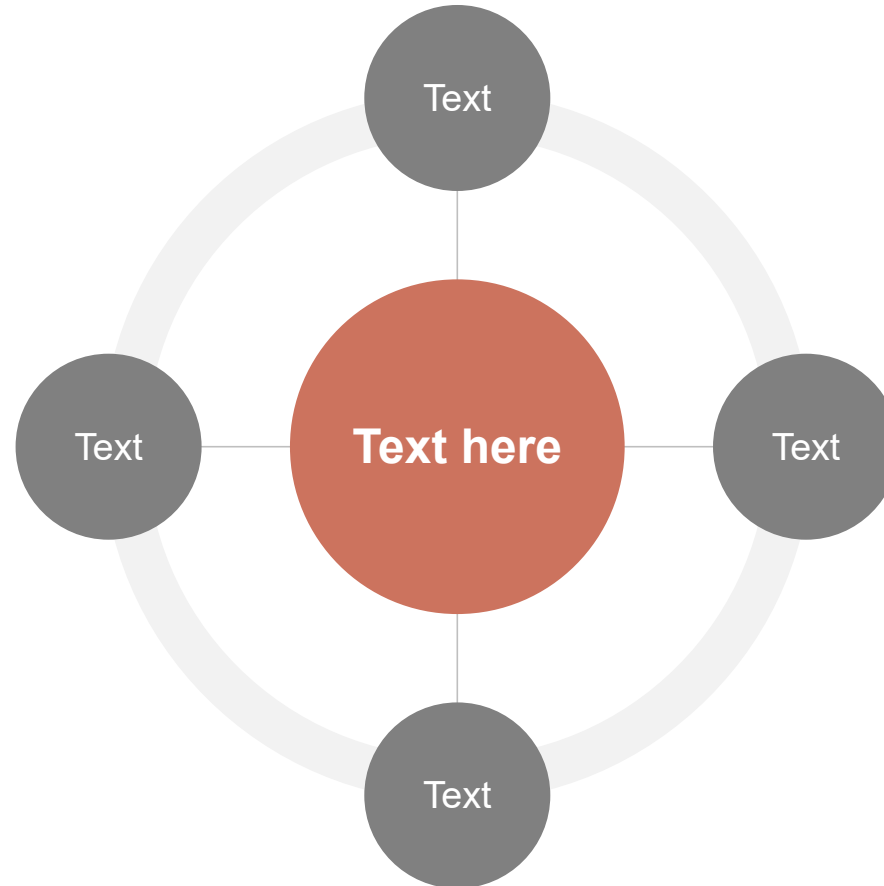
Click to edit Master title style

Text here

Copy paste fonts. Choose the only option to retain text.....

Text here

Copy paste fonts. Choose the only option to retain text.....



Text here

Copy paste fonts. Choose the only option to retain text.....

Text here

Copy paste fonts. Choose the only option to retain text.....

Click to edit Master title style

Text Here

Text Here

Text Here

Text Here

Text

Text

Text

Text

Text


Text

Text

Text

Supporting text here

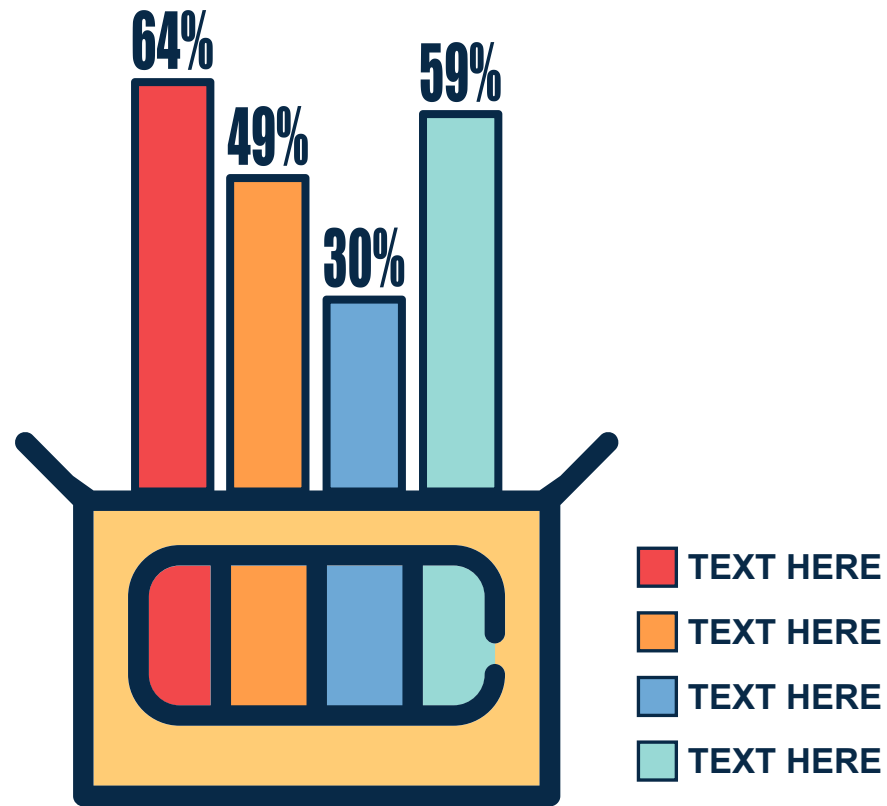
Click to edit Master title style



Unified fonts make reading more fluent. Theme color makes PPT more convenient to change. Adjust the spacing to adapt to Chinese typesetting, use the reference line in PPT. Unified fonts make reading more fluent. Theme color makes PPT more convenient to change. Adjust the spacing to adapt to Chinese typesetting, use the reference line in PPT.

.....

Click to edit Master title style



Thanks.
And Your Slogan Here.

Speaker name and title

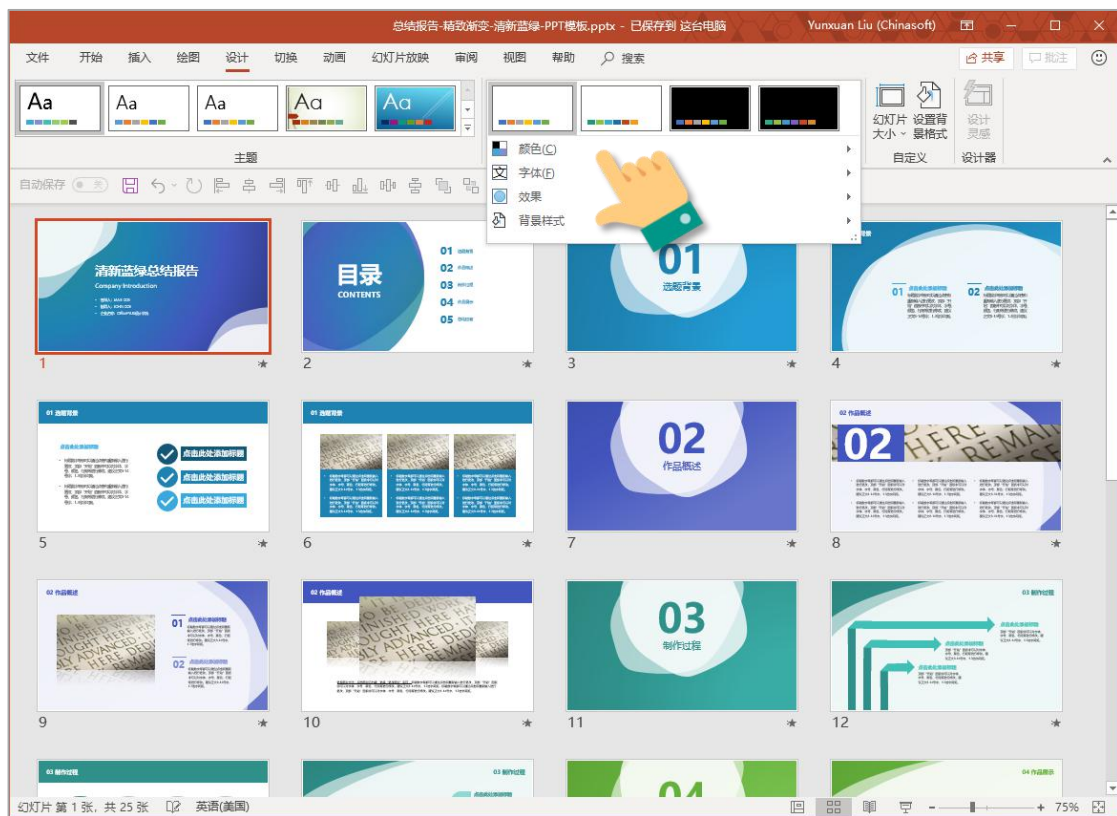
www.islide.cc

THANKS

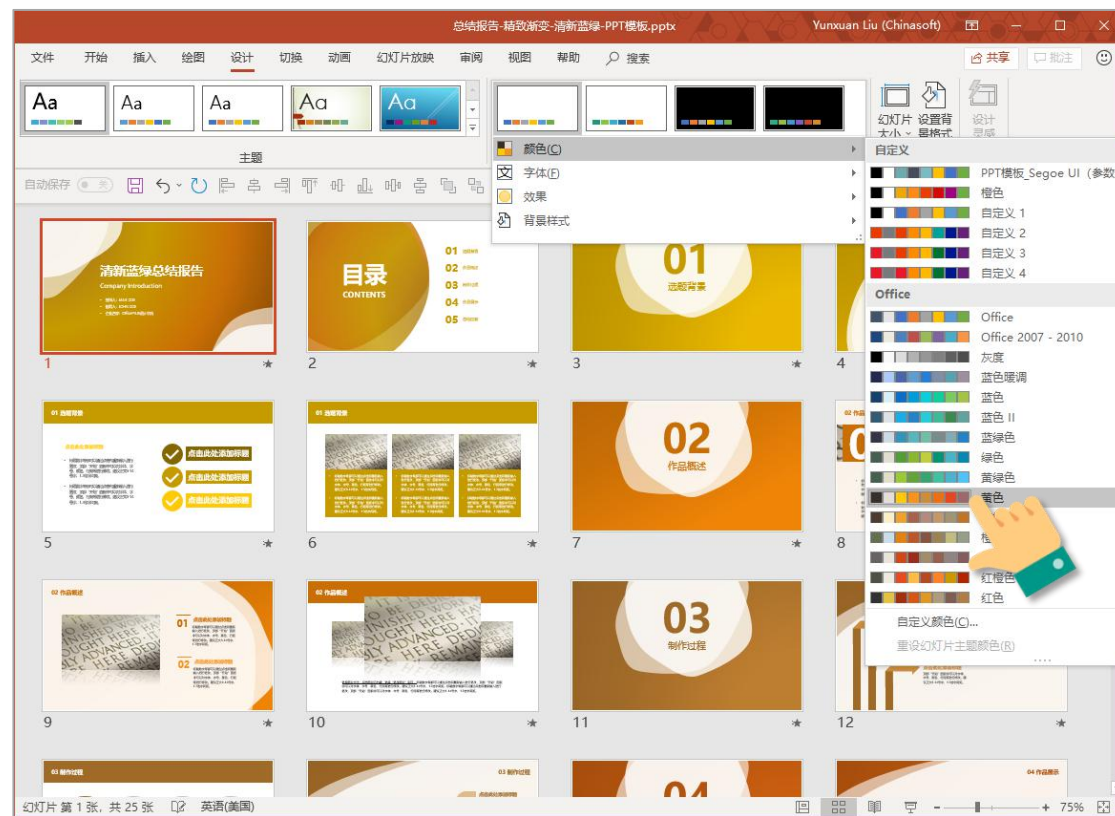


模板使用技巧 1

一键调整模板颜色



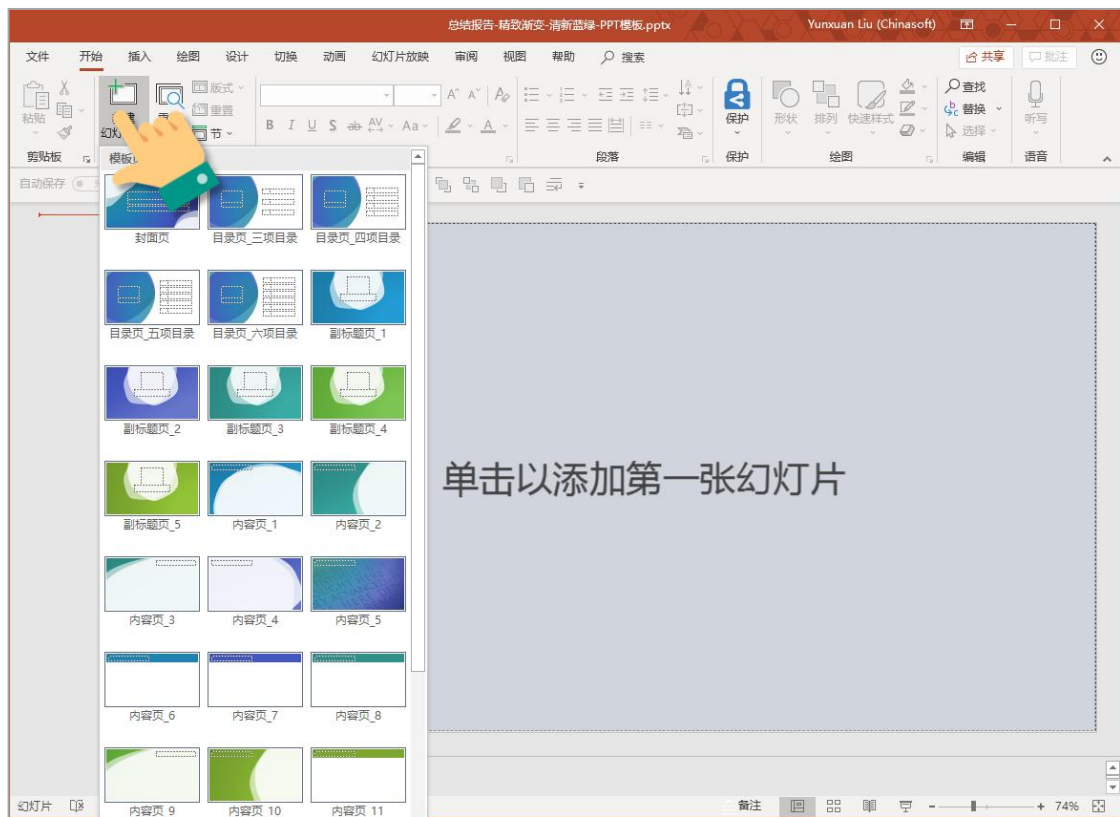
1. 选择“设计” - “变体” - “颜色”；



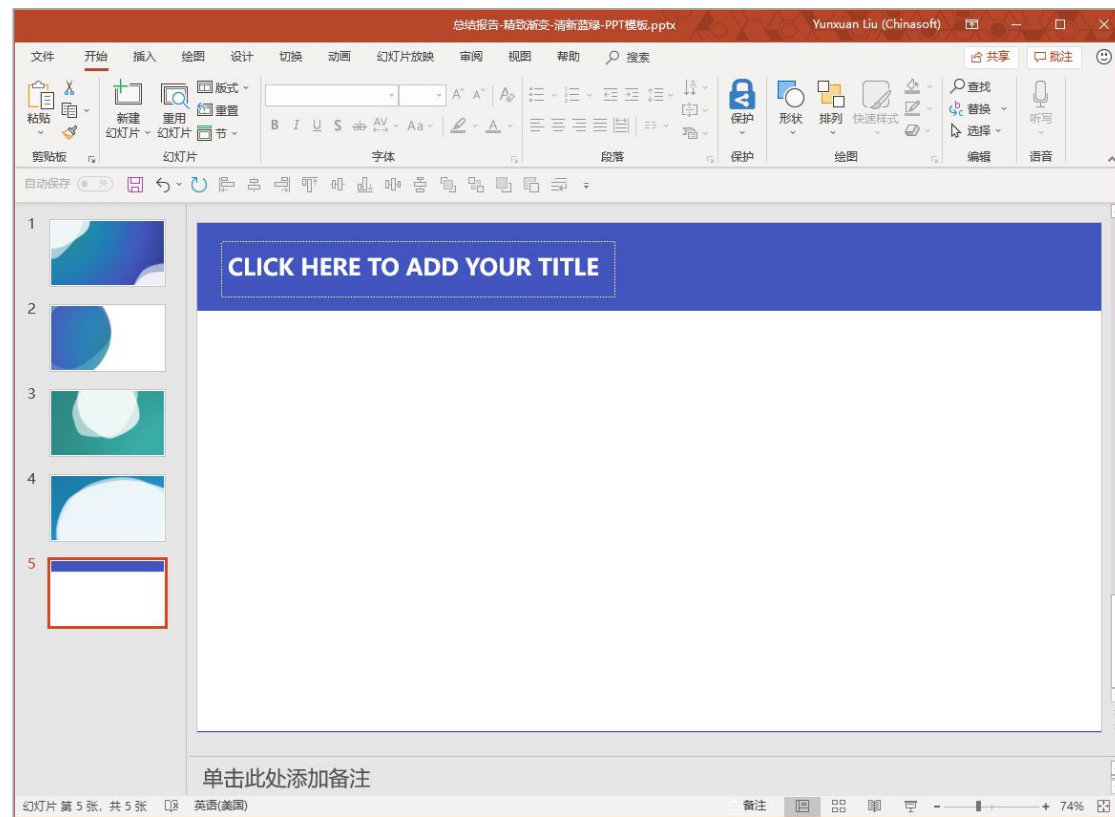
2. 选择你喜欢的颜色搭配，模板一秒调整为你选颜色。

模板使用技巧 2

随时添加模板样式



1. 选择“开始” - “新建幻灯片”；



2. 选择你需要的页面，如封面页，目录页，副标题页，内容页等...

使用 iSlide PPT插件

为您节省90%的PPT设计时间

iSlide add-in saves you 70% time in making PowerPoint slides.



www.islide.cc



PPT “一键” 美化神器
180K+专业PPT素材资源下载
让PPT设计简单起来!

All-in-One PowerPoint Optimization Add-in
180K+ Professional PowerPoint Resources
Make Presentation Design Easy

www.islide.cc



关注官方微信公众号
Contact us at support@islide.cc



扫码领取 1 个月试用会员

iSlide 版权声明 COPYRIGHT NOTICE

本素材由iSlide 提供

iSlide 尊重知识产权并注重保护用户享有的各项权利。郑重提醒您：

iSlide 插件中提供的任何信息内容的所有权、知识产权归其原始权利人或权利受让人所有，您免费/购买获得的是信息内容的使用权，并受下述条款的约束；

1. 您仅可以个人非商业用途使用该等信息内容，不可将信息内容的全部或部分用于出售，或以出租、出借、转让、分销、发布等其他任何方式供他人使用；
2. 禁止在接入互联网或移动互联网的任何网站、平台、应用或程序上以任何方式为他人提供iSlide 插件资源内容的下载。

The resource is supplied by iSlide.

iSlide respects all intellectual property rights and protects all the rights its users acquired. Solemnly remind you:

The ownership and intellectual property of the resources supplied in iSlide Add-in belongs to its owner or the assignee of this ownership. You only acquired the usage of the resources supplied in iSlide Add-in, as well as respected the following restrain terms:

- 1.You are only allowed to use such resource for personal and non-commercial aim, not allowed to use such resource or part of it for the sale; or rent, lend, transfer to others; or distribute or release it in any way.
- 2.You are not permitted to provide the resource of iSlide Add-in to any website, platform, application in the Internet or mobile Internet.