

# Cucumber Report

May 22, 2025, 5:14:20 PM

Start : May 22, 5:11:04.738 PM

End : May 22, 5:14:15.367 PM

Duration : 3 m 10.629 s

Features

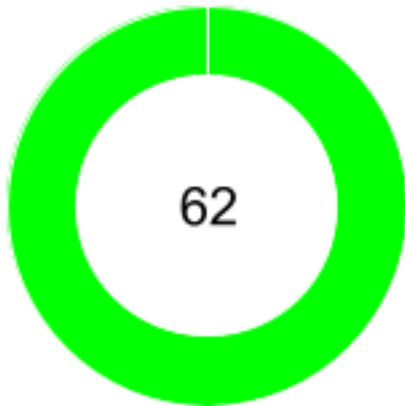
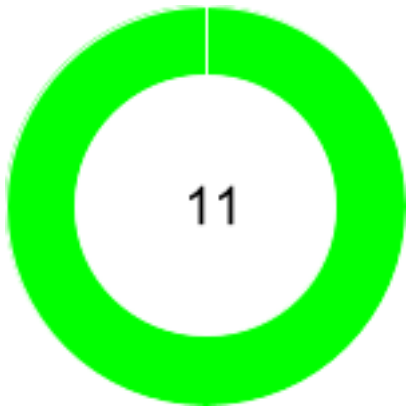
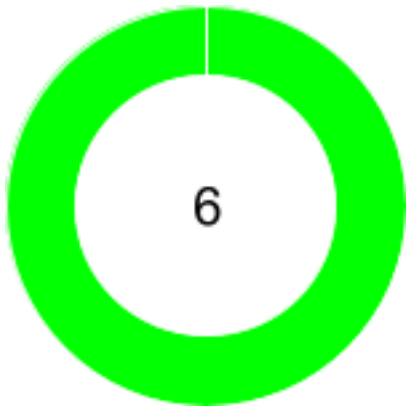
Scenarios

Steps

PASSED - 6  
FAILED - 0  
SKIPPED - 0

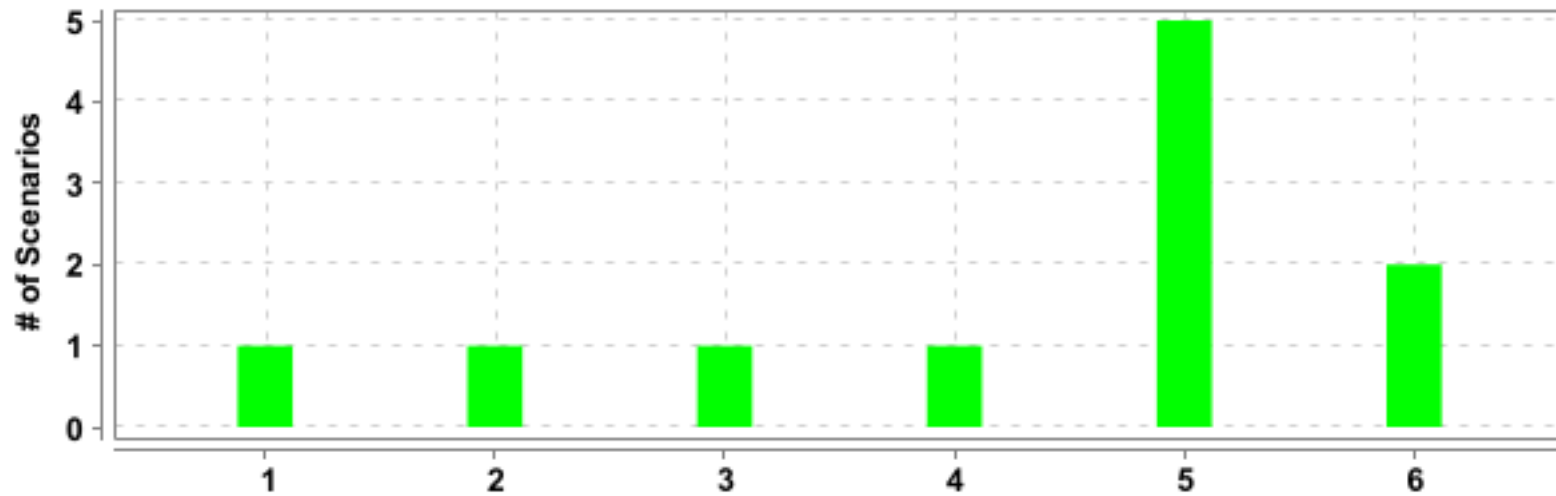
PASSED - 11  
FAILED - 0  
SKIPPED - 0

PASSED - 62  
FAILED - 0  
SKIPPED - 0

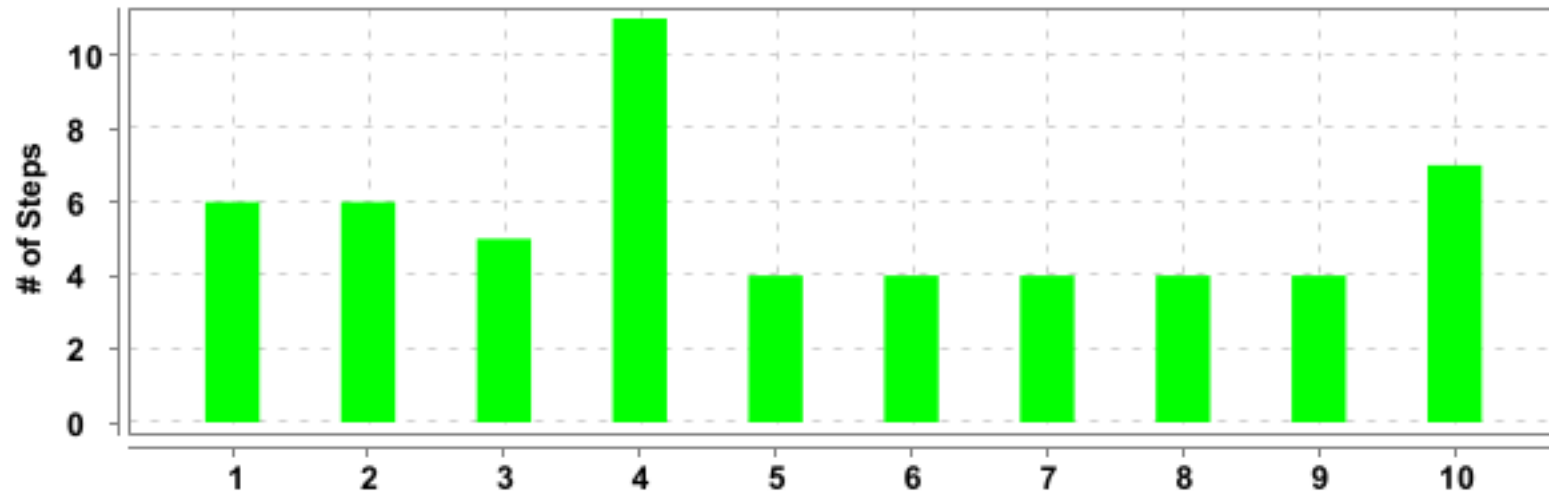


Feature		Scenario				Step			
Name	Duration	T	P	F	S	T	P	F	S
<u>New Item Add to Cart</u>	23.140 s	1	1	0	0	6	6	0	0
<u>Add new item with parameters</u>	16.746 s	1	1	0	0	6	6	0	0
<u>Search Item with Data Table</u>	17.734 s	1	1	0	0	5	5	0	0
<u>Add new address and than delete</u>	19.015 s	1	1	0	0	11	11	0	0
<u>Example Scenario Outline</u>	1 m 2.794 s	5	5	0	0	20	20	0	0
<u>Update Item</u>	50.944 s	2	2	0	0	14	14	0	0

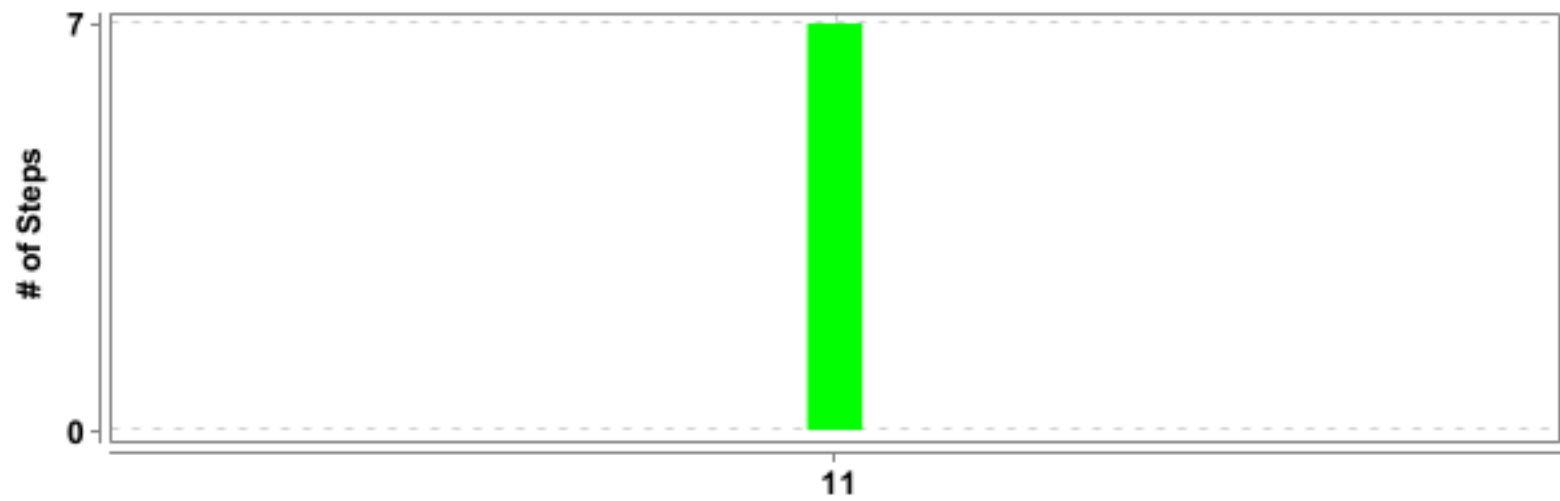
<b>Tag</b>	<b>Scenario</b>				<b>Feature</b>			
<b>Name</b>	<b><i>T</i></b>	<b><i>P</i></b>	<b><i>F</i></b>	<b><i>S</i></b>	<b><i>T</i></b>	<b><i>P</i></b>	<b><i>F</i></b>	<b><i>S</i></b>
@RegressionTest	11	11	0	0	6	6	0	0
@SmokeTest	2	2	0	0	1	1	0	0



#	Feature Name	T	P	F	S	Duration
1	<u>New Item Add to Cart</u>	1	1	0	0	23.140 s
2	<u>Add new item with parameters</u>	1	1	0	0	16.746 s
3	<u>Search Item with Data Table</u>	1	1	0	0	17.734 s
4	<u>Add new address and than delete</u>	1	1	0	0	19.015 s
5	<u>Example Scenario Outline</u>	5	5	0	0	1 m 2.794 s
6	<u>Update Item</u>	2	2	0	0	50.944 s





#	Feature Name	Scenario Name	T	P	F	S	Duration
1	<u>New Item Add to Cart</u>	<u>Add New Item</u>	6	6	0	0	23.130 s
2	<u>Add new item with parameters</u>	<u>Add new item with parameter</u>	6	6	0	0	16.746 s
3	<u>Search Item with Data Table</u>	<u>Add new item with parameter</u>	5	5	0	0	17.734 s
4	<u>Add new address and than delete</u>	<u>Add and delete scenario</u>	11	11	0	0	19.015 s
5	<u>Example Scenario Outline</u>	<u>Example scenario outline with data table</u>	4	4	0	0	12.457 s
6	<u>Example Scenario Outline</u>	<u>Example scenario outline with data table</u>	4	4	0	0	12.824 s
7	<u>Example Scenario Outline</u>	<u>Example scenario outline with data table</u>	4	4	0	0	12.713 s
8	<u>Example Scenario Outline</u>	<u>Example scenario outline with data table</u>	4	4	0	0	12.686 s
9	<u>Example Scenario Outline</u>	<u>Example scenario outline with data table</u>	4	4	0	0	12.023 s
10	<u>Update Item</u>	<u>Add new item with scenario outline</u>	7	7	0	0	32.096 s

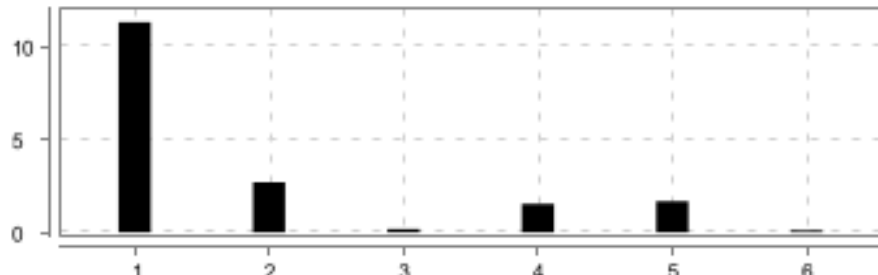



#	Feature Name	Scenario Name	T	P	F	S	Duration
11	<u>Update Item</u>	<u>Add new item with scenario outline</u>	7	7	0	0	18.796 s

## New Item Add to Cart



<b>PASSED</b>	DURATION - 23.140 s	Scenarios Total - 1 Pass - 1 Fail - 0 Skip - 0		Steps Total - 6 Pass - 6 Fail - 0 Skip - 0	
/ 5:11:04.738 PM // 5:11:27.878 PM /					

## Add New Item

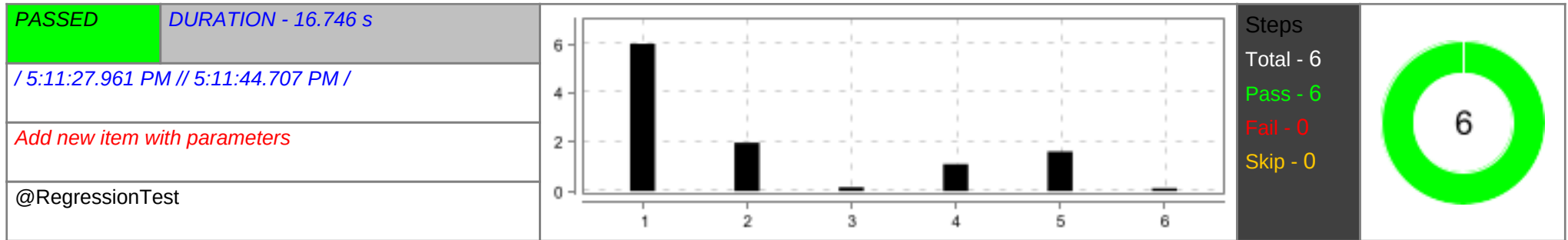
<div><div>PASSED</div><div>DURATION - 23.130 s</div></div>		<div></div>	<div><div>Steps</div><div>Total - 6</div><div>Pass - 6</div><div>Fail - 0</div><div>Skip - 0</div></div>	<div></div>
/ 5:11:04.748 PM // 5:11:27.878 PM /				
New Item Add to Cart				
@RegressionTest				

#	Step / Hook Details	Status	Duration
1	Given Navigate to Opencart	PASSED	11.304 s
2	When Enter username and password and click login button	PASSED	2.686 s
3	Then User should login successfully	PASSED	0.180 s
4	And Enter item name to searchbox and click search button	PASSED	1.534 s
5	When Add to Cart and Check	PASSED	1.673 s
6	Then Should be added new item in Shop Cart	PASSED	0.114 s

## Add new item with parameters

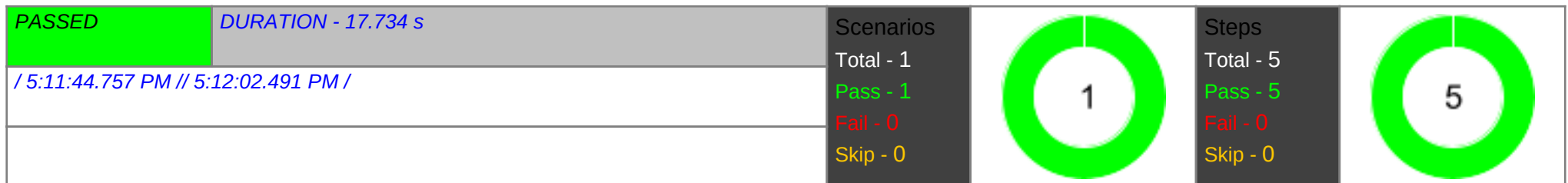
<b>PASSED</b>	DURATION - 16.746 s	Scenarios Total - 1 Pass - 1 Fail - 0 Skip - 0		Steps Total - 6 Pass - 6 Fail - 0 Skip - 0	
/ 5:11:27.961 PM // 5:11:44.707 PM /					

### Add new item with parameter

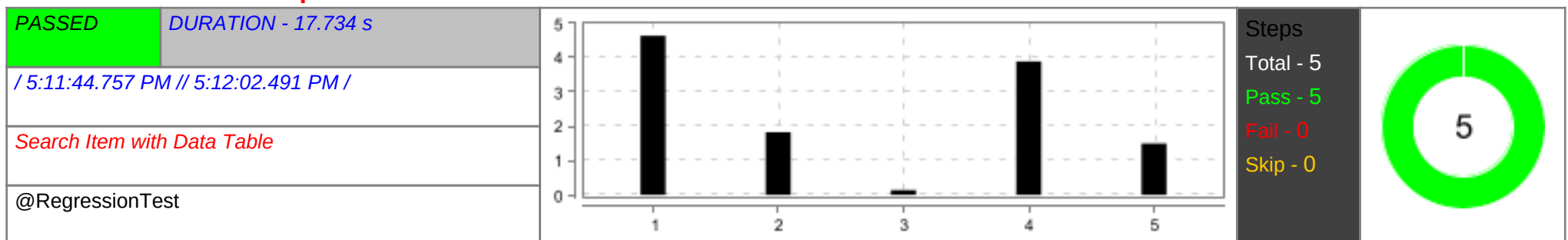


#	Step / Hook Details	Status	Duration
1	Given Navigate to Opencart	PASSED	6.002 s
2	When Enter username and password and click login button	PASSED	1.975 s
3	Then User should login successfully	PASSED	0.153 s
4	When Enter itemname "ipod"	PASSED	1.096 s
5	And Add to Cart and Check	PASSED	1.614 s
6	Then Should be added new item in Shop Cart	PASSED	0.113 s

### Search Item with Data Table




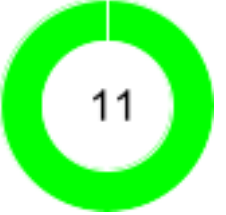
### Add new item with parameter



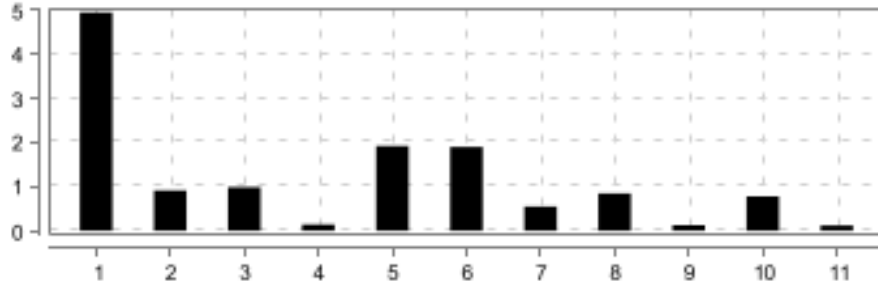
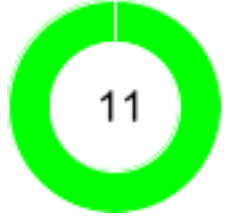


#	Step / Hook Details	Status	Duration
1	Given Navigate to Opencart	PASSED	4.631 s
2	When Enter username and password and click login button	PASSED	1.827 s
3	Then User should login successfully	PASSED	0.136 s
4	When Enter item name as DataTable	PASSED	3.886 s
	ipod		
	macbook		
	samsung		
5	Then Should be added new item with DataTable in Shop Cart	PASSED	1.496 s

### Add new address and than delete

PASSED	DURATION - 19.015 s	Scenarios		Steps	
/ 5:12:02.547 PM // 5:12:21.562 PM /		Total - 1		Total - 11	
		Pass - 1		Pass - 11	
		Fail - 0		Fail - 0	
		Skip - 0		Skip - 0	



### Add and delete scenario

PASSED	DURATION - 19.015 s	 <table border="1"><thead><tr><th>Step</th><th>Count</th></tr></thead><tbody><tr><td>1</td><td>5</td></tr><tr><td>2</td><td>1</td></tr><tr><td>3</td><td>1</td></tr><tr><td>4</td><td>0.2</td></tr><tr><td>5</td><td>2</td></tr><tr><td>6</td><td>2</td></tr><tr><td>7</td><td>0.6</td></tr><tr><td>8</td><td>0.9</td></tr><tr><td>9</td><td>0.2</td></tr><tr><td>10</td><td>0.8</td></tr><tr><td>11</td><td>0.2</td></tr></tbody></table>	Step	Count	1	5	2	1	3	1	4	0.2	5	2	6	2	7	0.6	8	0.9	9	0.2	10	0.8	11	0.2	Steps	 <div>11</div>
Step	Count																											
1	5																											
2	1																											
3	1																											
4	0.2																											
5	2																											
6	2																											
7	0.6																											
8	0.9																											
9	0.2																											
10	0.8																											
11	0.2																											
/ 5:12:02.547 PM // 5:12:21.562 PM /		Total - 11																										
Add new address and than delete		Pass - 11																										
@RegressionTest		Fail - 0																										
			Skip - 0																									

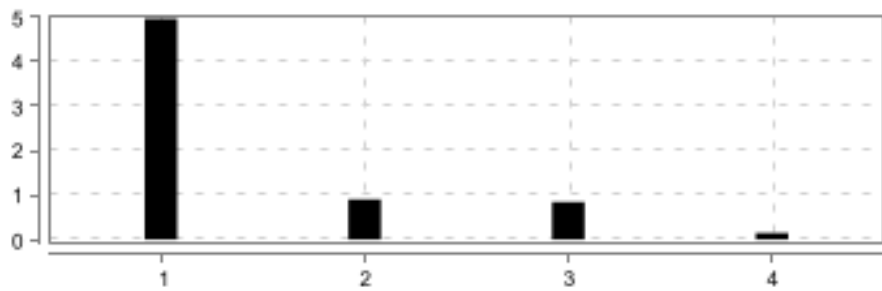

#	Step / Hook Details	Status	Duration
1	Given Navigate to Opencart	PASSED	4.949 s
2	When Enter username and password with Data Table	PASSED	0.913 s
	email hanofaj644@gianes.com		
	password 12345		
3	And Click to DC elements with Data Table	PASSED	0.987 s

#	Step / Hook Details	Status	Duration
	loginButton		
4	Then User should login successfully	PASSED	0.139 s
5	And Click to DC elements with Data Table	PASSED	1.921 s
	addressBookLink newAddressButton		
6	And Enter text to webelement with DataTabel	PASSED	1.897 s
	firstName fazıl lastName aslan address1 bahcelievler mah city Ankara postCode 1234		
7	And Select country and zone	PASSED	0.546 s
	selectCountry 222 selectRegionState 3518		
8	And Click to DC elements with Data Table	PASSED	0.849 s
	continueButton		
9	Then Should be added new address	PASSED	0.130 s
10	And Click to DC elements with Data Table	PASSED	0.778 s
	deleteButton		
11	Then Should be deleted new address	PASSED	0.121 s

### Example Scenario Outline

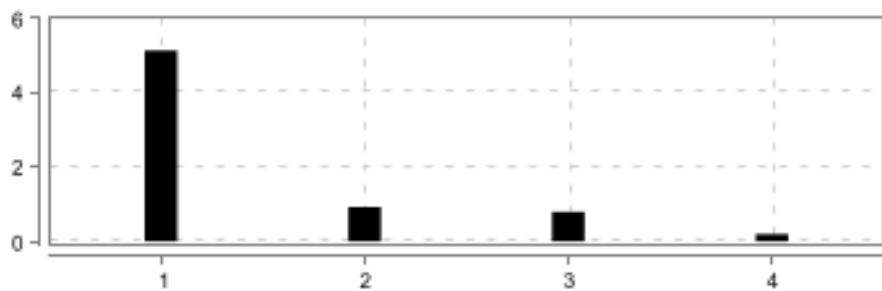

PASSED	DURATION - 1 m 2.794 s	Scenarios Total - 5 Pass - 5 Fail - 0 Skip - 0		Steps Total - 20 Pass - 20 Fail - 0 Skip - 0	
/ 5:12:21.596 PM // 5:13:24.390 PM /					

### Example scenario outline with data table

<div>PASSED</div> <div>DURATION - 12.457 s</div>	<div></div>	<div>Steps</div> <div>Total - 4</div> <div>Pass - 4</div> <div>Fail - 0</div> <div>Skip - 0</div>	<div></div>
<div>/ 5:12:21.598 PM // 5:12:34.055 PM /</div>			
<div>Example Scenario Outline</div>			
<div>@RegressionTest</div>			

#	Step / Hook Details		Status	Duration
1	Given Navigate to Opencart		PASSED	4.962 s
2	And User sending username and password		PASSED	0.905 s
	email	carlosSantana@gmail.com		
	password	1234		
3	And Click to DC elements with Data Table		PASSED	0.844 s
	loginButton			
4	Then User should login successfully		PASSED	0.144 s

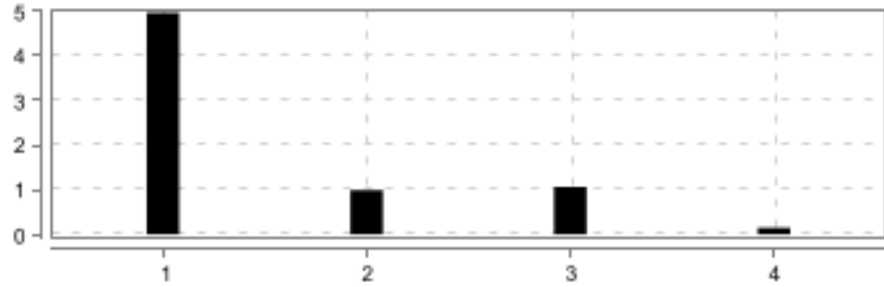

**Example scenario outline with data table**

<div>PASSED</div>	<div>DURATION - 12.824 s</div>	<div></div>	<div>Steps</div> <div>Total - 4</div> <div>Pass - 4</div> <div>Fail - 0</div> <div>Skip - 0</div>	<div></div>
<div>/ 5:12:34.083 PM // 5:12:46.907 PM /</div>				
<div>Example Scenario Outline</div>				
<div>@RegressionTest</div>				

#	Step / Hook Details		Status	Duration
1	Given Navigate to Opencart		PASSED	5.129 s
2	And User sending username and password		PASSED	0.921 s
	email	carlosSantana@gmail.com		
	password	1234		
3	And Click to DC elements with Data Table		PASSED	0.788 s

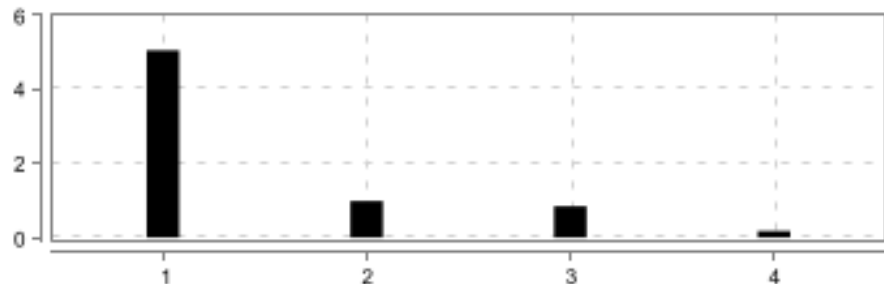

#	Step / Hook Details	Status	Duration
	loginButton		
4	Then User should login successfully	PASSED	0.194 s

**Example scenario outline with data table**

<div>PASSED</div> <div>DURATION - 12.713 s</div>	<div></div>	<div><div>Steps</div><div>Total - 4</div><div>Pass - 4</div><div>Fail - 0</div><div>Skip - 0</div></div> <div></div>
<div>/ 5:12:46.925 PM // 5:12:59.638 PM /</div>		
<div>Example Scenario Outline</div>		
<div>@RegressionTest</div>		

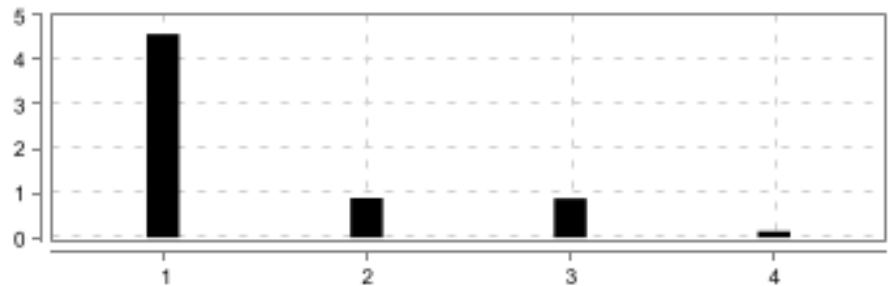

#	Step / Hook Details	Status	Duration
1	Given Navigate to Opencart	PASSED	4.963 s
2	And User sending username and password	PASSED	0.987 s
	email carlosSantana@gmail.com password 1234		
3	And Click to DC elements with Data Table	PASSED	1.063 s
	loginButton		
4	Then User should login successfully	PASSED	0.149 s

**Example scenario outline with data table**

PASSED		DURATION - 12.686 s			<div>Steps</div> <div>Total - 4</div> <div>Pass - 4</div> <div>Fail - 0</div> <div>Skip - 0</div>	
/ 5:12:59.659 PM // 5:13:12.345 PM /						
Example Scenario Outline						
@RegressionTest						



#	Step / Hook Details	Status	Duration				
1	Given Navigate to Opencart	PASSED	5.052 s				
2	And User sending username and password	PASSED	0.984 s				
	<table><tr><td>email</td><td>carlosSantana@gmail.com</td></tr><tr><td>password</td><td>1234</td></tr></table>			email	carlosSantana@gmail.com	password	1234
email	carlosSantana@gmail.com						
password	1234						
3	And Click to DC elements with Data Table						
	<table><tr><td>loginButton</td></tr></table>	loginButton	PASSED	0.841 s			
loginButton							
4	Then User should login successfully	PASSED	0.175 s				

### Example scenario outline with data table

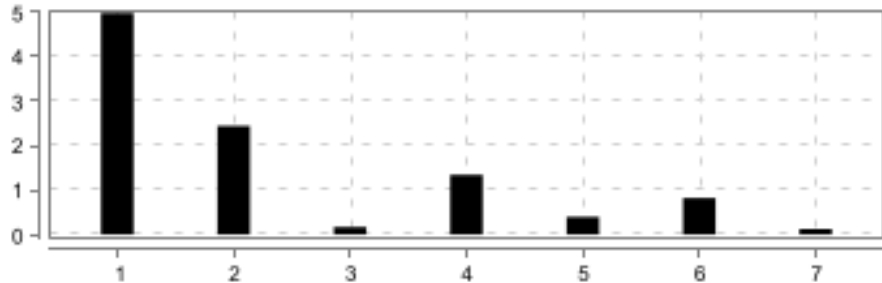

PASSED	DURATION - 12.023 s		Steps Total - 4 Pass - 4 Fail - 0 Skip - 0	
/ 5:13:12.367 PM // 5:13:24.390 PM /				
Example Scenario Outline				
@RegressionTest				

#	Step / Hook Details		Status	Duration
1	Given Navigate to Opencart		PASSED	4.572 s
2	And User sending username and password		PASSED	0.884 s
	email	carlosSantana@gmail.com		
	password	1234		
3	And Click to DC elements with Data Table		PASSED	0.878 s
	loginButton			
4	Then User should login successfully		PASSED	0.140 s

### Update Item

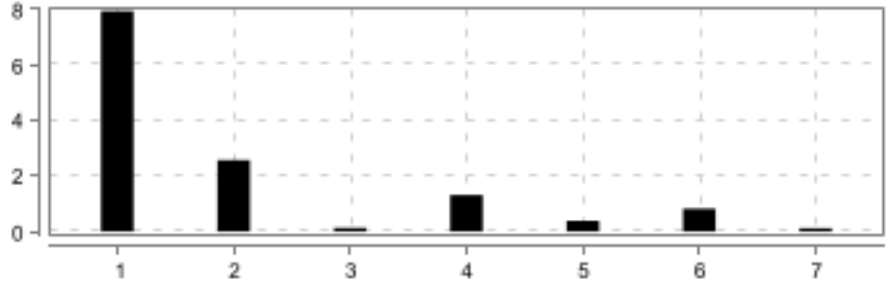

<b>PASSED</b>	DURATION - 50.944 s	Scenarios Total - 2 Pass - 2 Fail - 0 Skip - 0		Steps Total - 14 Pass - 14 Fail - 0 Skip - 0	
/ 5:13:24.423 PM // 5:14:15.367 PM /					

### Add new item with scenario outline

<div>PASSED</div> <div>DURATION - 32.096 s</div>		<div>Steps</div> <div>Total - 7</div> <div>Pass - 7</div> <div>Fail - 0</div> <div>Skip - 0</div>	
/ 5:13:24.424 PM // 5:13:56.520 PM /			
Update Item			
@SmokeTest @RegressionTest			

#	Step / Hook Details	Status	Duration
1	Given Navigate to Opencart	PASSED	4.979 s
2	When Enter username and password and click login button	PASSED	2.440 s
3	Then User should login successfully	PASSED	0.167 s
4	When Click to DC elements with Data Table	PASSED	1.340 s
	editAccount		
5	And Enter update name to edit name button	PASSED	0.393 s
	editName Akbay		
6	And Click to DC elements with Data Table	PASSED	0.823 s
	updateButton		
7	Then Should be updated item	PASSED	0.128 s

### Add new item with scenario outline

<b>PASSED</b>	DURATION - 18.796 s		<b>Steps</b> Total - 7 Pass - 7 Fail - 0 Skip - 0	
/ 5:13:56.571 PM // 5:14:15.367 PM /				
Update Item				
@SmokeTest @RegressionTest				

#	Step / Hook Details	Status	Duration
1	Given Navigate to Opencart	PASSED	7.924 s
2	When Enter username and password and click login button	PASSED	2.574 s
3	Then User should login successfully	PASSED	0.135 s
4	When Click to DC elements with Data Table	PASSED	1.311 s
	editAccount		
5	And Enter update name to edit name button	PASSED	0.384 s
	editName Turan		
6	And Click to DC elements with Data Table	PASSED	0.821 s
	updateButton		
7	Then Should be updated item	PASSED	0.115 s