



129K

Total Orders

609.34

Average Revenue Per Order

117K

Total Quantity

78.59M

Total Revenue



January

February

March

April

May

June

July

August

September

October

November

December

STATE

All

CITY

All

STATUS

All

CATEGORY

All

SIZE

All

BUSINESS MODEL

All

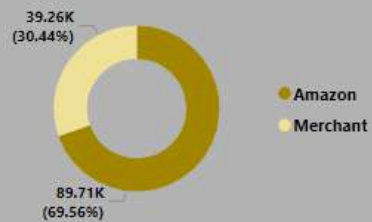
FULFILMENT

All

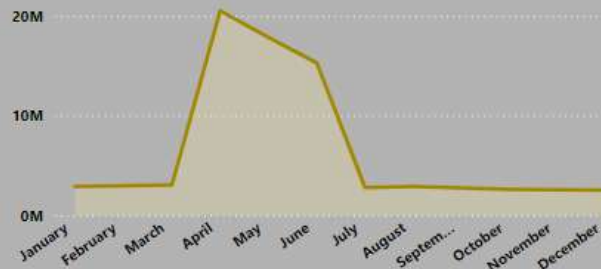
SHIP SERVICE

All

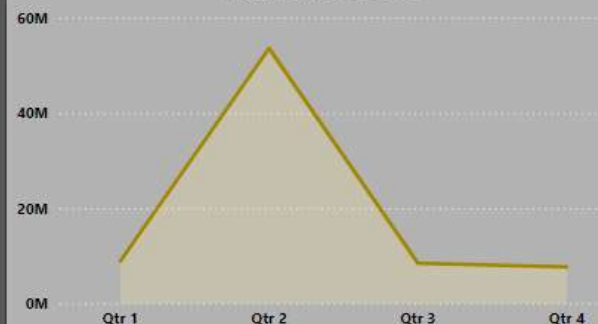
FULFILMENT



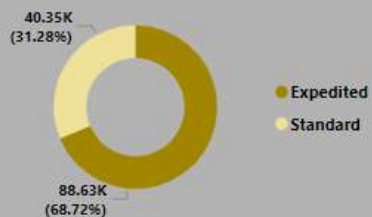
MONTHLY REVENUE



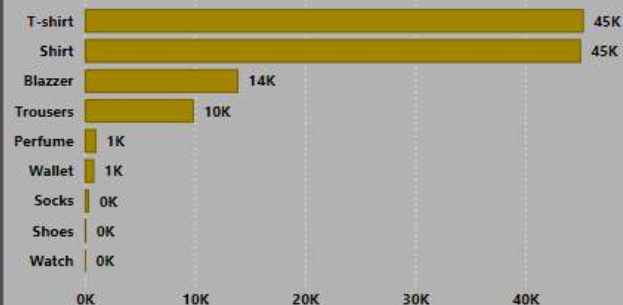
QUARTER REVENUE



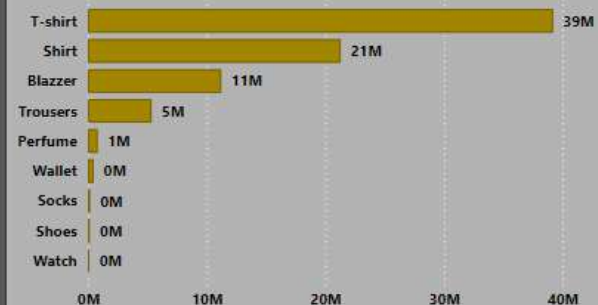
SHIP SERVICE LEVEL



QUANTITY OF PRODUCTS



REVENUE FROM EACH PRODUCTS





129K
Total Orders

609.34
Average Revenue Per Order

117K
Total Quantity

78.59M
Total Revenue



January

February

March

April

May

June

July

August

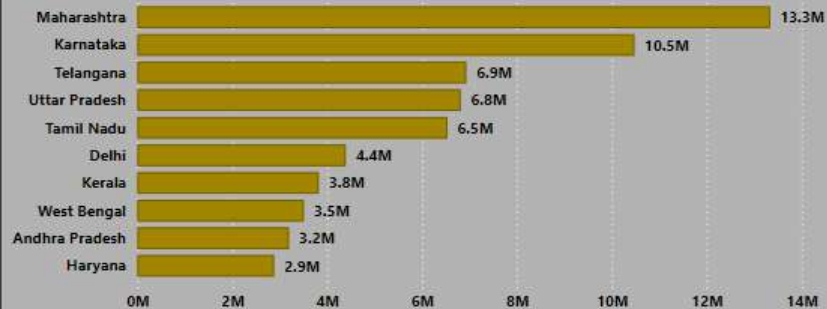
September

October

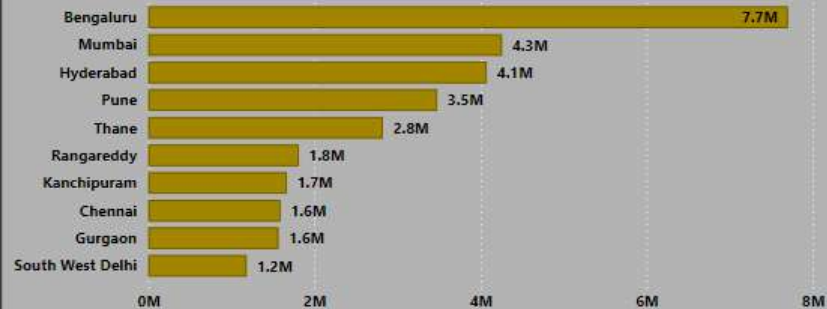
November

December

Top 10 States with highest revenue



Top 10 Cities with highest revenue



State wise Revenue



STATES WITH HIGHEST ORDER



STATE

All

CITY

All

STATUS

All

CATEGORY

All

SIZE

All

BUSINESS MODEL

All

FULFILMENT

All

SHIP SERVICE

All