


Employee Data Analysis using Excel



NAME: T.Yuvasri
REGISTER NO: 312200215
DEPARTMENT: B.com(general)
COLLEGE: SIVET college Gowrivakkam



PROJECT TITLE



Employee Performance Analysis using Excel

AGENDA

1. Problem Statement
2. Project Overview
3. End Users
4. Our Solution and Proposition
5. Dataset Description
6. Modelling Approach
7. Results and Discussion
8. Conclusion



PROBLEM STATEMENT

Employee performance analysis: ■

Employee performance analysis is a systematic process to evaluate and individuals job performance, skills and organisation.



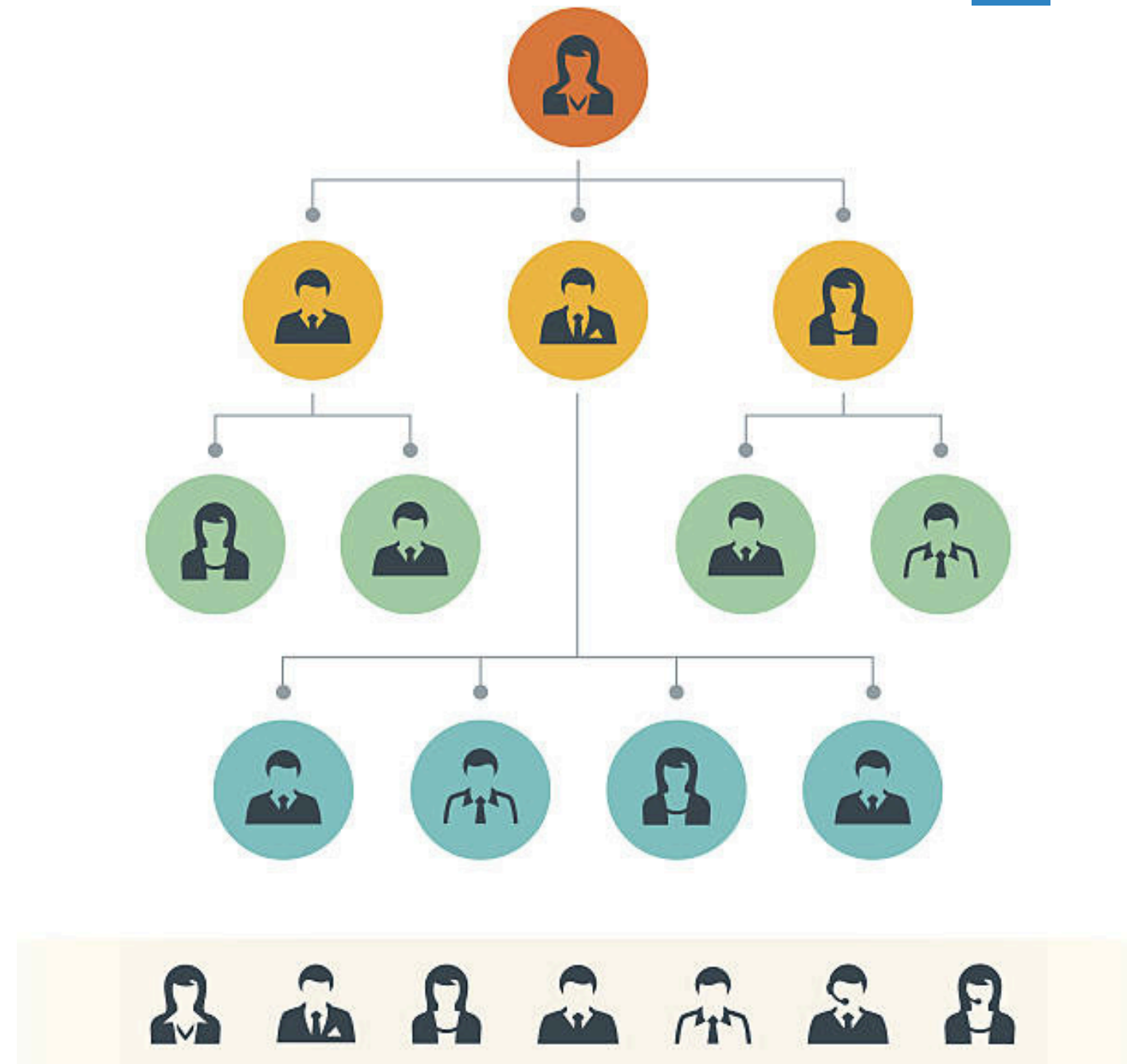
PROJECT OVERVIEW

- **Performance analysis:**

Performance analysis is the process of evaluating and measuring the effectiveness of a system, process or individuals.



WHO ARE THE END USERS?



OUR SOLUTION AND ITS VALUE PROPOSITION



■
1.Target audienc

2.Key benefit

3.Unique differentiator

4.Desirable outcome

A solution value proposition is a statement that clearly communicate the benefits ,value and unit differentiators it offers to customers and users.

Dataset Description

Size and quality:

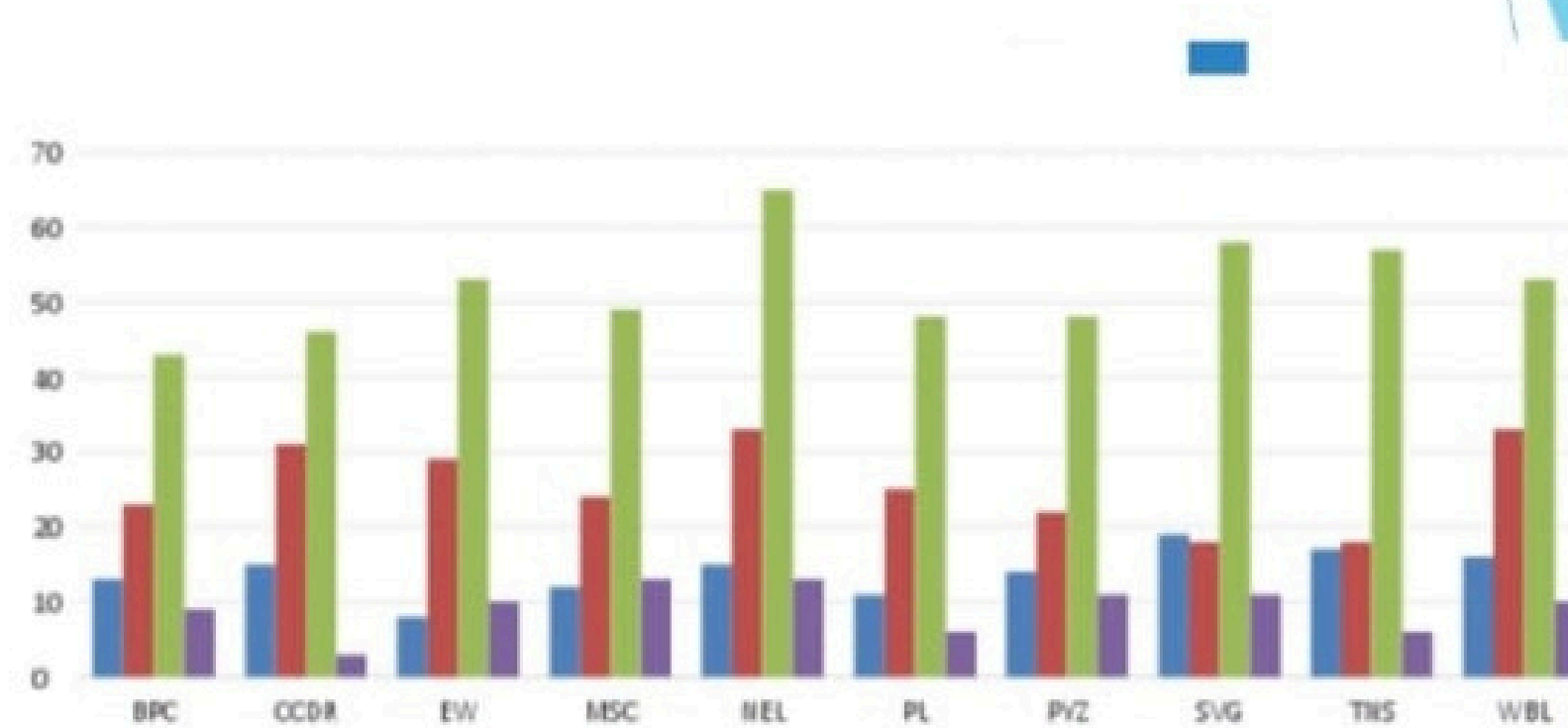
- 1. Provide details on the volume of data, the period covered, and any issues related to data quality or completeness.**
- 2. A dataset description provides an overview of the data including its content, structure and context.**

MODELLING

**Employee program analysis
modelling involves using statistical
and analytical techniques to evaluate
the effectiveness of employee
programs, such as
training, development.**

RESULT

RESULTS



conclusion

By addressing these areas, we can optimize resources, improve efficiency ,and drive growth.Regular monitoring and evaluation will ensure continued progress and success.