

Credit Card Transaction Report

Revenue

57M

Transaction Amount

46M

Interest Earned

8M

Transaction Count

667K

Card Category

Revenue

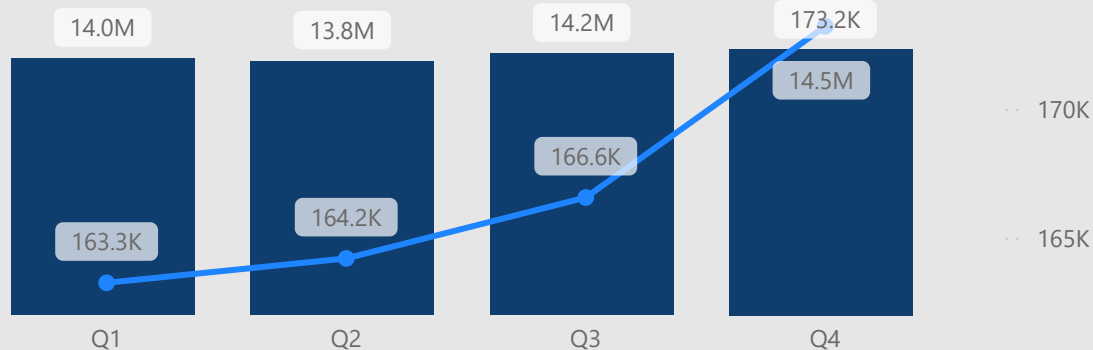
Transaction Amount

Interest Earned

Blue	47,188,611.62	37840749	6,614,172.62
Gold	2,533,682.16	2091362	384,755.16
Platinum	1,135,608.05	953314	161,629.05
Silver	5,659,108.98	4647596	821,922.98
Total	56,517,010.81	45533021	7,982,479.81

Revenue and Transaction Count by Quartar

● Revenue ● Transaction Count



Q4

Q3

Q2

Q1

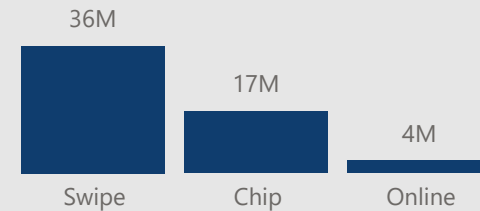
Week Start Date

All

F

M

Revenue by Payment Mode



Low

Mid

High

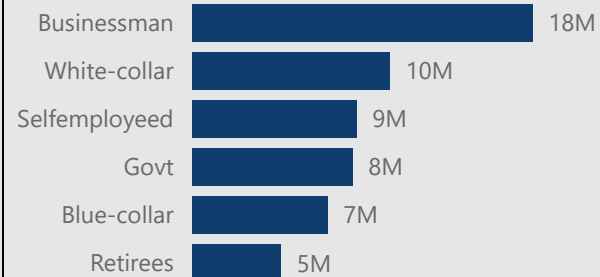
Gold

Silver

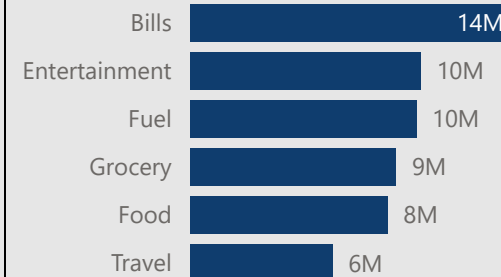
Blue

Platinum

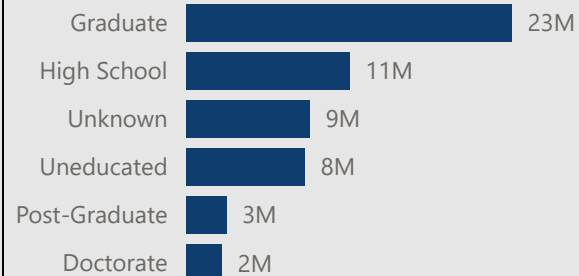
Revenue by Customer Profession



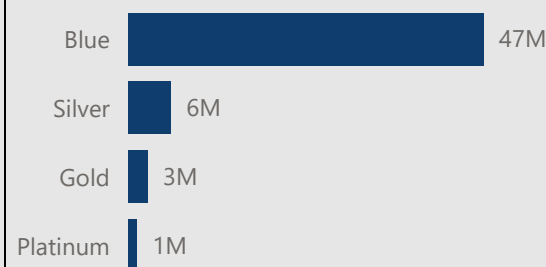
Revenue by Expense type



Revenue by Customer Education



Revenue by Card type



Credit Card Customer Report

Revenue

57M

Avg Income

57K

Avg Age

46

CSS

3.19

Customer's Job

Revenue

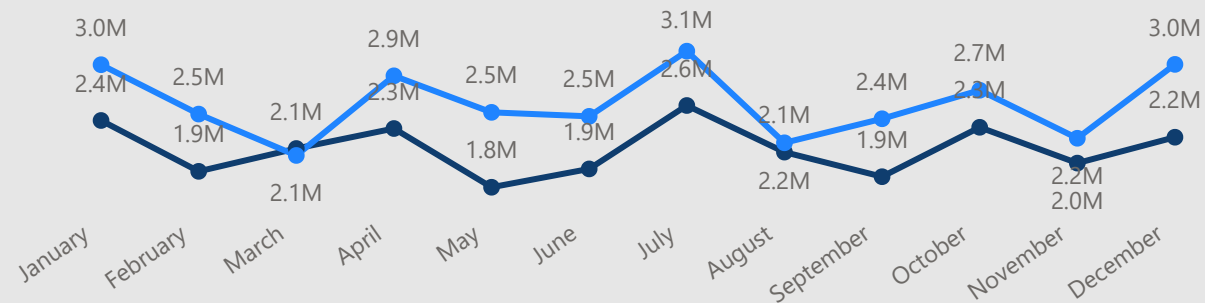
Transaction Amount

Interest Earned

Businessman	17,697,472.01	14538883	2,584,604.01
White-collar	10,283,123.92	8359688	1,464,690.92
Govt	8,335,533.84	6701573	1,182,230.84
Selfemployeed	8,542,826.40	6640301	1,141,510.40
Blue-collar	7,040,606.42	5602930	967,751.42
Retirees	4,617,448.22	3689646	641,692.22
Total	56,517,010.81	45533021	7,982,479.81

Revenue by Month

Gender ● F ● M



Q4

Q3

Q2

Q1

Week Start Date

All

M

F

31M

26M

Low

Mid

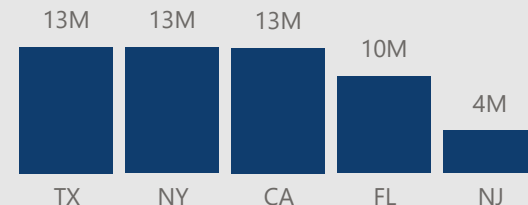
High

Swipe

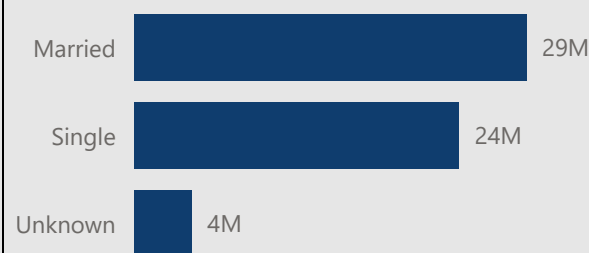
Online

Chip

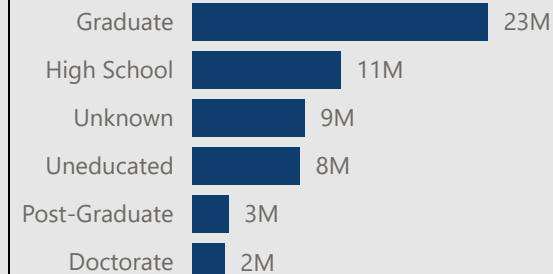
Revenue by Top 5 State



Revenue by Marital Status

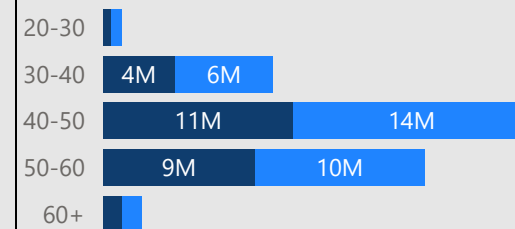


Revenue by Expense type



Revenue by Age group

Gender ● F ● M



Revenue by Income group

