

Sales Report

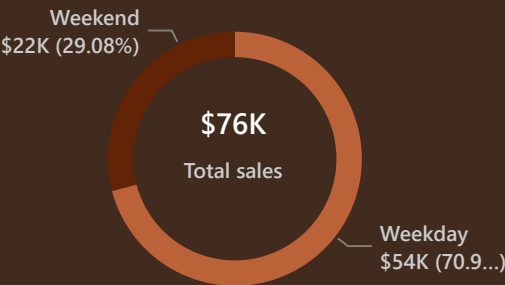
Month Feb 2023

Feb 2023


Mon	Tue	Wed	Thu	Fri	Sat	Sun
		1	2	3	4	5
6	7	8	9	10	11	12
13	14	15	16	17	18	19
20	21	22	23	24	25	26
27	28					

hover on this visual to see the details

sale by weekday/weekend



sales by store location



Total sales

\$76K

▼ -6.8% | -5.5k vs LM



Total orders

16359

▼ -5.5% | -1.2k vs LM



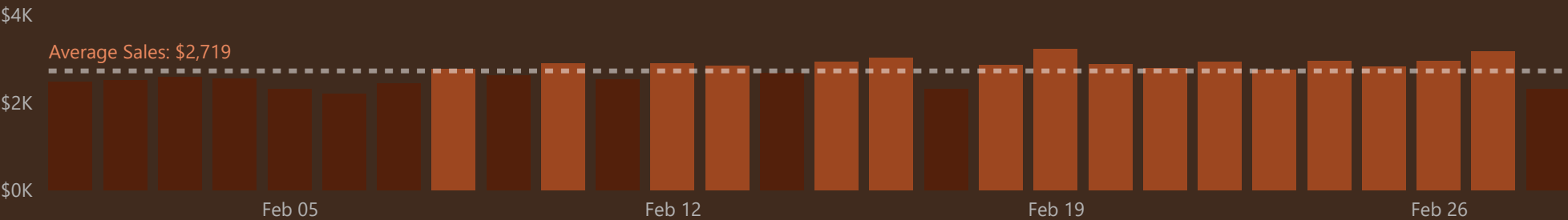
Total Quantity sold

23550

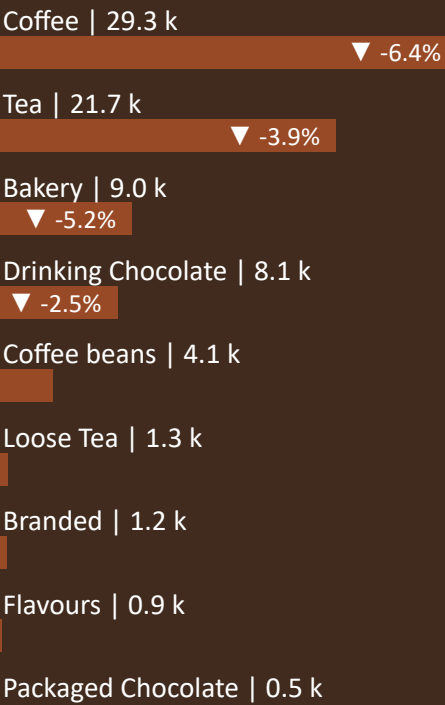
▼ -5.3% | -1.3k vs LM



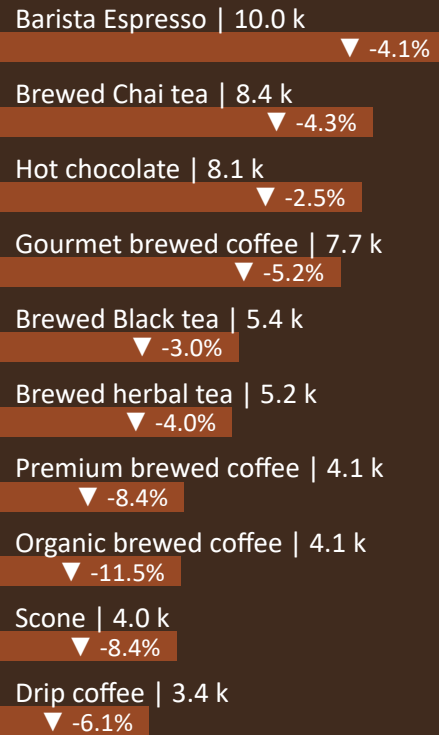
Sales trend over the period



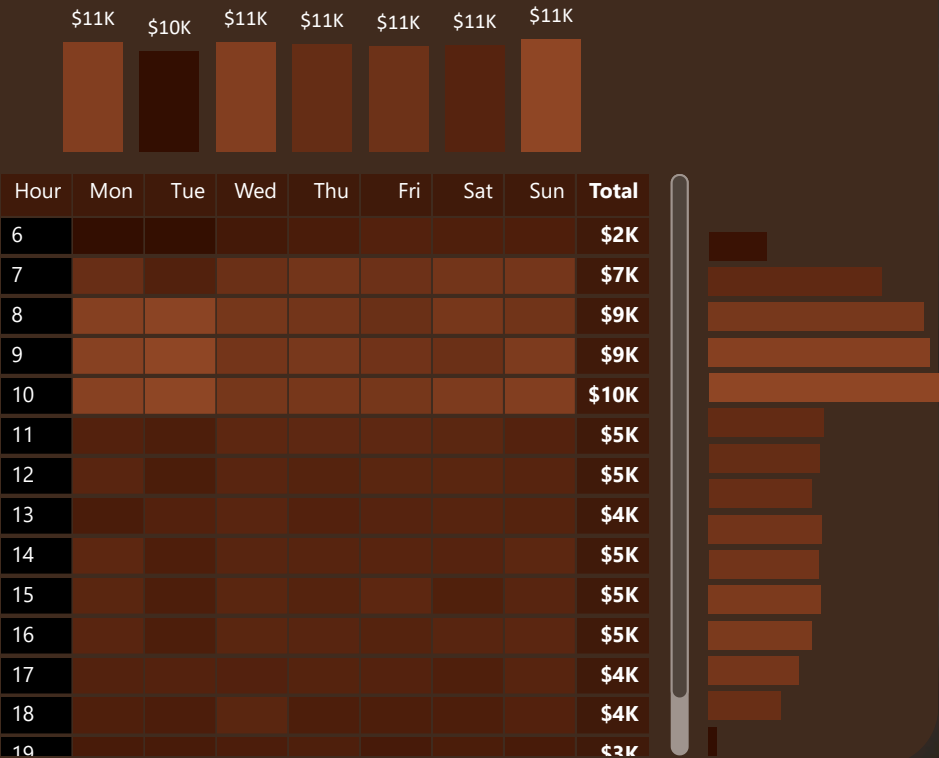
sales by product category



Top 10 product Type



sales by days and hours





Auto recove...

View recovered files



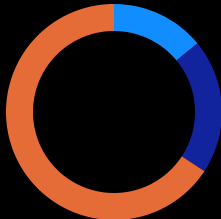
149116

Total Quantity sold

214470

Total sales

\$698,812



● Orders

● Quan...

● Sales



vs LM



Auto recove...

View recovered files



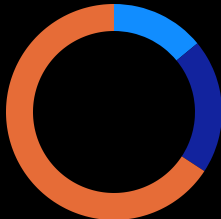
149116

Total Quantity sold

214470

Total sales

\$698,812



● Orders

● Quan...

● Sales



vs LM