



Home



Date



Refresh

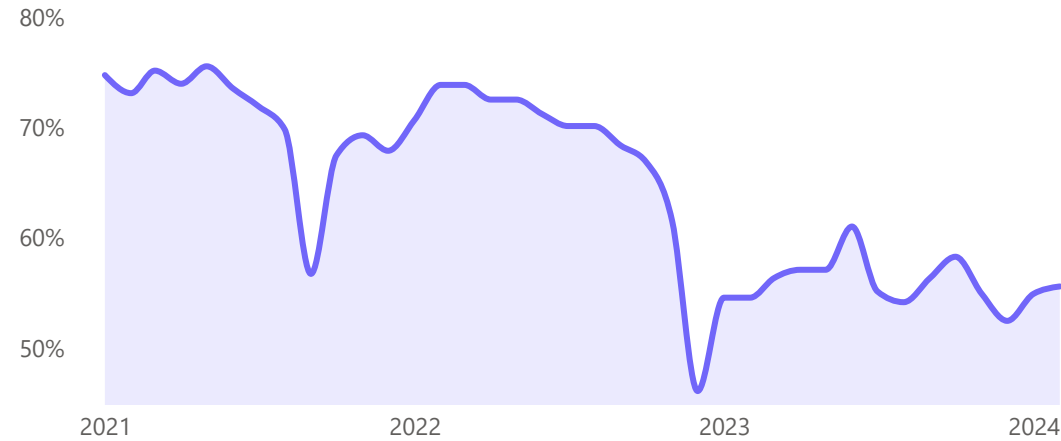


# Finance Dashboard

Apr-21



## Expenses by Date



2%

Montly

3M

Income



4%

Montly

1M

Expenses



140%

Exp\_vs\_Sav

64%

Savings%



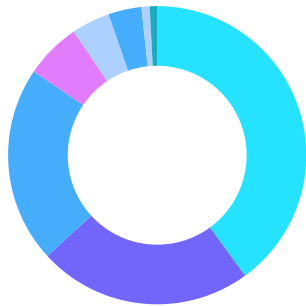
0%

Montly

2M

Saving

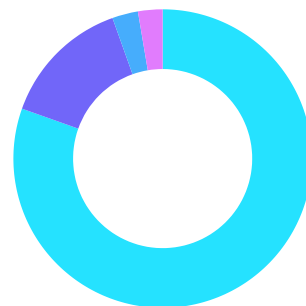
## Expenses



### Component

- House Rent
- Groceries ...
- EMIs
- Health
- Leisure
- Shopping

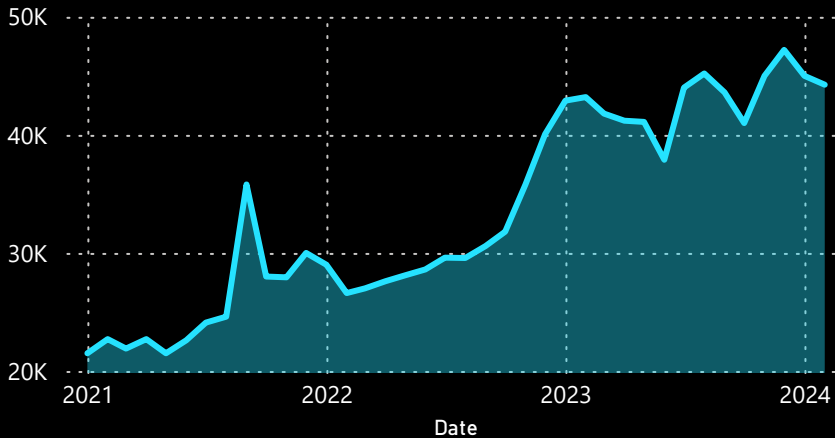
## Savings



### Component

- Liquid Cash
- Mutual fun...
- Emergency...
- Fixed Depo...

## Expenses by Date



## Saving by Date

