



ECOMMERCE SALES DASHBOARD

Qtr 1

Qtr 2

Qtr 3

Qtr 4

State

All

121K

Sum of avg order value

438K

Sum of Amount

37K

Sum of Profit

5615

Sum of Quantity

Sum of Amount by State

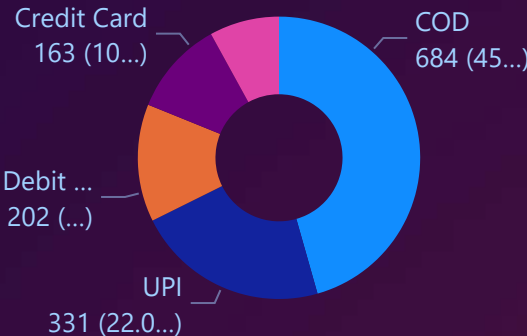
Sum of Profit -0.76K 5.17K



0K

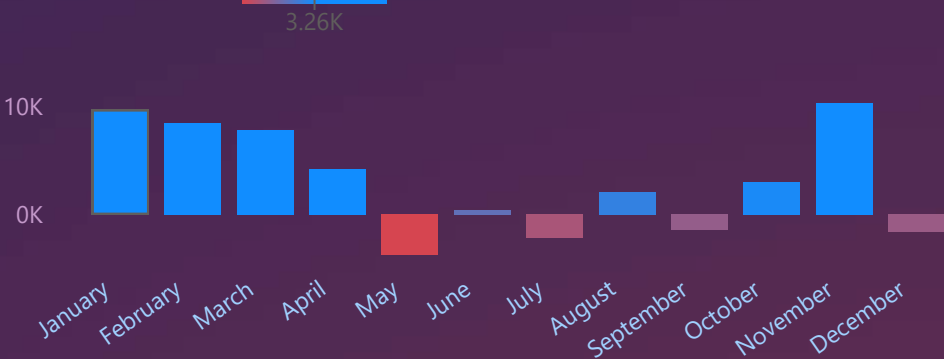
50K

sum of Quantity by PaymentMode




Profit by Month

Sum of Profit -3.73K 10.25K



Sum of Amount by CustomerName

Sum of Profit -0.16K 2.17K

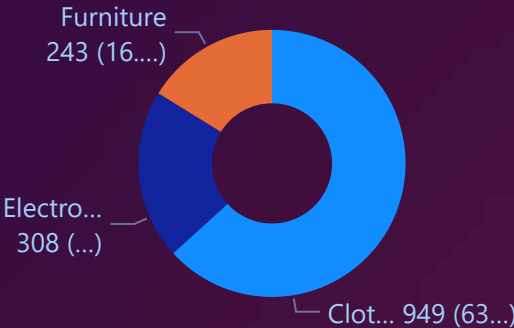


0K

5K

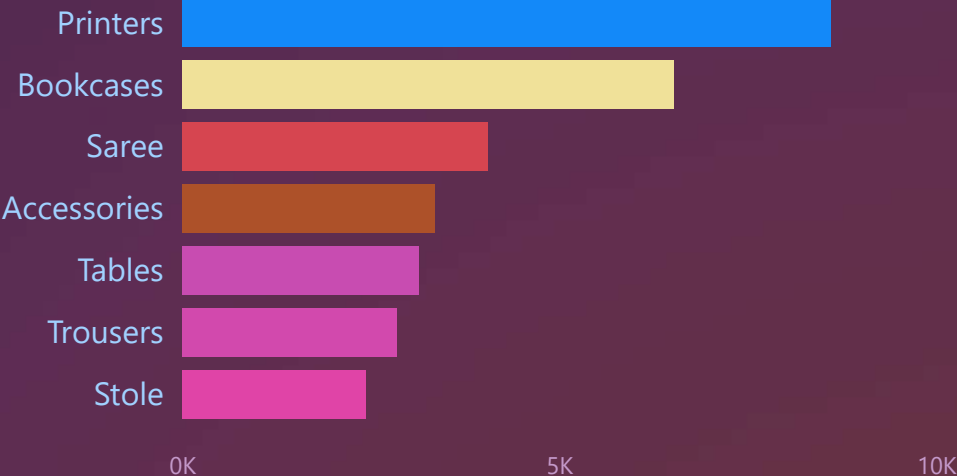
10K

sum of of Quantity by Category



Sum of Profit by Sub-Category

Sum of Profit 2.43K 8.61K



0K

5K

10K