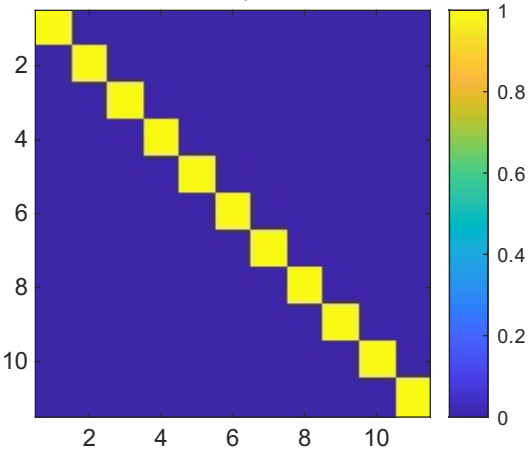
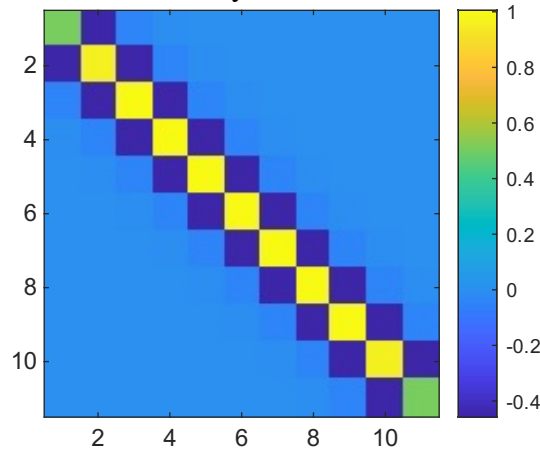


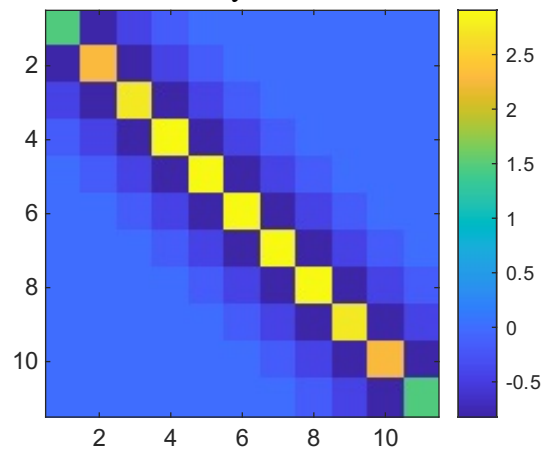
(a) Identity M atrix



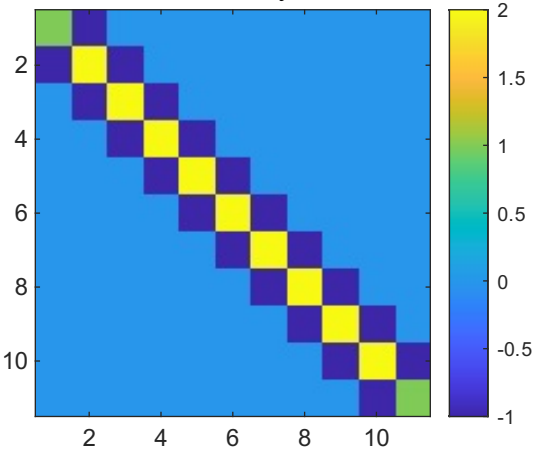
(b) Sm ooth M atrix  $Q^{(1)}$  ( $\delta = 0.8, \epsilon = 3$ )



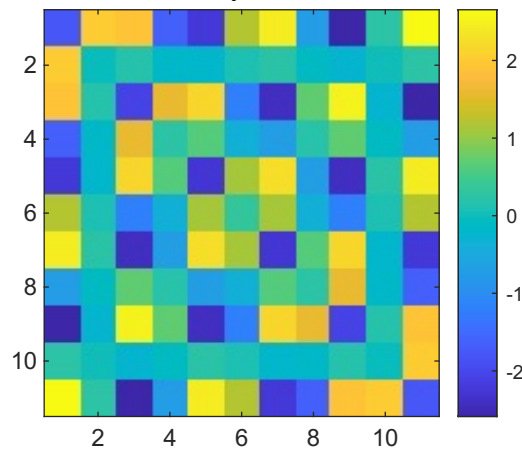
(c) Sm ooth M atrix  $Q^{(1)}$  ( $\delta = 1.6, \epsilon = 3$ )



(d) Sm ooth M atrix  $Q^{(1)}$  ( $\epsilon = 1$ )



(e) Sm ooth M atrix  $Q^{(2)}$  ( $\delta = 0.8, \epsilon = 3$ )



(f) Sm ooth M atrix  $Q^{(2)}$  ( $\delta = 1.6, \epsilon = 3$ )

