

# Bug reports

*Note: All acceptance criteria for the below bugs should be the same as the descriptions of the expected results.*

## Bug 1

### Summary

- Should display the password format rules when the user fills the password field. Also, the colour of the text box will mislead users.

### Environment

- Test environment


### Source URL

- <https://buggy.justtestit.org/register>

### Steps to reproduce

- Type password abc in password field:

# Buggy Cars Rating



## Register with Buggy Cars Rating

Login

First Name

Last Name

Password

Confirm Password

Register

[Cancel](#)

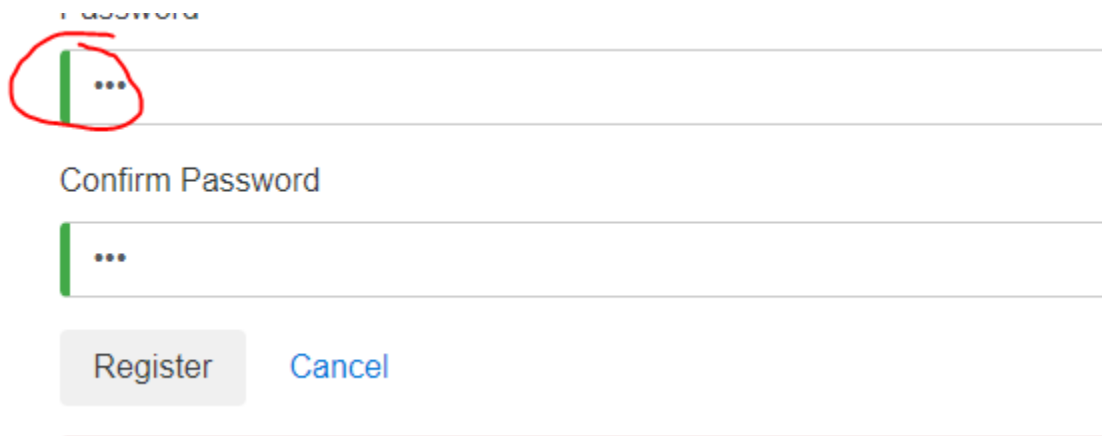
### Expected results

1. when the user is typing a password, a prompt message should be displayed at the bottom of the 'Password' text box: "Set the password with a minimum of eight characters (at least include 1 Uppercase + 1 lowercase + 1 special character)".
2. When the user types a wrong format password, the text field should still be displayed in red colour.

### Actual results

1. No prompt message to remind the user of the rule of password format.

- Also, when the user types a wrong format password, the text field displays green colour, which will mislead users into thinking that the correct pattern password has been entered.



The image shows a registration form with two password fields. The first field, labeled 'Password', has a green vertical bar on its left side, which is circled in red. The second field, labeled 'Confirm Password', also has a green vertical bar on its left side. Below the fields are two buttons: 'Register' (grey) and 'Cancel' (blue). A red horizontal line is at the bottom of the form.

## Bug 2

### Summary

- The minimum size of the password should be eight characters, not six.

### Environment

- Test environment

### Source URL

- <https://buggy.justtestit.org/register>

### Steps to reproduce

- Filled out all required register fields:
  - Login – abc
  - First name – ella
  - Last name – lee
  - Passwords -123
  - Confirm password – 123
  - Click 'Register' button at the bottom

# Register with Buggy Cars Rating

Login

First Name

Last Name

Password

Confirm Password

Register

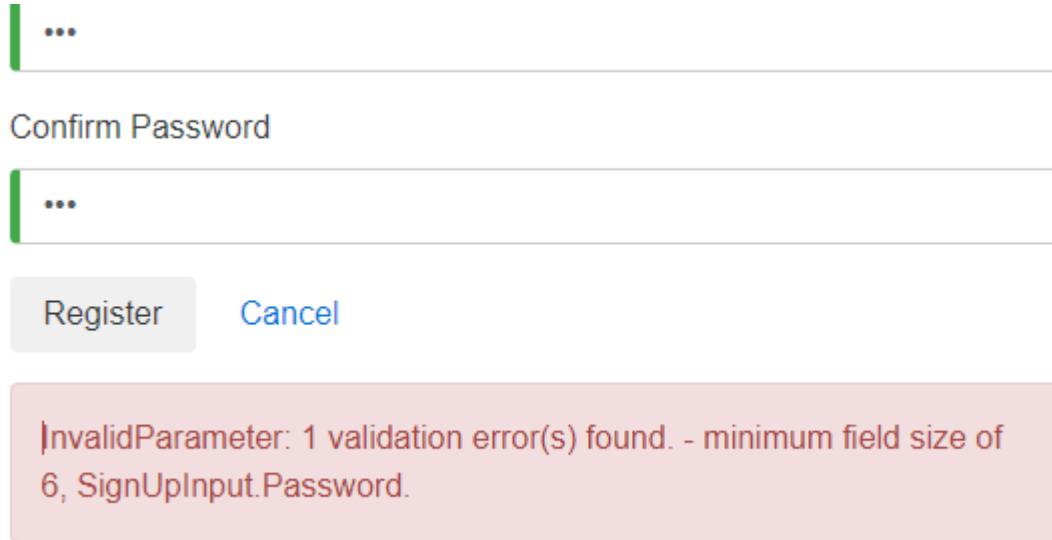
Cancel

## Expected results

- An error message “The minimum field size should be 8” is displayed.

## Actual results

- The error message displays “the minimum field size is 6”, not 8 characters.



The screenshot shows a registration form with two text input fields. The first field is empty and has a green vertical bar on its left side. The second field is labeled "Confirm Password" and also has a green vertical bar on its left side. Below the fields are two buttons: "Register" (disabled, grey) and "Cancel" (active, blue). A red error message box is displayed at the bottom, containing the text: "InvalidParameter: 1 validation error(s) found. - minimum field size of 6, SignUpInput.Password."

## Bug 3

### Summary

- Change text “Login” to “Username”, or “Email address” when the user registers a new account.

### Environment

- Test environment

### Source URL

- <https://buggy.justtestit.org/register>

### Steps to reproduce

- The first text box in register page

# Register with Buggy Cars Rating

Login

First Name

## Expected results

- Change 'Login' to 'Username' or 'Email address'.

## Actual results

- Displayed 'Login' for the first text box will mislead the users that the correct page is the login page, not the register page.

## Bug 4

### Summary

- There is no forgotten password functionality. Users can change their password in Profile, but they should log in first. Users must re-register another new account if they cannot remember their current password.

### Environment

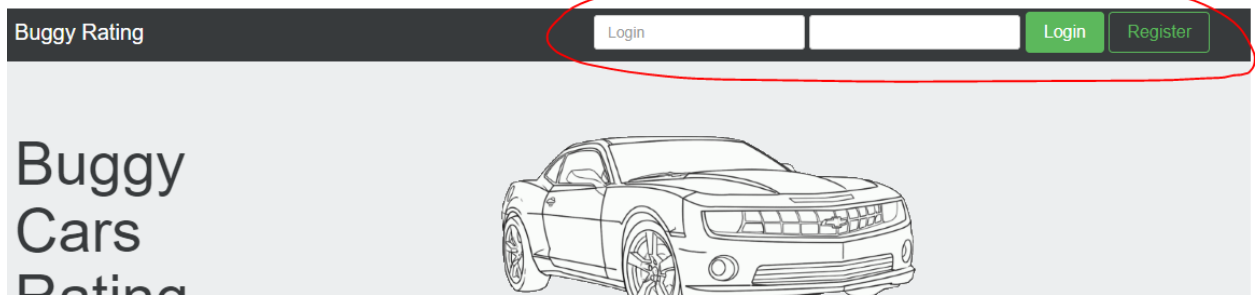
- Test environment

### Source URL

- <https://buggy.justtestit.org/register>

### Steps to reproduce

- At the top of home page:



### Expected results

- Should be included functionality to help the user reset their password.

### Actual results

- No find password functionality at the moment.

## Bug 5

### Summary

- An undefined error is displayed in the user profile.

### Environment

- Test environment

### Source URL

- <https://buggy.justtestit.org/register>

### Steps to reproduce

- Login with valid username and password
- Got to profile
- Type additional info fields as below, most of fields were typed invalid data

## Additional Info

Gender

Male

Age

fggf

Address

iloi

Phone

5675

Hobby

Other

- 
- Then click 'Save' button

### Expected results

1. When the user enters invalid data for those fields, for example, typed text as Age should display an error notification to remind the user to use the correct data.
2. If entered any data with the wrong format value, it should display a clear error message, like 'Invalid age number.'

### Actual results

1. No error notification is displayed even user entered invalid data for those fields.
2. When a wrong format value is entered, an unclear error message is displayed as 'Unknow error.'



Basic

Login

zzz123

First Name

firstname

Last Name

lastname

Unknown error

Additional Info

Gender

Age

fggf

Address

iloi

Phone

5675

Hobby

Other

Additional Info

Change Password

(leave empty to keep current)

Current Password

New Pasword

Confirm Password

Language

English

Save | Cancel