

HR Analytics Dashboard - Attrition Based

Human Resources

Research & Development

Sales

Count of Employees

1470

Attribution rate

237

Attr rate%

16.1%

Avg Age

37

Avg Salary

6.50K

Avg Hike

15

Avg WLB

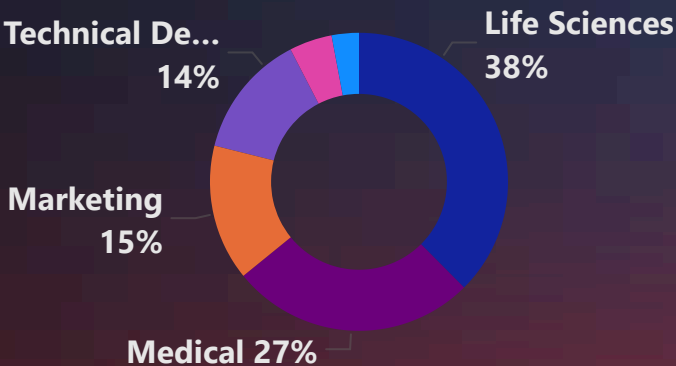
3

AttrRate by Gender

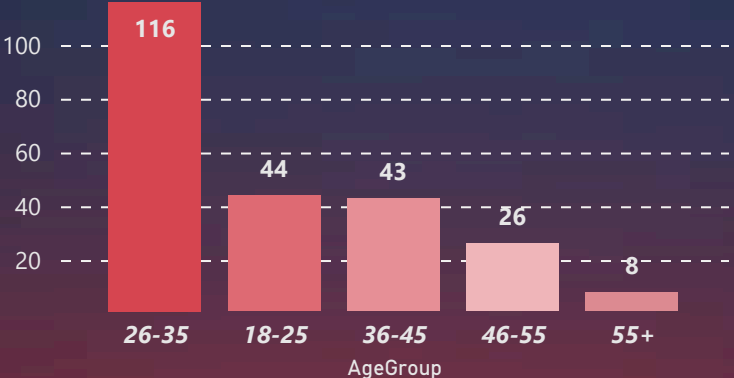
Male

Female

Attrition by Education



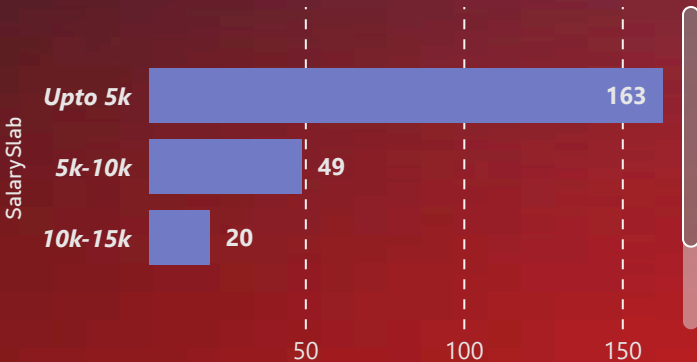
Attrition by Age Group



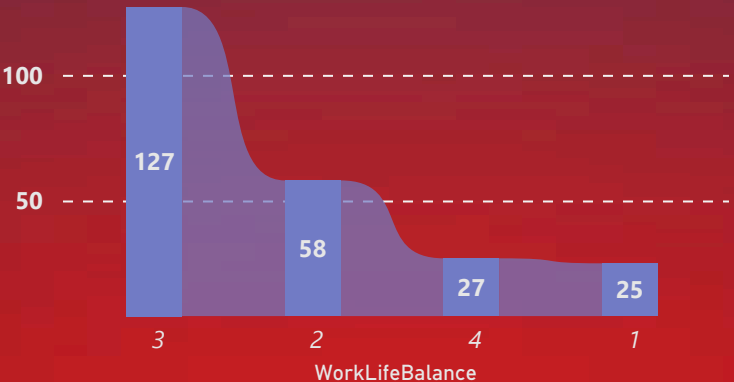
JobRole wise Attrition

JobRole	1	2	3	4
Healthcare Representative	2	2	1	4
Human Resources	5	2	3	2
Laboratory Technician	20	8	21	13
Manager	1	2	1	1
Manufacturing Director	2	2	4	2
Total	66	46	73	52

Attrition by Salary Group



Attrition by Work life balance



Attrition by Salary Group

