

Credit Card Transaction Report

55M

Total Revenue

45M

Total Trans Amt

8M

Total Interest

656K

Total Trans Cnt

Week Start Date

All

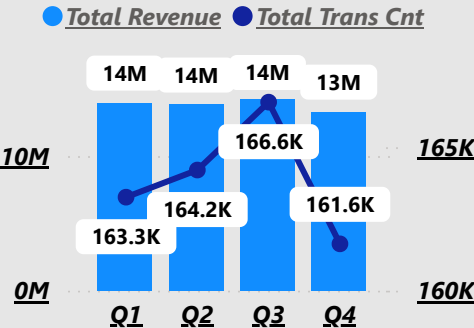


Low

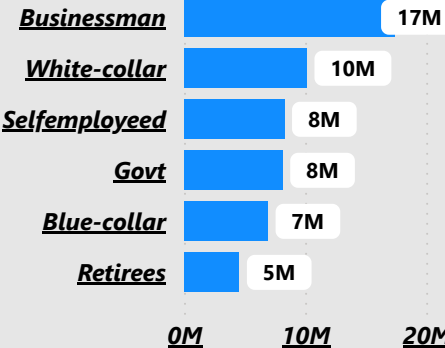
Medium

High


Total Revenue and Trans Cnt by Qtr



Total Revenue by Job Type



Total Revenue by Card Category



Blue

Silver

F

M

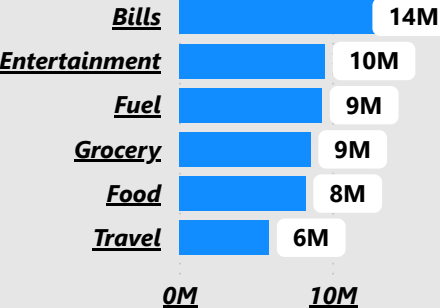
Q4

Q3

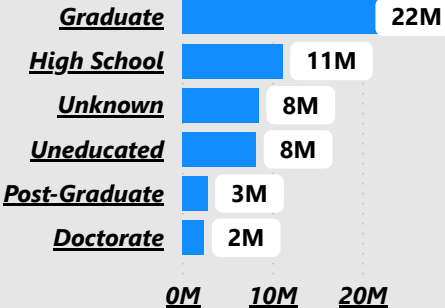
Q2

Q1

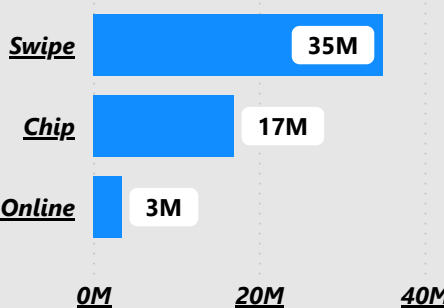
Total Revenue by Expenditure Type



Total Revenue by Education Level



Total Revenue by Card Use Type



Card Category	Total Revenue	Total Trans Amt	Total Interest Ernd
Blue	46139398	36957875	6495888
Silver	5586332	4586746	812081
Gold	2454072	2024078	373784
Platinum	1135608	953314	161629
Total	55315410	44522013	7843382