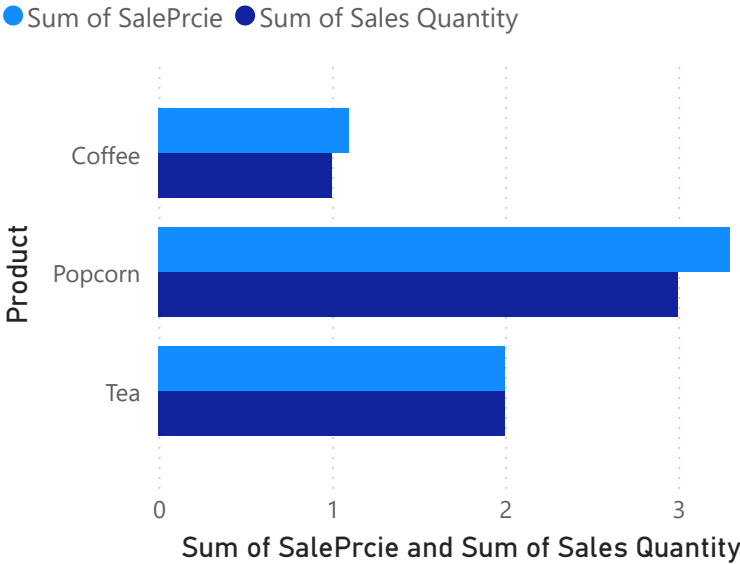
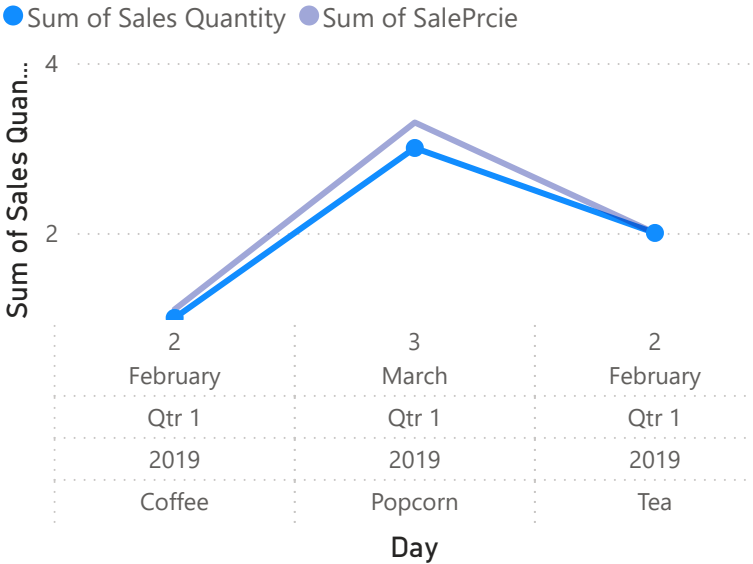


Sum of SalePrcie and Sum of Sales Quantity by Product

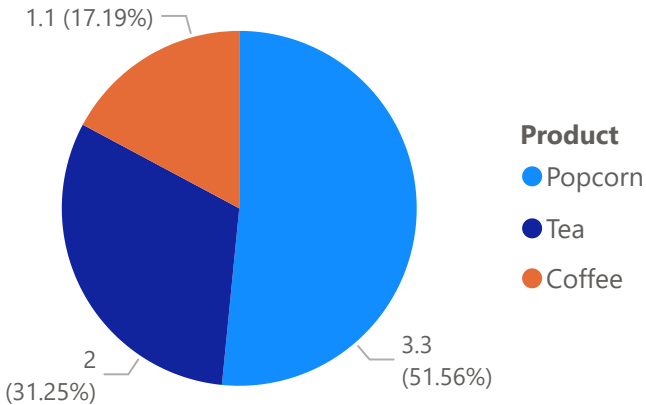


FullName	Year	Quarter	Month	Day	Sum of SalePrcie	Sum of Sales Quantity	Year	Quarter	Month	Day	Total Sales	
Angus McDonald	2019	Qtr 1	January	1	1.10	1	2019	Qtr 1	February	2	1.10	
Bea Jones	2019	Qtr 1	February	2	2.00	2	2019	Qtr 1	February	2	4.00	
Angus McDonald	2019	Qtr 1	March	3	3.30	3	2019	Qtr 1	March	3	9.90	
Total					6.40	6						15.00

Sum of Sales Quantity and Sum of SalePrcie by Product, Year, Quarter, Month and Day



Sum of SalePrcie and Sum of Sales Quantity by Product



Total Sales

15.00