



# SALES ANALYSIS

Profit

0.00M 1.47M 2.93M

Country

All

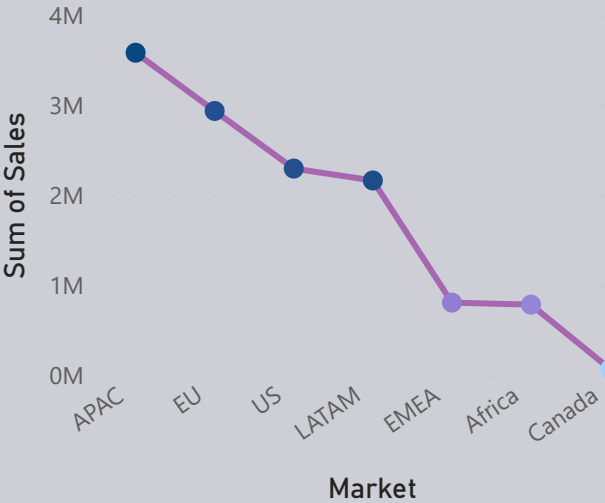
Region

All

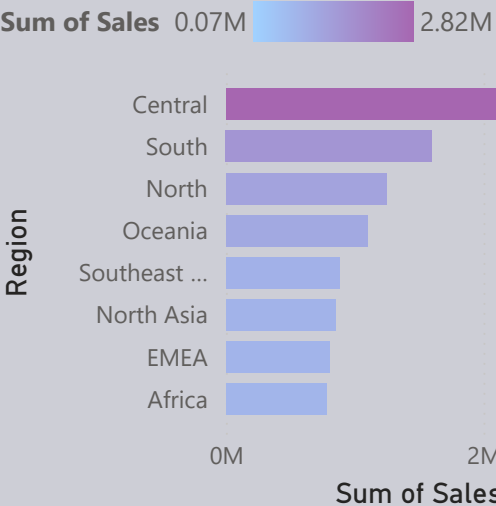
Market

All

Sum of Sales by Market

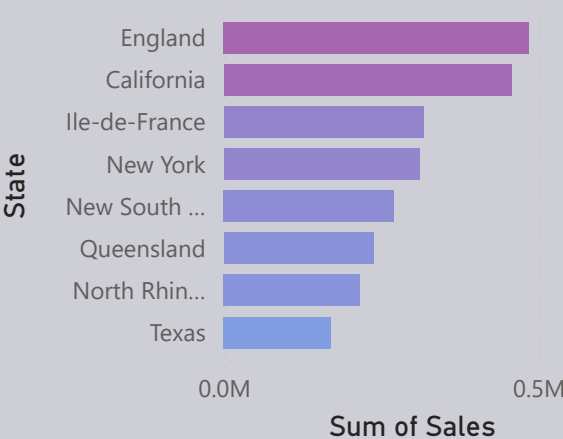


Sum of Sales by Region

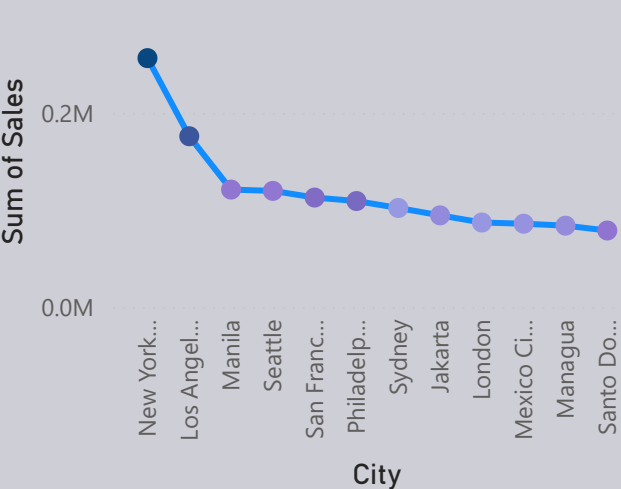


Sum of Sales by State

Sum of Sales 0.00M 0.49M

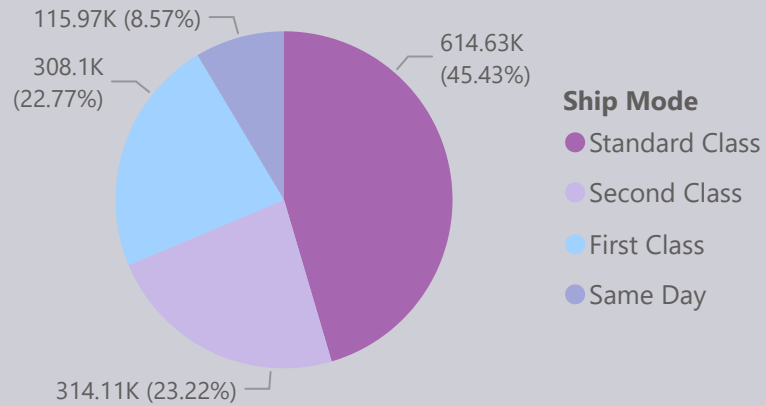


Sum of Sales by City



Market	Region	State	City	Sum of Sales
Africa	Africa	Abia	Aba	1,064.12
Africa	Africa	Abuja Capital Territory	Abuja	38.02
Africa	Africa	Adamaoua	Ngaoundere	774.09
Africa	Africa	Adamawa	Mubi	186.11
Africa	Africa	Akwa Ibom	Ikot Ekpene	281.40
Africa	Africa	Al Bahr Al Ahmar	Hurghada	2,586.66
Africa	Africa	Al Buhayrah	Damanhur	534.72
Africa	Africa	Al Buhayrah	Kafr ad Dawwar	175.11
Africa	Africa	Al Fayyum	Al Fayyum	1,164.42
Africa	Africa	Al Gharbiyah	Al Mahallah al Kubra	5,433.81
Africa	Africa	Al Gharbiyah	Tanta	650.40
Africa	Africa	Al Iskandariyah	Alexandria	19,899.39
Africa	Africa	Al Marqab	Al Khums	67.74
Africa	Africa	Al Minufiyah	Minuf	311.25
Africa	Africa	Al Minya	Al Minya	2,604.63
Africa	Africa	Al Minya	Mallawi	308.43
Africa	Africa	Al Minya	Samalut	55.56
Total				1,26,42,501.91

### Sum of Shipping Cost by Ship Mode



Ship Mode	Sum of Shipping Cost
First Class	3,08,102.54
Same Day	1,15,973.72
Second Class	3,14,111.79
Standard Class	6,14,627.66
<b>Total</b>	<b>13,52,815.70</b>