

# Credit Card Customer Report

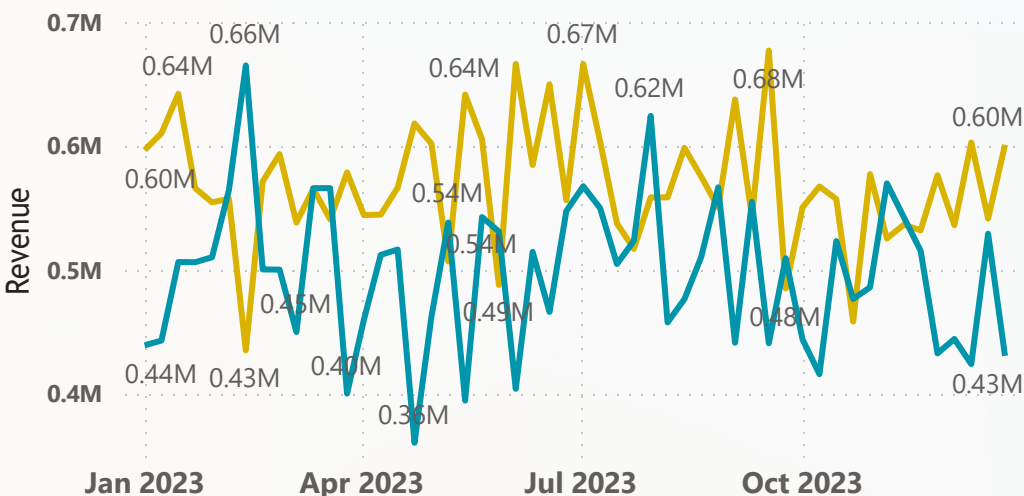
Total Revenue  
55.4M

Total Interest  
7.9M

Total Income  
577M

CSS  
3.19

Revenue vs Gender



Q4

Q3

Q2

Q1

Week\_Start\_Date

All

Low

Mid

High

Platinum

Gold

Silver

Blue

F

29.6M

M

25.8M

Customer\_Job

Revenue

Sum of  
Total\_Trans\_Amt

Sum of Income

Selfemployed

1,39,89,258.0

11224983

7,54,35,370

Businessman

1,06,38,013.0

8595931

18,72,92,178

Blue-collar

86,71,904.0

6994023

7,24,63,375

Govt

85,07,474.0

6830372

8,88,56,996

White-collar

83,23,136.0

6713203

10,41,40,130

Retirees

52,81,088.0

4241670

4,87,34,360

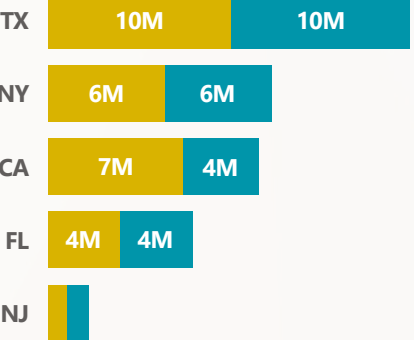
Total

5,54,10,873.0


44600182

57,69,22,409

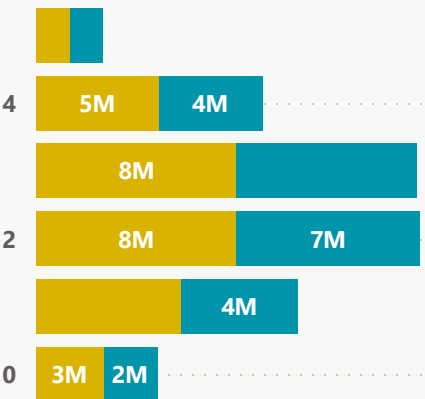
Top 5 States



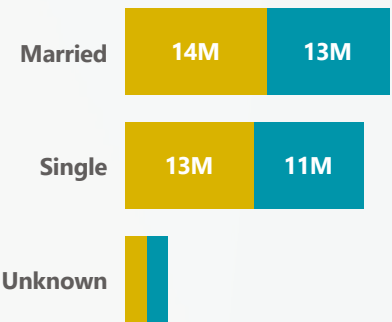
Salary Group



Dependent Count



Marital Status



Education Level

