

Total Transactions

672.458

Total Revenue

347,0 M

Average Discount

7,5%

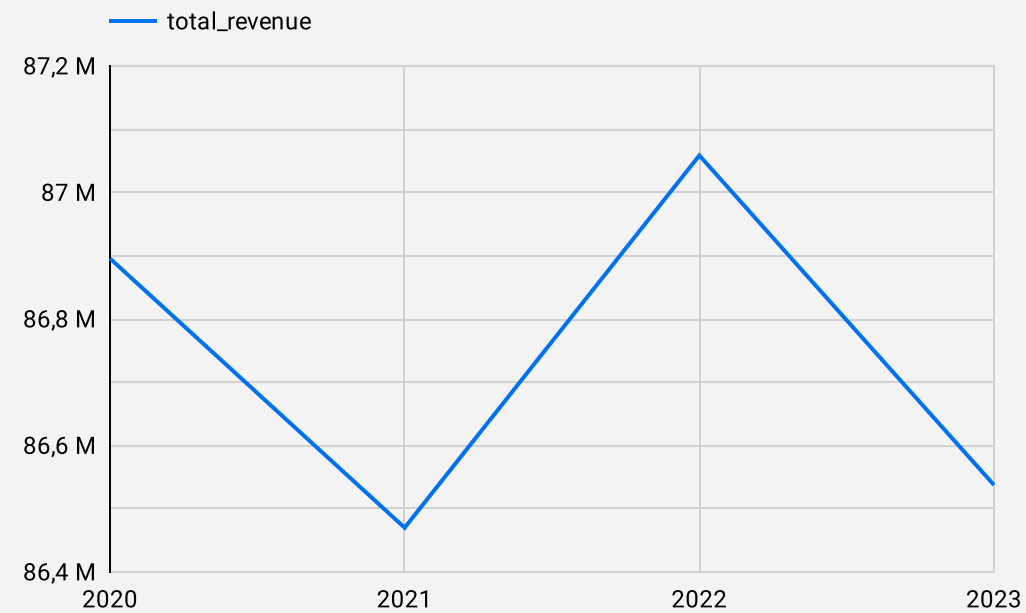
year ▼

Top 10 Provinces with the Most Transactions

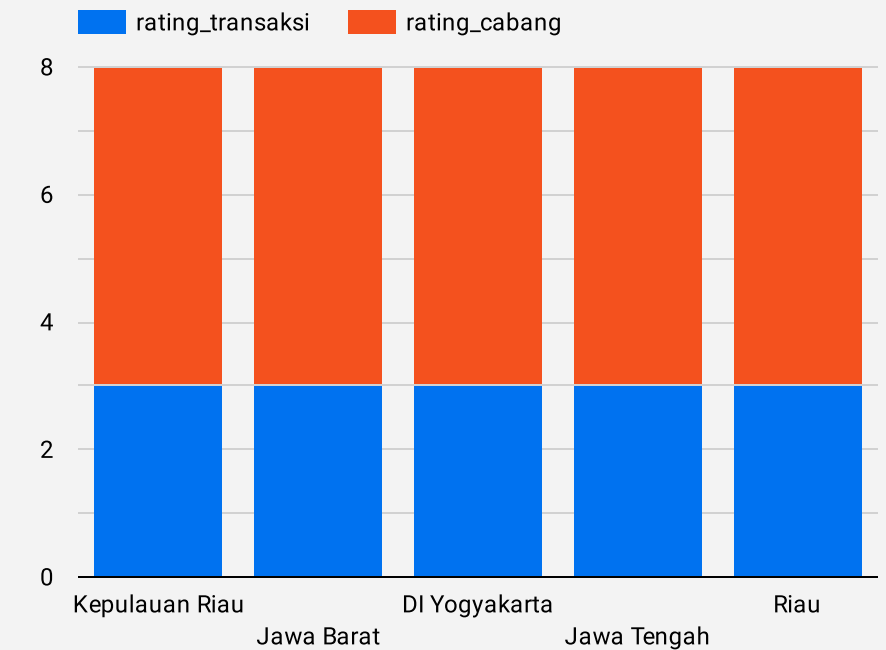
	provinsi	total_terjual ▼
1.	Jawa Barat	198.723
2.	Sumatera Utara	48.178
3.	Jawa Tengah	46.494
4.	Jawa Timur	34.766
5.	Sulawesi Utara	33.339
6.	Sumatera Barat	32.014
7.	Aceh	21.825
8.	Nusa Tenggara Barat	21.069
9.	Kalimantan Timur	20.243
10.	Riau	19.607

1 - 10 / 10 < >

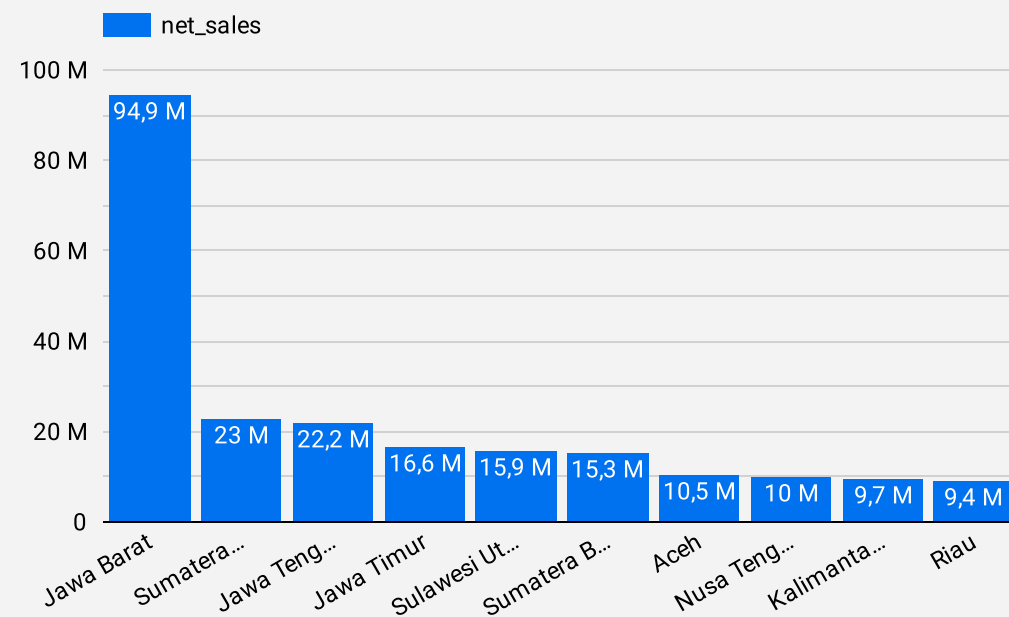
Kimia Farma's Revenue from Year to Year



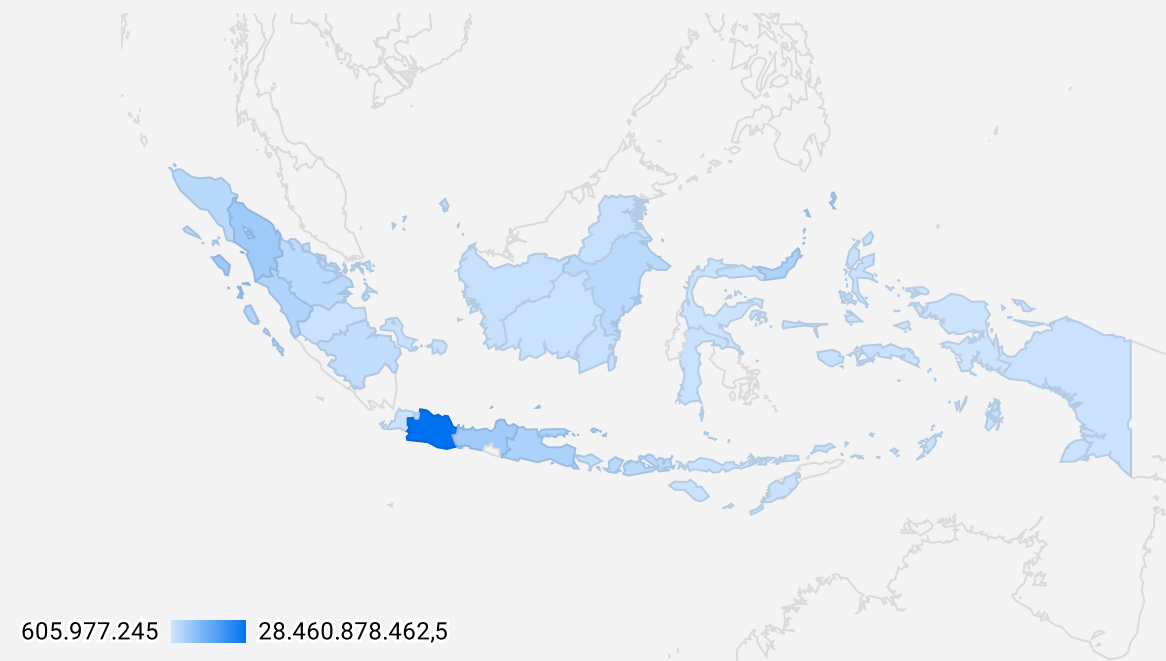
Top 5 Provinces with Highest Rating, Lowest Transaction Rating



TOP 10 NET SALES PROVINCE



Indonesia's Geo Map For Total Profit



Top 5 Best Selling Products

	product_id	total_terjual ▼
1.	KF519	4.608
2.	KF262	4.590
3.	KF346	4.587
4.	KF576	4.582
5.	KF943	4.582

1 - 5 / 5 < >