

✕

✓

1 Parameter = {
2 ("total_sales", NAMEOF(issues (2))["total_sales"], 0)
}

▼

total sales
\$34M

total boxes
2M

total cost
13.52M

total...
6K

total profit
\$21M

profit %
60.29%

lbs count
753

Parameter

total sales

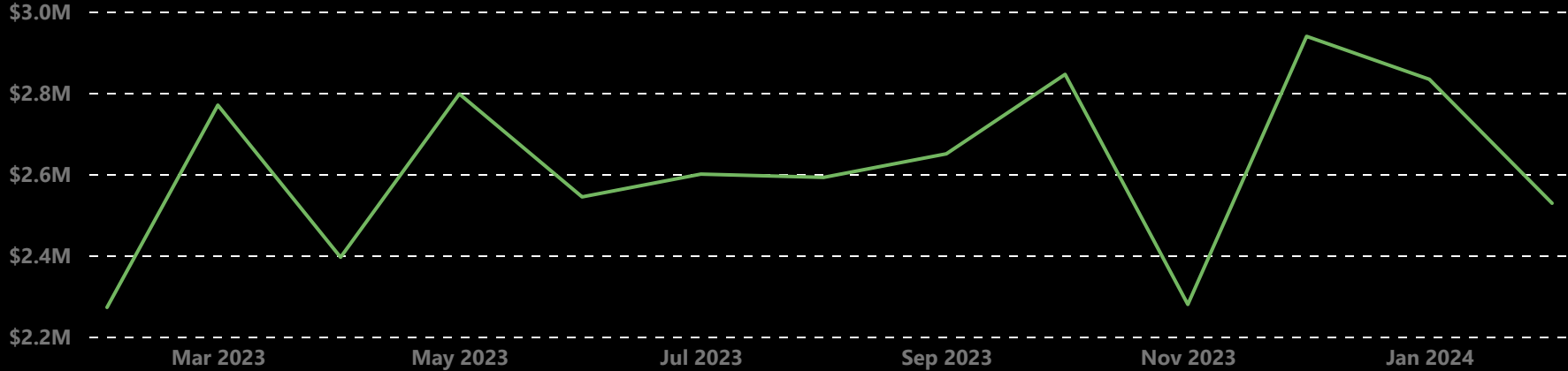
total cost

total boxes

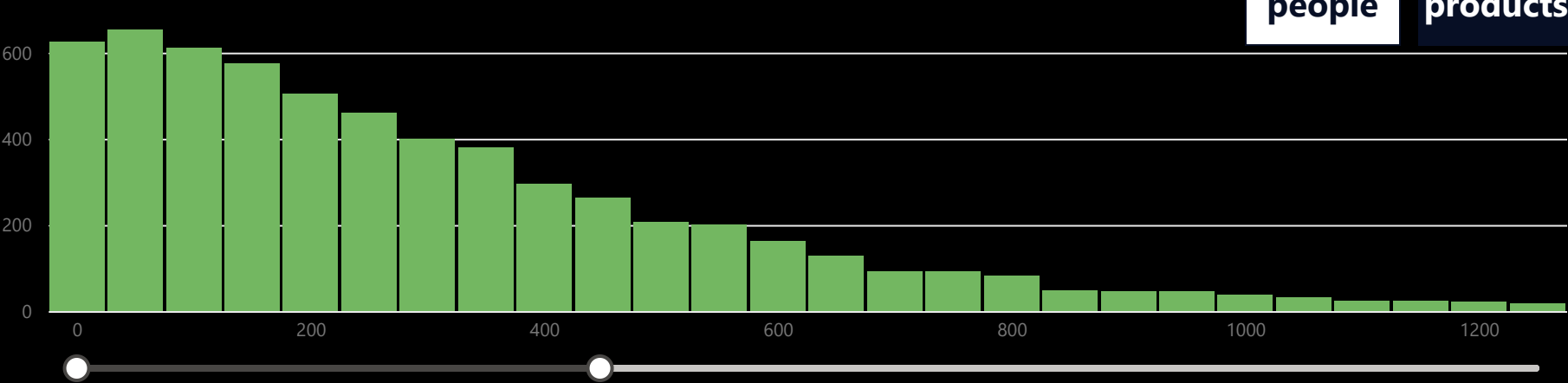
total profit

total shipments

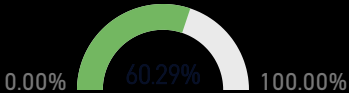
total sales by Start of Month



total shipments by Boxes (bins)



profit %



Product	total sales	total profit	profit %
Organic Choco Syrup	\$2,107K	\$1,208K	57.32%
Peanut Butter Cubes	\$2,029K	\$1,768K	87.14%
99% Dark & Pure	\$1,976K	\$1,462K	73.98%
Manuka Honey Choco	\$1,839K	\$1,452K	78.93%
Fruit & Nut Bars	\$1,827K	\$1,155K	63.25%
After Nines	\$1,824K	\$1,013K	55.55%
Almond Choco	\$1,788K	\$1,281K	71.61%
Orange Choco	\$1,788K	\$1,421K	79.50%
Smooth Silky Salty	\$1,717K	\$1,449K	84.41%
Caramel Stuffed Bars	\$1,611K	\$623K	38.67%
Baker's Choco Chips	\$1,470K	\$255K	17.36%
Spicy Special Slims	\$1,456K	\$945K	64.92%
White Choc	\$1,448K	\$881K	60.80%
Drinking Coco	\$1,421K	\$379K	26.68%
Raspberry Choco	\$1,409K	\$833K	59.13%
50% Dark Bites	\$1,335K	\$363K	27.19%
Milk Bars	\$1,322K	\$997K	75.46%
85% Dark Bars	\$1,292K	\$462K	35.77%
Choco Coated Almonds	\$1,236K	\$944K	76.39%
70% Dark Bites	\$1,223K	\$713K	58.25%
Eclairs	\$1,044K	\$463K	44.33%
Mint Chip Choco	\$881K	\$458K	51.94%
Total	\$34,043K	\$20,524K	60.29%