

₹ 984.87M

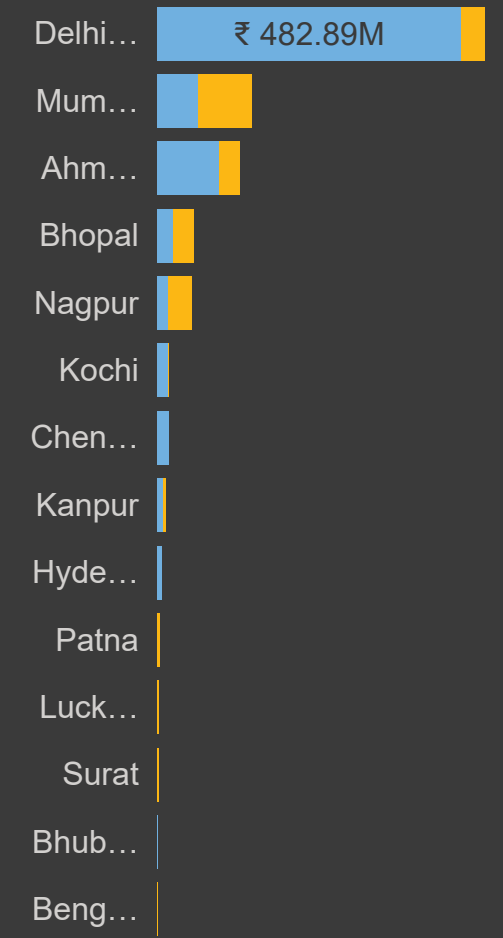
Revenue

2M

Sales Qty

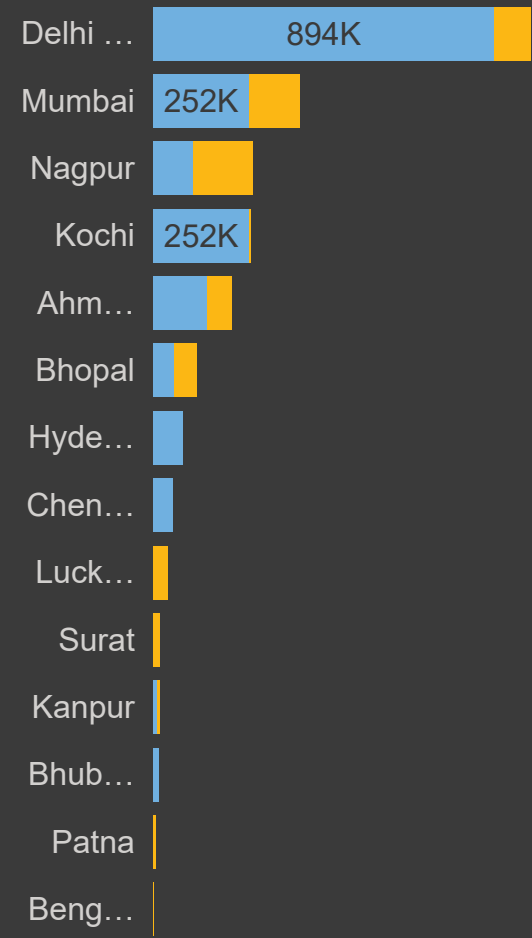
Revenue by Markets

custo... Brick & Mortar E-Commerce

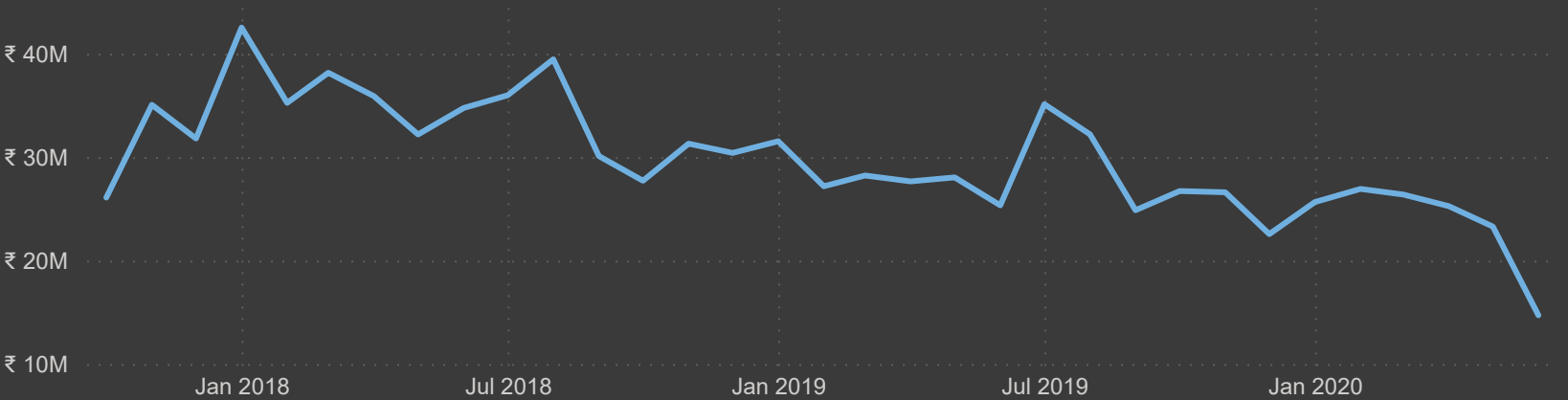


Sales Qty by Markets

custo... Brick & Mortar E-Commerce

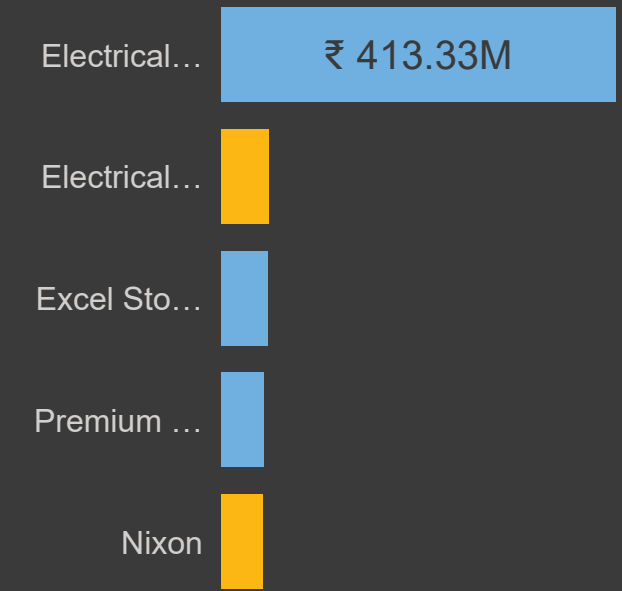


Revenue Trend



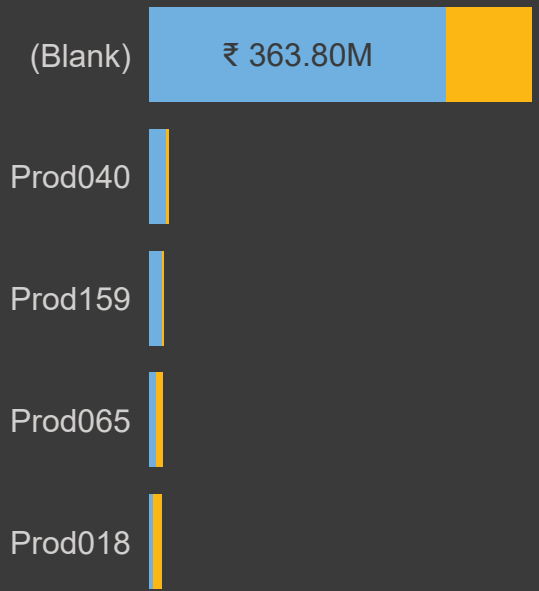
Top 5 Customers

customer_type Brick & Mortar E-Commerce



Top 5 Products

custome... Brick & Mortar E-Commerce



₹ 142.22M

Revenue

350K

Sales Qty

2017

2018

2019

2020

Jan 20

Feb 20

Mar 20

Apr 20

May 20

Jun 20

Revenue Trend

Revenue LY Revenue

40M

20M

0M

January

February

March

April

May

June

2020

Revenue Contribution by Markets

Delhi NCR 54.65%

Mumbai 14.19%

Ahmedabad 12.66%

Nagpur 5.80%

Bhopal 5.39%

Kochi 1.92%

Chennai 1.73%

Kanpur 1.53%

Hyderabad 0.85%

Patna 0.63%

Lucknow 0.35%

Surat 0.18%

Bhubaneswar 0.11%

Top 5 Customers

customer_type Brick & Mortar E-Commerce

Electrical... ₹ 65.64M

Excel Sto...

Premium ...

Electrical...

Info Stores

Top 5 Products

custome... Brick & Mortar E-Commerce

(Blank) ₹ 52.46M

Prod047

Prod061

Prod071

Prod065