

275K

Total Quantity Sold

₹ 110M

Total Sale

₹ 13M

Total Profit

Australia

Region With most Revenue

Q3

Quarter With Most Revenue

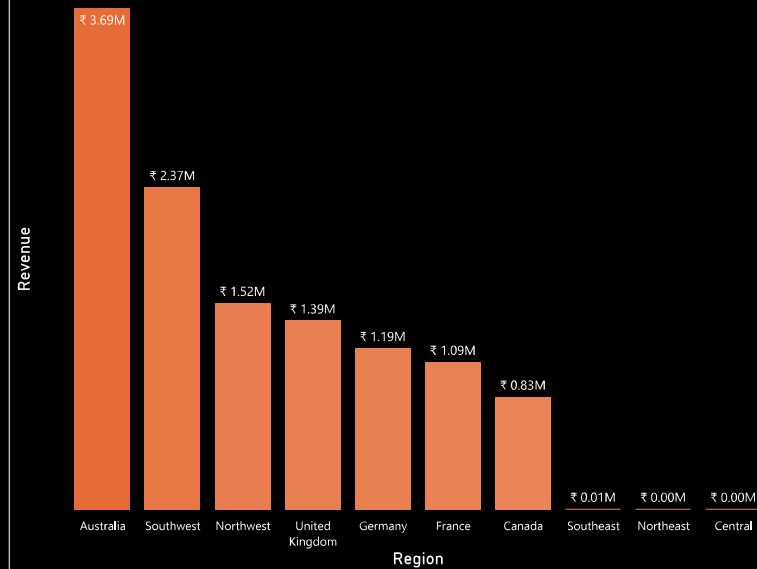
Year, Quarter

☐ Select all☒ FY2018☒ FY2019☒ FY2020

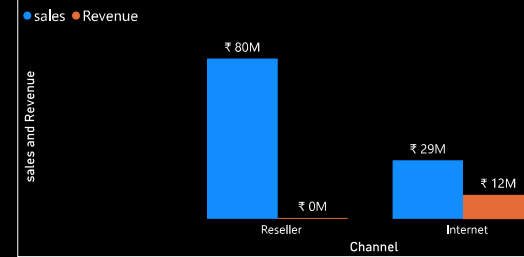
Country-Region

☐ Select all☒ Australia☒ Canada☒ France☒ Germany☒ United Kingdom☒ United States

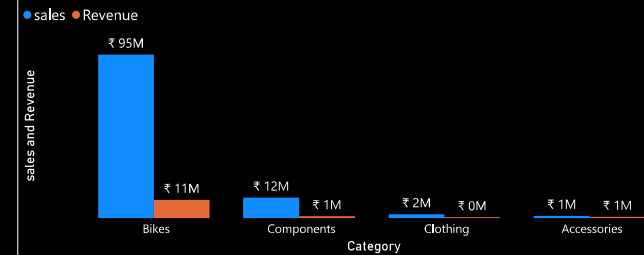
## Total Revenue By Region



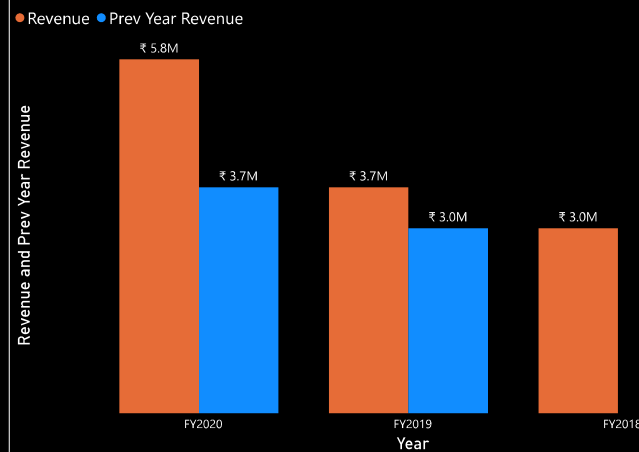
## Revenue &amp; Sales By Channel



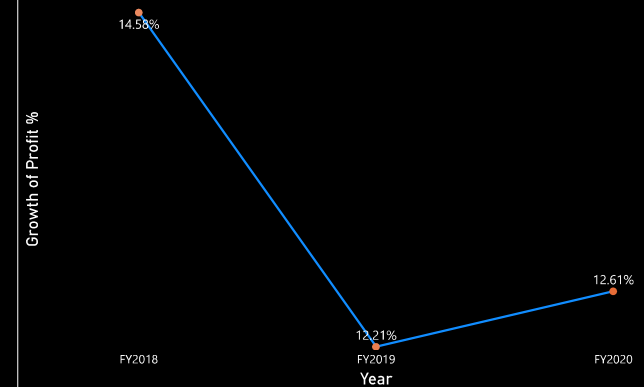
## Revenue &amp; Sales By Category



## Revenue By Current Year &amp; Prev Year



## Profit % By Year And Quarter



## Revenue Current Year Vs Prev Year



## Revenue By CustomerSegment

