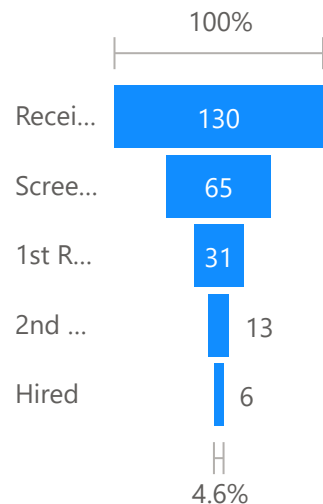
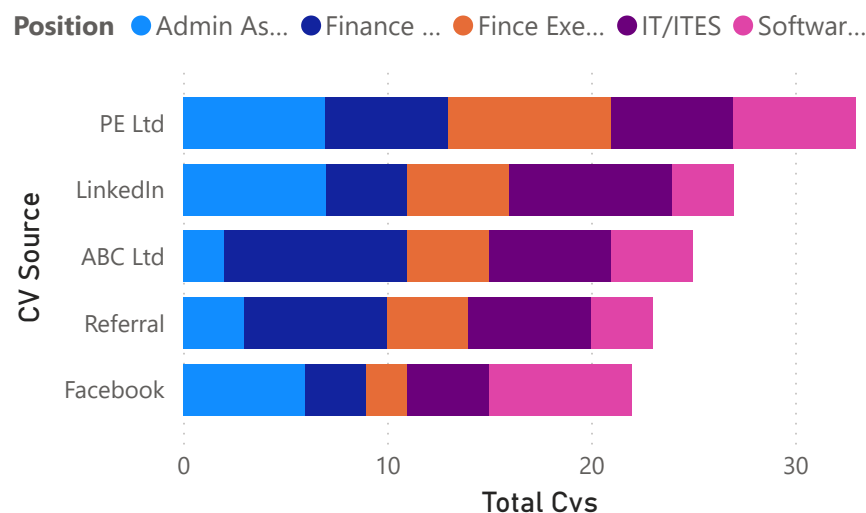


# Recruitment process Analysis

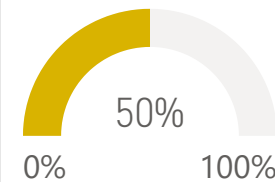
Funnel by Type



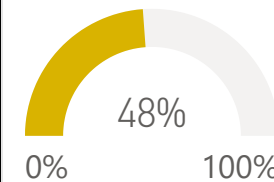
Total Cvs by CV Source and Position



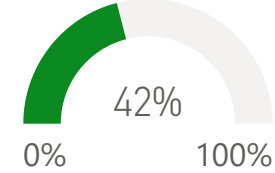
Qualified



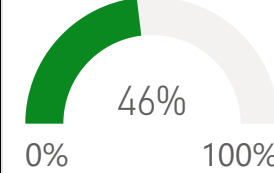
Scrnd-fstrnd



\_1rnd-\_2rnd



\_2rnd-\_Hired



Recuriter Name

All

Recuriter Name

All

Recuriter Name

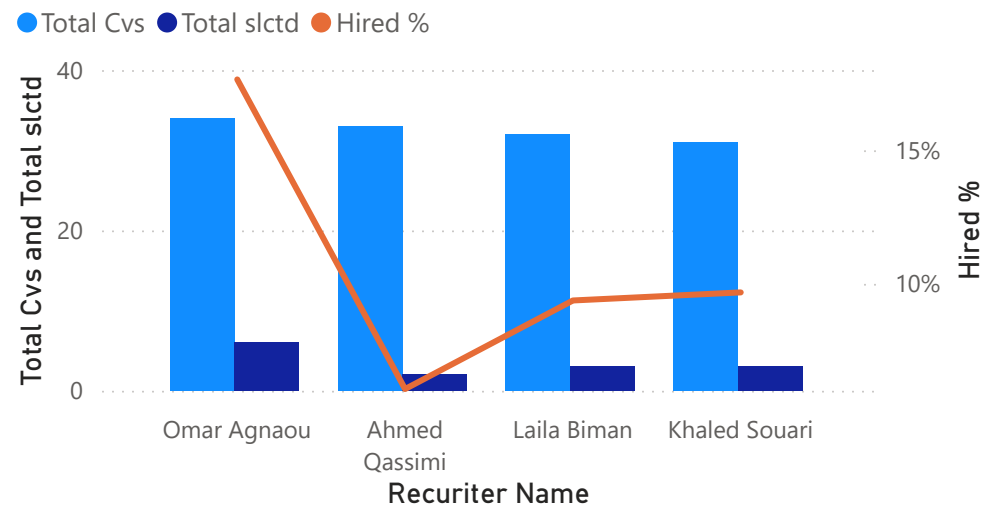
All

Date

4/3/2023

6/10/2023

Total Cvs, Total slctd and Hired % by Recuriter Name



At 34, Omar Agnaou had the highest Total Cvs and was 9.68% higher than Khaled Souari, which had the lowest Total Cvs at 31.

Total Cvs and total Total slctd are positively correlated with each other.

Omar Agnaou accounted for 26.15% of Total Cvs.

Across all 4 Recuriter Name, Total Cvs ranged from 31 to 34, Total slctd ranged from 2 to 6, and Hired % ranged from 6% to 18%.

Total Total Cvs was highest for IT/ITES at 30, followed by Finance Head, and Admin Assistant.

ABC Ltd in Position Finance Head made up 6.92% of Total Cvs.

Average Total Cvs was highest for IT/ITES at 6, followed by Finance Head and

130  
Total Cvs

65  
Screened Cvs

34  
First Round A

16  
Second Round A

5  
Hired

9