

HR ANALYTICS DASHBOARD

Total Employees



1470

Attrition Count



0

Attrition Rate



0.00

Active Employees



1470

Average Age



37

Female

Male

Divorced

Married

Single

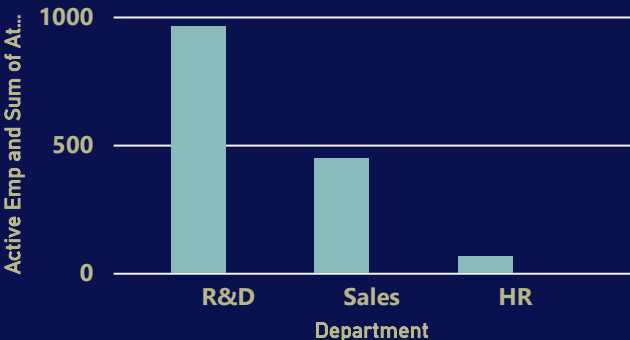
Average of Monthly Income by Job Role and Gender

Gender ● Female ● Male

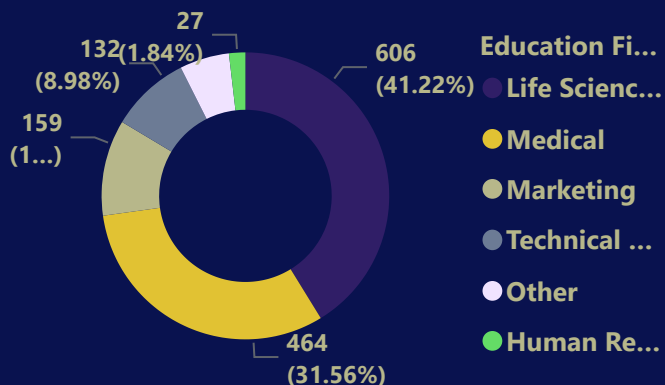


Active Emp and Sum of Attrition Count by Department

● Active Emp ● Sum of Attrition Count

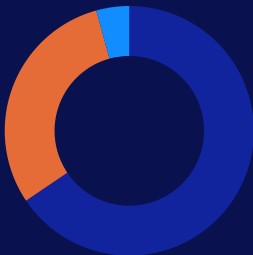


Active Emp by Education Field

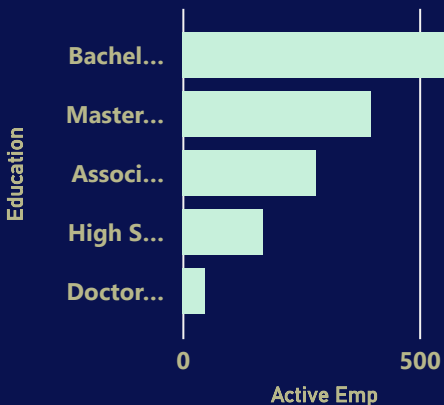


Sum of Performance Rating by Department

Dep... ● R&D ● Sales ● HR

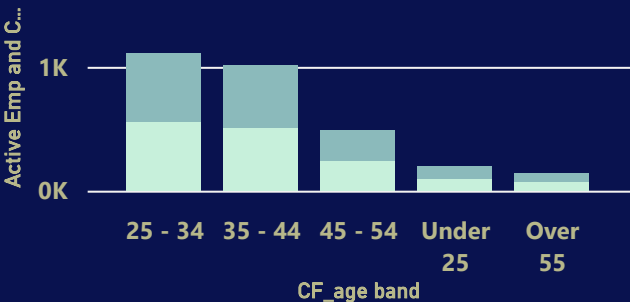


Active Emp by Education



Active Emp and Count of Gender by CF_age band

● Active Emp ● Count of Gender



Job Satisfaction

Job Role	1	2	3	4	Total
Healthcare Representative	26	19	43	43	131
Laboratory Technician	10	16	13	13	52
Manufacturing Director	56	48	75	80	259
Research Scientist	21	21	27	33	102
	26	32	49	38	145
	15	16	27	22	80
	54	53	90	95	292
	69	54	91	112	326
Total	289	280	442	459	1470

1470

Sum of Employee Count

 Select or drag fields to populate this visual



1470

Active Emp