

ARGENTINIAN CEREALS
INTERNATIONAL TRADE

PERIOD

December, 2022

CEREAL

All

PARTNER REGION

All

PARTNER COUNTRY

All

TRADE FLOW

All

CLEAR FILTERS

EXPORT VALUES: FOB
IMPORT VALUES: CIF
CURRENCY: USD

| MONTHLY VALUES | | | MOVING ANNUAL TOTAL [MAT] | | | HH INDEX [MAT] | | RCA |
|----------------|---------------|-------------|---------------------------|---------------|-------------|----------------|---------------|------|
| CURRENT | PREVIOUS YEAR | % OF CHANGE | CURRENT | PREVIUOS YEAR | % OF CHANGE | CURRENT | PREVIOUS YEAR | YEAR |
| 700.34M | 1.10bn | -36.36% | 12.79bn | 12.99bn | -1.55% | 701.63 | 793.12 | 4.85 |

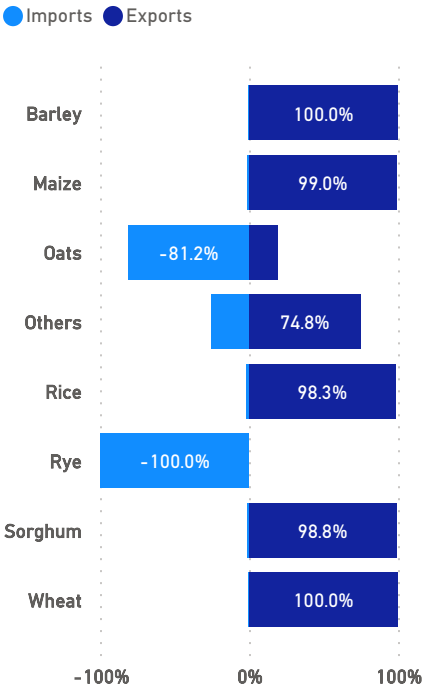
METRICS MONITORING

METRIC

MAT

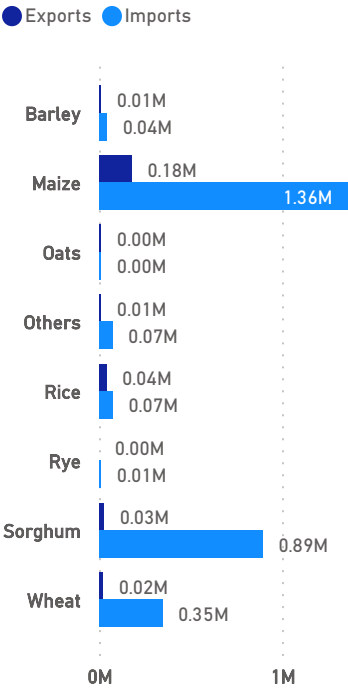
TRADE FLOWS MAT VALUES

2022-01-01 to 2022-12-31



VALUE BY TONNE: MAT

2022-01-01 to 2022-12-31



VALUE BY PARTNER: MAT

2022-01-01 to 2022-12-31



SERIES MONITORING

MONTHS

24

VALUE

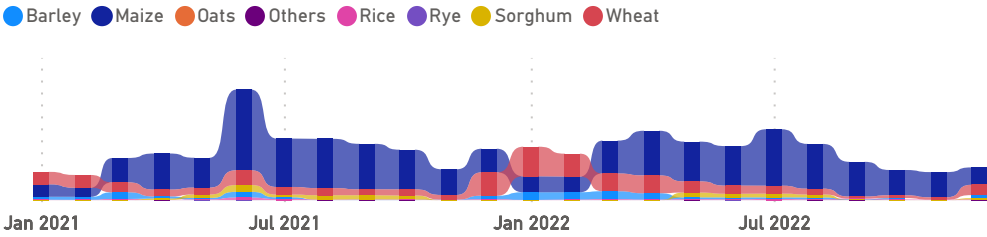
Total Value

BALANCE

Balance Gain

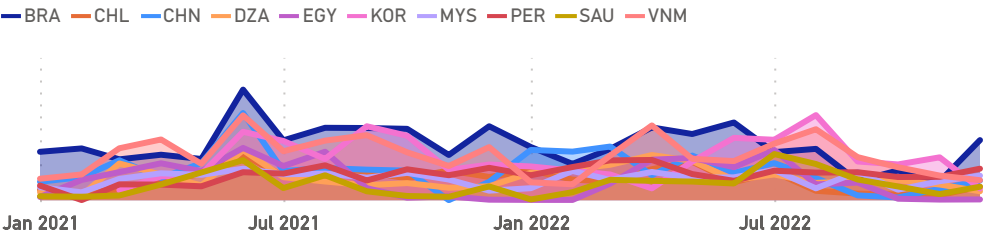
EXPORTS AND IMPORTS BY CEREAL: TOTAL VALUE

From 2021-01-01 to 2022-12-01



EXPORTS AND IMPORTS TOP 10 PARTNERS: TOTAL VALUE

From 2021-01-01 to 2022-12-01



MONTHLY BALANCE VALUE % OF CHANGE BY CEREAL

From 2021-02-01 to 2022-12-01

