

COLOMBIA REAL STATE PRICING: AUGUST 2020 TO SEPTEMBER 2021

Province

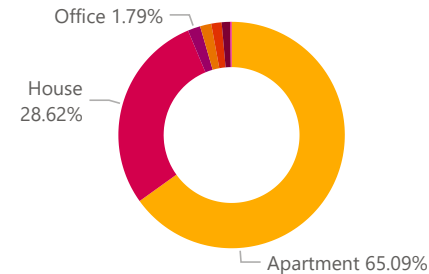
All



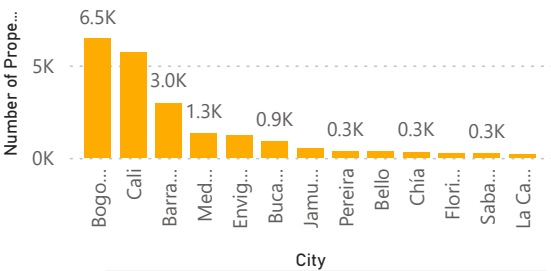
N° Properties

24K

Number of Properties by Property type



Number of Properties by City



Type of Operation

Lease

11004 46.69%
N° of Properties %GT Number of Properties

Sale

12565 53.31%
N° of Properties %GT Number of Properties

Property Type

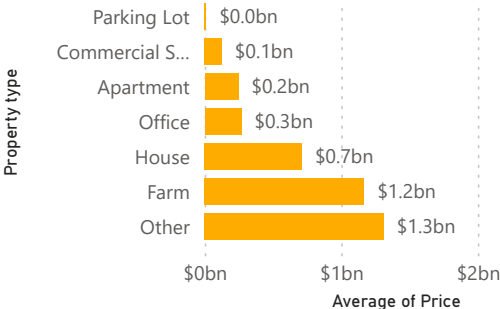
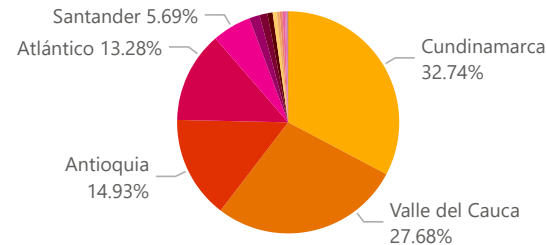
Apartment

15342
N° of Properties

House

6746
N° of Properties

Number of Properties by Province



\$COP

\$0 \$30,000,000,000

Operation Date

08/01/2020 09/30/2021



Number of Properties by Year, Month and Property type

