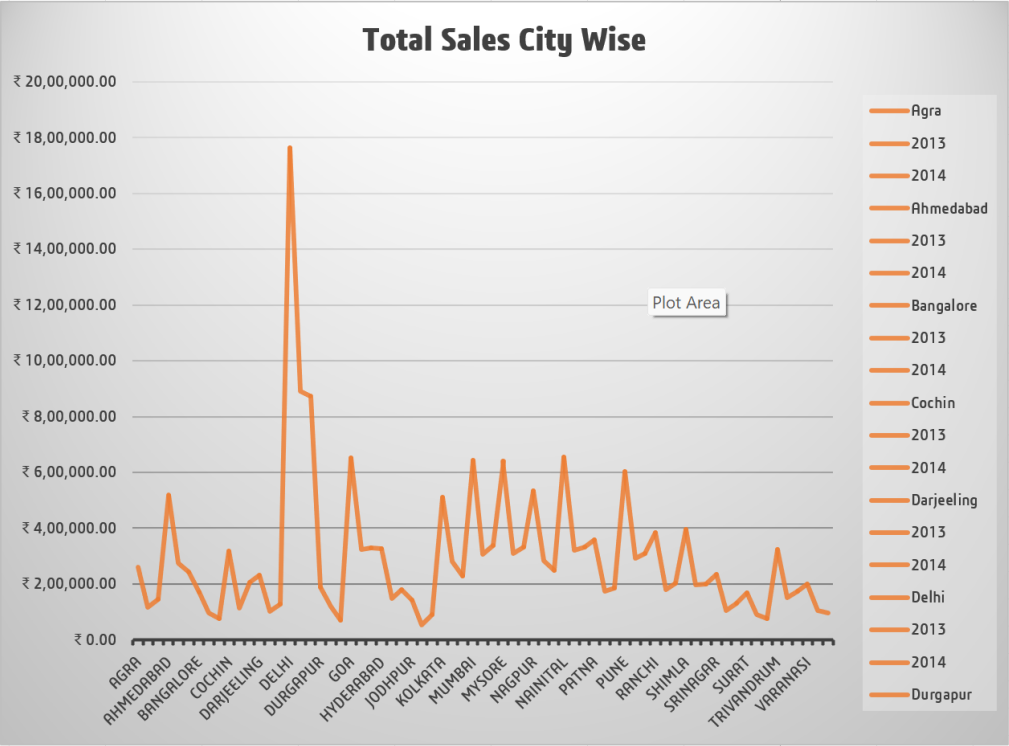


# AMAZON SALES DASHBOARD 2024

Row Labels	Sum of Units	Sum of Total Sales	Growth Rate
Agra	877	₹ 2,59,971.00	
2013	410	₹ 1,15,093.00	
2014	467	₹ 1,44,878.00	25.88%
Ahmedabad	1687	₹ 5,17,965.00	
2013	911	₹ 2,74,939.00	
2014	776	₹ 2,43,026.00	-11.61%
Bangalore	580	₹ 1,71,788.00	
2013	322	₹ 96,694.00	
2014	258	₹ 75,094.00	-22.34%
Cochin	1033	₹ 3,18,710.00	
2013	364	₹ 1,14,186.00	
2014	669	₹ 2,04,524.00	79.11%
Darjeeling	728	₹ 2,31,032.00	
2013	328	₹ 1,01,924.00	
2014	400	₹ 1,29,108.00	26.67%
Delhi	5798	₹ 17,64,426.00	
2013	2882	₹ 8,90,532.00	
2014	2916	₹ 8,73,894.00	-1.87%
Durgapur	615	₹ 1,88,769.00	
2013	389	₹ 1,18,953.00	
2014	226	₹ 69,816.00	-41.31%
Goa	2147	₹ 6,52,865.00	
2013	1055	₹ 3,24,585.00	
2014	1092	₹ 3,28,280.00	1.14%
Hyderabad	1079	₹ 3,26,784.00	

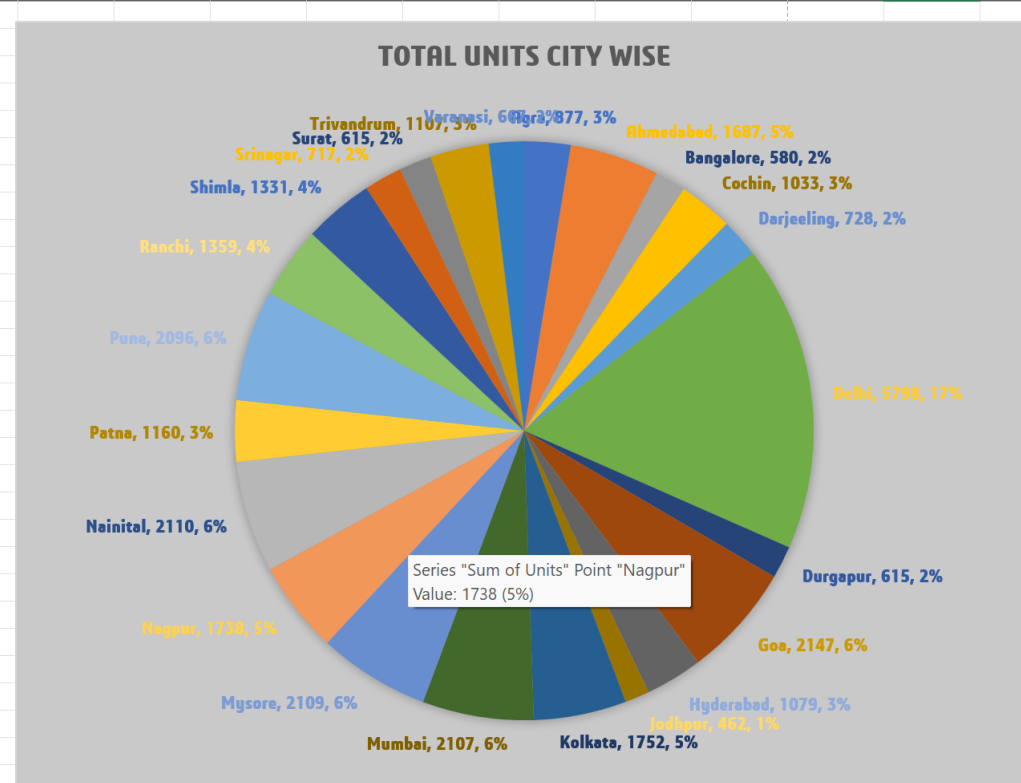


[-] <b>Bangalore</b>	<b>580</b>		<b>₹ 1,71,788.00</b>	
2013	322		₹ 96,694.00	
2014	258		₹ 75,094.00	-22.34%
[-] <b>Cochin</b>	<b>1033</b>		<b>₹ 3,18,710.00</b>	
2013	364		₹ 1,14,186.00	
2014	669		₹ 2,04,524.00	79.11%
[-] <b>Darjeeling</b>	<b>728</b>		<b>₹ 2,31,032.00</b>	
2013	328		₹ 1,01,924.00	
2014	400		₹ 1,29,108.00	26.67%
[-] <b>Delhi</b>	<b>5798</b>		<b>₹ 17,64,426.00</b>	
2013	2882		₹ 8,90,532.00	
2014	2916		₹ 8,73,894.00	-1.87%
[-] <b>Durgapur</b>	<b>615</b>		<b>₹ 1,88,769.00</b>	
2013	389		₹ 1,18,953.00	
2014	226		₹ 69,816.00	-41.31%
[-] <b>Goa</b>	<b>2147</b>		<b>₹ 6,52,865.00</b>	
2013	1055		₹ 3,24,585.00	
2014	1092		₹ 3,28,280.00	1.14%
[-] <b>Hyderabad</b>	<b>1079</b>		<b>₹ 3,26,784.00</b>	
2013	501		₹ 1,47,963.00	
2014	578		₹ 1,78,821.00	20.86%
[-] <b>Jodhpur</b>	<b>462</b>		<b>₹ 1,43,611.00</b>	
2013	179		₹ 54,259.00	
2014	283		₹ 89,352.00	64.68%
[-] <b>Kolkata</b>	<b>1752</b>		<b>₹ 5,10,157.00</b>	
2013	933		₹ 2,80,208.00	
2014	819		₹ 2,29,949.00	-17.94%
[-] <b>Mumbai</b>	<b>2107</b>		<b>₹ 6,43,215.00</b>	
2013	1035		₹ 3,05,243.00	
2014	1072		₹ 3,37,972.00	10.72%
[-] <b>Mysore</b>	<b>2109</b>		<b>₹ 6,39,673.00</b>	
2013	997		₹ 3,08,068.00	
2014	1112		₹ 3,31,605.00	7.64%
[-] <b>Nagpur</b>	<b>1738</b>		<b>₹ 5,34,082.00</b>	
2013	911		₹ 2,83,980.00	
2014	827		₹ 2,50,102.00	-11.93%



TOTAL UNITS CITY WISE

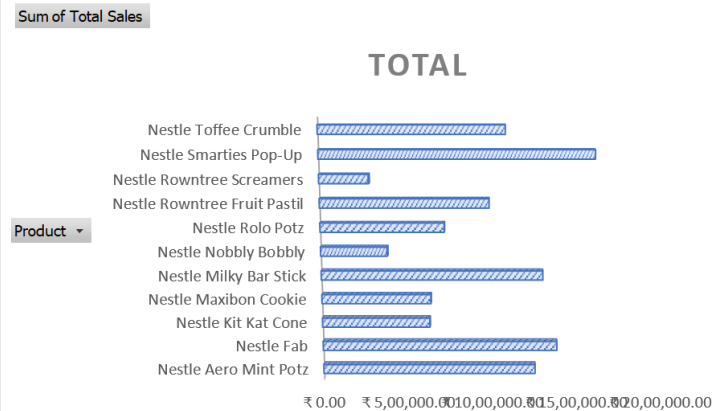
📍 Nagpur	1738	₹ 5,34,082.00	
2013	911	₹ 2,83,980.00	
2014	827	₹ 2,50,102.00	-11.93%
📍 Nainital	2110	₹ 6,55,124.00	
2013	1068	₹ 3,22,037.00	
2014	1042	₹ 3,33,087.00	3.43%
📍 Patna	1160	₹ 3,59,030.00	
2013	576	₹ 1,72,734.00	
2014	584	₹ 1,86,296.00	7.85%
📍 Pune	2096	₹ 6,02,513.00	
2013	996	₹ 2,92,705.00	
2014	1100	₹ 3,09,808.00	5.84%
📍 Ranchi	1359	₹ 3,82,835.00	
2013	627	₹ 1,79,615.00	
2014	732	₹ 2,03,220.00	13.14%
📍 Shimla	1331	₹ 3,96,905.00	
2013	625	₹ 1,97,984.00	
2014	706	₹ 1,98,921.00	0.47%
📍 Srinagar	717	₹ 2,34,890.00	
2013	328	₹ 1,03,420.00	
2014	389	₹ 1,31,470.00	27.12%
📍 Surat	615	₹ 1,67,707.00	
2013	325	₹ 90,997.00	
2014	290	₹ 76,710.00	-15.70%
📍 Trivandrum	1107	₹ 3,23,774.00	
2013	512	₹ 1,50,737.00	
2014	595	₹ 1,73,037.00	14.79%
📍 Varanasi	667	₹ 2,00,799.00	
2013	356	₹ 1,03,479.00	
2014	311	₹ 97,320.00	-5.95%
Grand Total	33874	₹ 1,02,26,625.00	



## PRODUCT WISE SALES

# PRODUCT WISE SALES

Row Labels	Sum of Total Sales
Nestle Aero Mint Potz	₹ 12,52,203.00
Nestle Fab	₹ 13,79,740.00
Nestle Kit Kat Cone	₹ 6,31,179.00
Nestle Maxibon Cooki	₹ 6,38,340.00
Nestle Milky Bar Stick	₹ 12,93,337.00
Nestle Nobbly Bobbly	₹ 3,86,345.00
Nestle Rolo Potz	₹ 7,19,702.00
Nestle Rowntree Fruit	₹ 9,79,502.00
Nestle Rowntree Screi	₹ 2,85,069.00
Nestle Smarties Pop-L	₹ 15,88,831.00
Nestle Toffee Crumble	₹ 10,72,377.00
Grand Total	₹ 1,02,26,625.00



# State Wise Sales

## State Wise Total Sales

Total Sales

₹ 100.00 ₹ 12,000.00

# State Wise Sales

## State Wise Total Sales

Total Sales

₹ 100.00

₹ 12,000.00

