

# Store Sales Analysis

- Here I did analysis on store dataset and created a dashboard report in power bi.
- This is the dashboard report



## Here are the conclusions from the analysis

### 1. Years

- The dataset included the store sales information from year 2012 to 2014
- Here I used the years as slicer to filter the sales that I need to look.



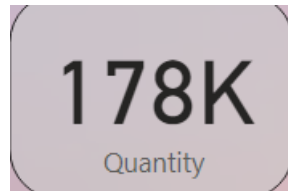
### 2. Sales

- This shows the total sales of the sales.
- A card visual is used to represent the total sales.



### 3. Quantity

- Quantity shows the total number of sales done from 2012 to 2014



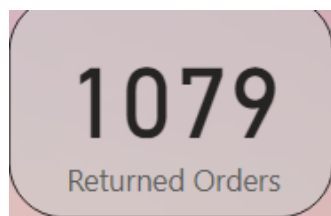
### 4. Delivery days

- Here I tried to analyze the average days needed for delivery of products
- As the number of delivery days can be one of the important factor for store performance.



### 5. Returned orders

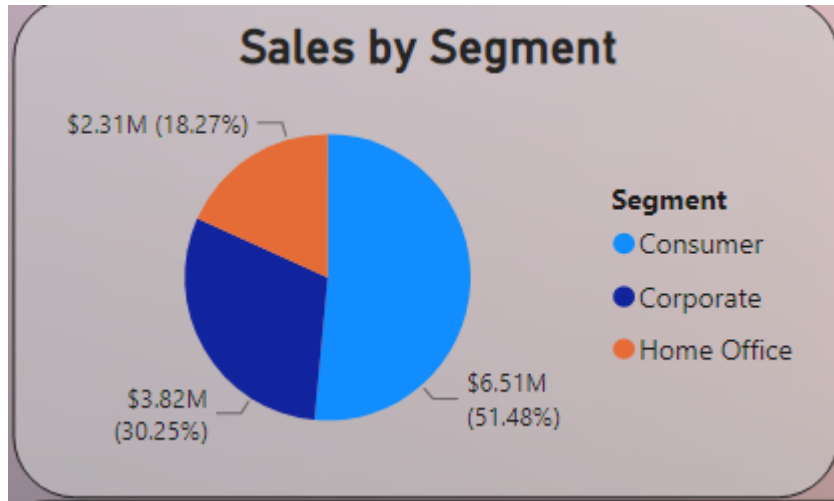
- Returned orders can be used as a performance measure of store sales.



### 6. Sales by segment

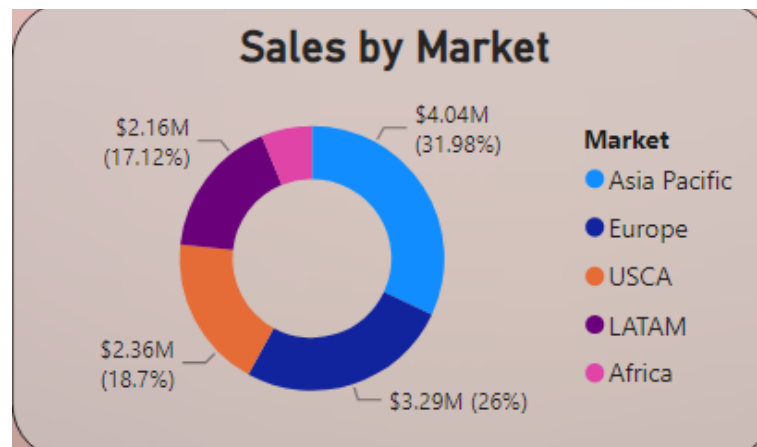
- Segments are the different categories in which the sales are categorized.
- Here are 3 different categories:
  - Consumer
  - Corporate
  - Home Office

- Here I choose pie chart to represent
- As we can see that maximum sales are from Consumer segment, followed by corporate and lastly Home office.



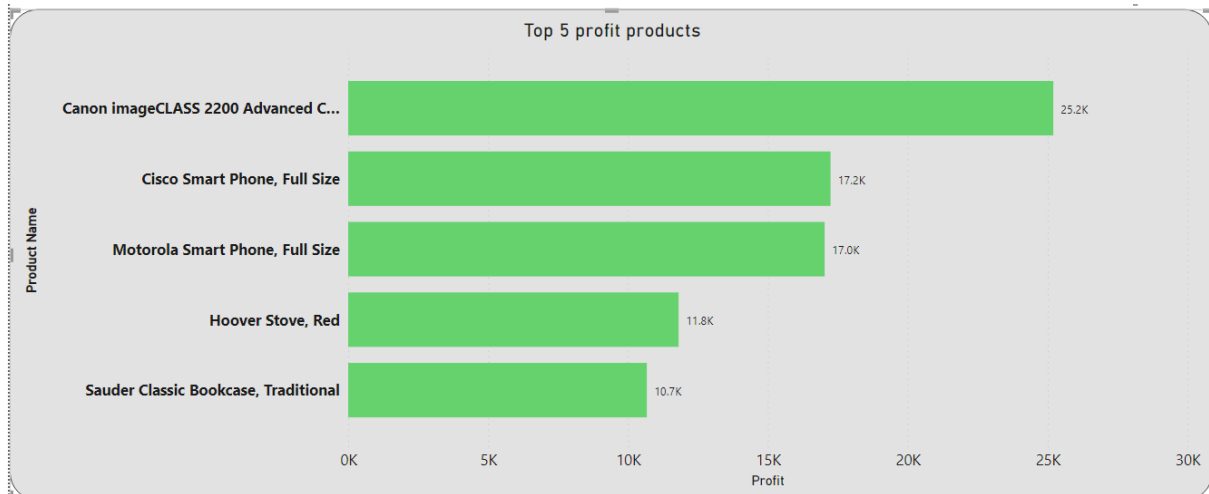
#### 7. Sales by market

- Here in this donut chart we can see the sales from different regions.
- As we can see most of the sales are from Asia Pacific and the least is from Africa.



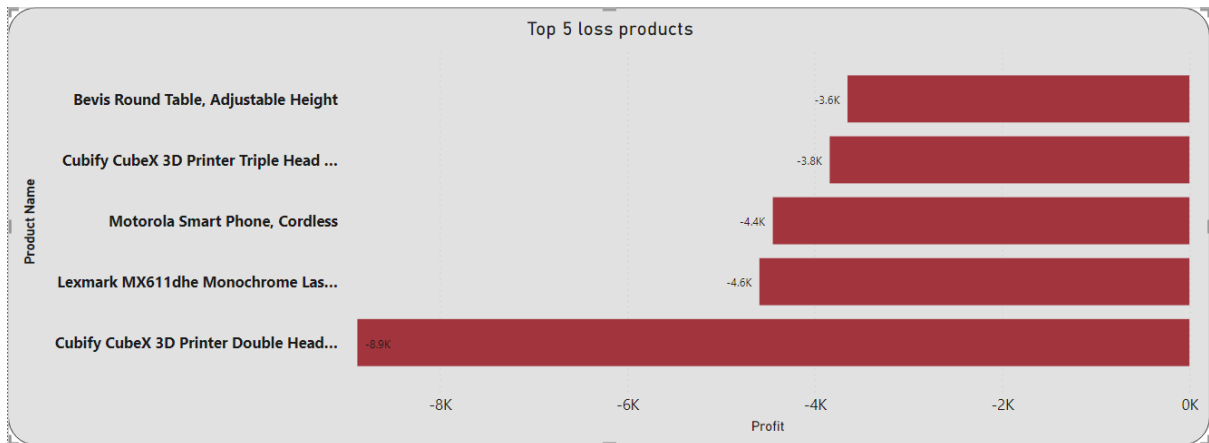
#### 8. Top 5 profit products

- From my analysis here are top 5 profit products
  - Canon image class 2200
  - Cisco smart phone full size
  - Motorola smart phone full size
  - Hover stove red
  - Sauder classic bookcase traditional



## 9. Top 5 loss products

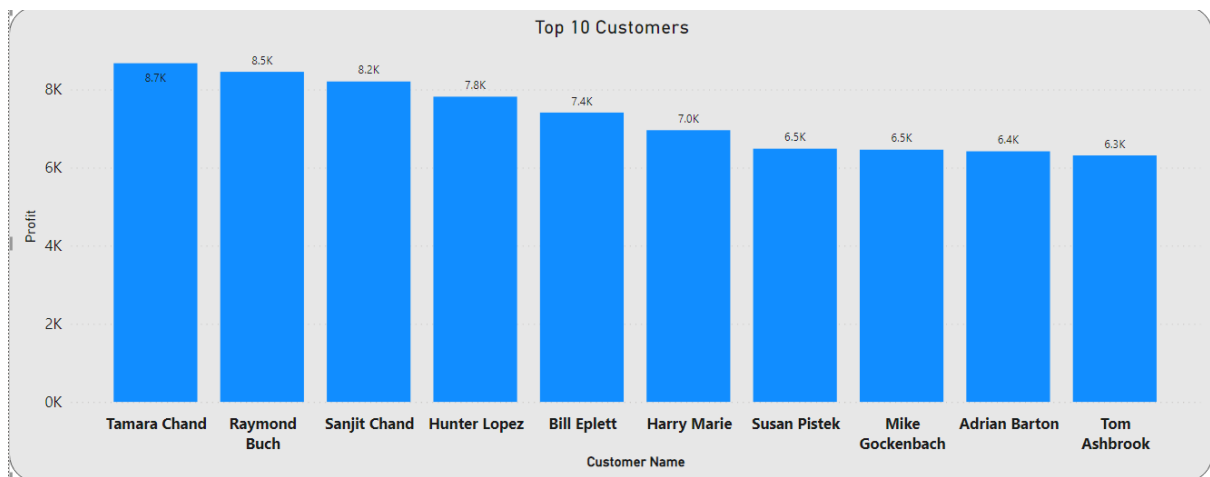
- From my analysis here are top 5 loss products
  - Bevis round table adjustable height
  - Cubify Cubex 3D printer triple head print
  - Motorola Smart case cordless
  - Lexmark MX611dhe monochrome laser printer
  - Cubify Cubex 3D printer double head print



## 10. Top 10 Customers

- Here are the 10 customers of the store
  - Tamara Chand
  - Raymond Buch
  - Sanjit Chand
  - Hunter lopez
  - Bill epilet
  - Harry marie
  - Susan Pistek

- Mike Gokenbach
- Adrin Bartok
- Top Ashbrook



#### ❖ Future additions

- Currently I am in process of adding 'Master Calendar' so that I can add following measures
  - Running Total
  - MTD Sales
  - YTD Sales
  - QTD Sales
  - Create Bookmarks
  - Create more table and matrices
  - Previous and current month sales