

Barcode UPCA



Today's Sales Report

Sun Sep 04 13:20:00 BDT 2016

Barcode UPCA



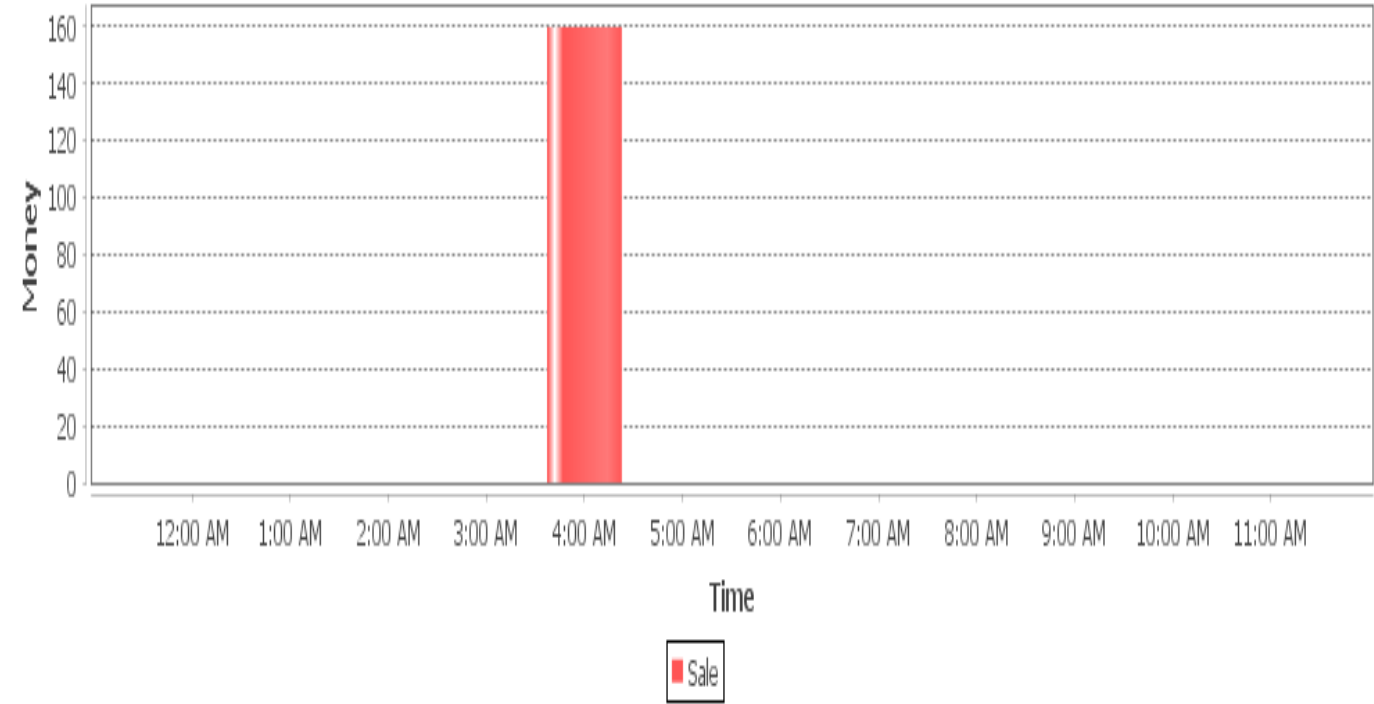
Hourly Sales Report	
Time	Total
12:00 AM	0.0 Taka
1:00 AM	0.0 Taka
2:00 AM	0.0 Taka
3:00 AM	0.0 Taka
4:00 AM	160.0 Taka
5:00 AM	0.0 Taka
6:00 AM	0.0 Taka
7:00 AM	0.0 Taka
8:00 AM	0.0 Taka
9:00 AM	0.0 Taka
10:00 AM	0.0 Taka
11:00 AM	0.0 Taka
12:00 PM	0.0 Taka
1:00 PM	0.0 Taka
2:00 PM	0.0 Taka
3:00 PM	0.0 Taka
4:00 PM	0.0 Taka
5:00 PM	0.0 Taka
6:00 PM	0.0 Taka
7:00 PM	0.0 Taka
8:00 PM	0.0 Taka
9:00 PM	0.0 Taka
10:00 PM	0.0 Taka
11:00 PM	0.0 Taka
Total Sale	160.0 Taka

Barcode UPCA

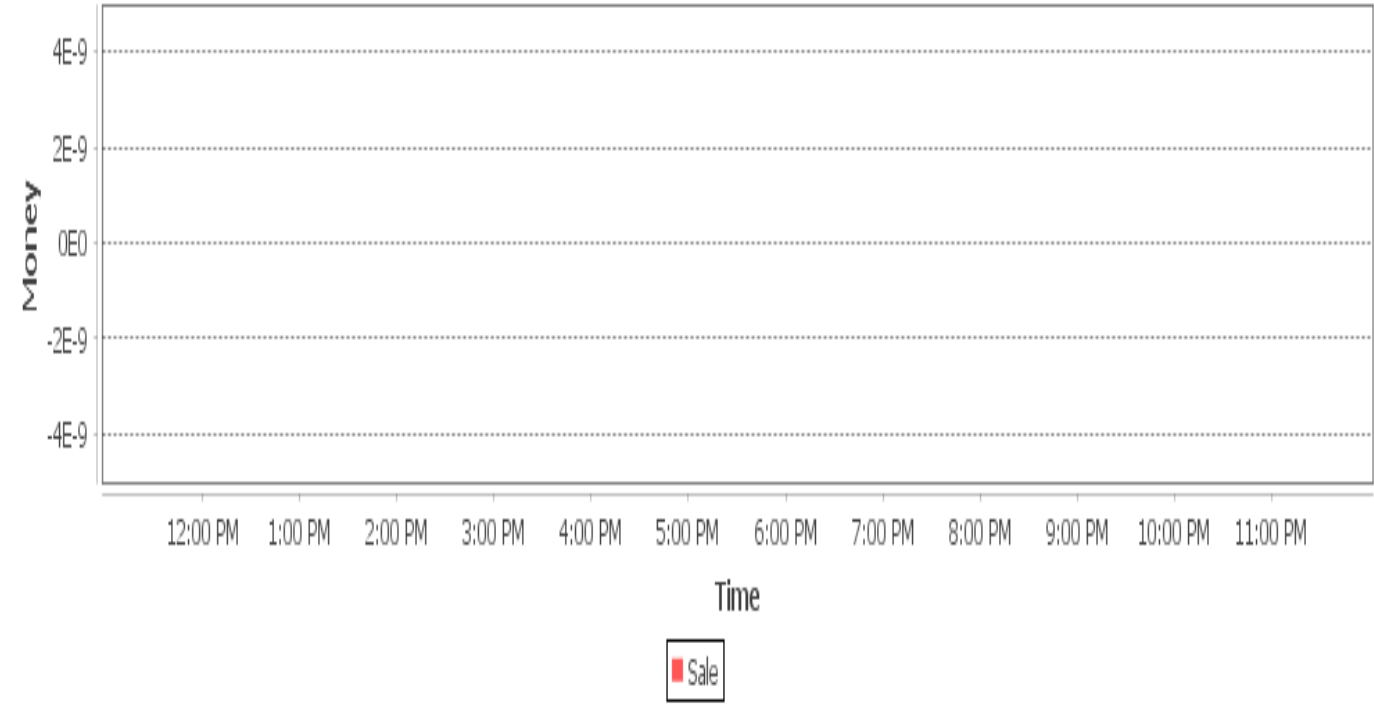


Hourly sales report in Bar Chart:

Bar Chart



Bar Chart

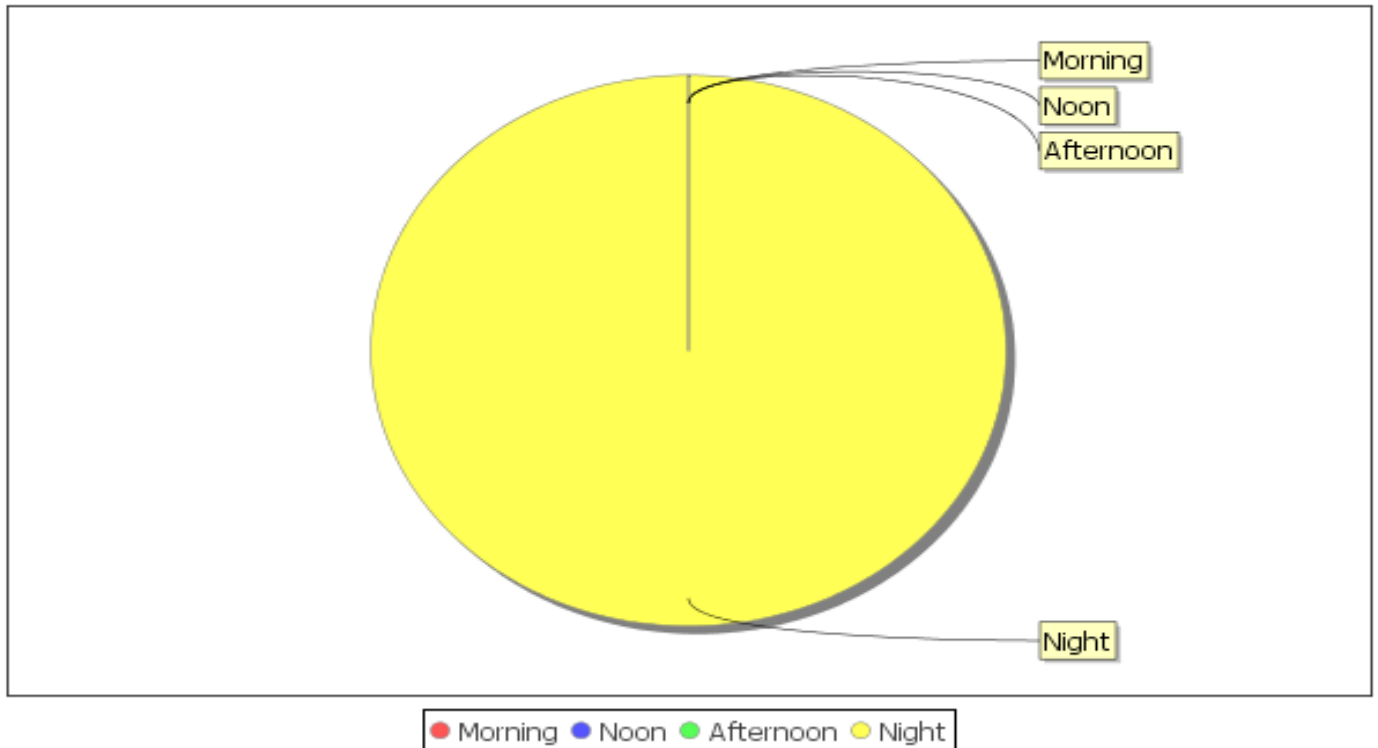


Barcode UPCA



Hourly sales report in Pie Chart:

Pie Chart



1. Highest Selling Period :Night, Time: 7:00:00-05:59:59 PM, Total Sale: 160.0 Take
2. Second Highest Selling Period :Afternoon, Time: 3:00:00-6:59:59 PM, Total Sale:0.0 Take
3. Third Highest Selling Period :Noon, Time: 11:00:00-2:59:59 PM, Total Sale:0.0 Take
4. Lowest Selling Period :Morning, Time: 06:00:00-10:59:59 AM, Total Sale:0.0 Take

Barcode UPCA



Best selling product(by sold Amount)			
Serial No.	Product	Amount	Unit
1	Pro_6	5.0	LITER
2	Pro_14	3.0	LITER
3	Pro_17	3.0	LITER
4	Pro_30	3.0	LITER
5	Pro_15	2.0	LITER
6	Pro_4	2.0	LITER
7		0.0	
8		0.0	
9		0.0	
10		0.0	
11		0.0	
12		0.0	
13		0.0	
14		0.0	
15		0.0	

Best selling product(by Total Price)			
Serial No.	Product	Total Price	Unit
1	Pro_14	30.0	LITER
2	Pro_17	30.0	LITER
3	Pro_30	30.0	LITER
4	Pro_6	30.0	LITER
5	Pro_15	20.0	LITER
6	Pro_4	20.0	LITER
7		0.0	
8		0.0	
9		0.0	
10		0.0	
11		0.0	
12		0.0	
13		0.0	
14		0.0	
15		0.0	

Barcode UPCA



Best selling product(by Total sold Times)		
Serial No.	Product	Sold Times
1	Pro_6	2
2	Pro_14	1
3	Pro_15	1
4	Pro_17	1
5	Pro_30	1
6	Pro_4	1
7		0
8		0
9		0
10		0
11		0
12		0
13		0
14		0
15		0

Best selling product(by Profit)		
Serial No.	Product	Profit
1	Pro_14	6.0
2	Pro_17	6.0
3	Pro_30	6.0
4	Pro_15	4.0
5	Pro_4	4.0
6	Pro_6	4.0
7		0.0
8		0.0
9		0.0
10		0.0
11		0.0
12		0.0
13		0.0
14		0.0
15		0.0

Barcode UPCA



Product By Loss			
Product	Sold Amount	Loss	Loss Per Unit
Pro_6	2.0 LITER	6.0 Taka	3.0 Taka

Total Profit: 24.0 Taka

Barcode UPCA



Product with Insufficient Amount			
Serial No.	Product	Existing Amount	Unit
1	Pro1	0.0	LITER
2	Pro_25	0.0	LITER
3	Pro_7	2.0	LITER
4	Pro_18	3.0	LITER
5	Pro_3	3.0	LITER
6	Pro_4	3.0	LITER
7	Pro_6	3.0	LITER
8	Pro_14	4.0	LITER
9	Pro_30	4.0	LITER
10	Pro_22	5.0	LITER

Barcode UPCA



Short Description:

Todays top 5 sold products(by number of times) were:Pro_6,Pro_14,Pro_15,Pro_17,Pro_30

-----More people need these products.

Todays top 5 sold products(by sold amount) were:Pro_6,Pro_14,Pro_17,Pro_30,Pro_15

-----You need to keep more amount of these products.

Todays top 5 profitable products were:Pro_14,Pro_17,Pro_30,Pro_15,Pro_4

-----These items helps you to make more profit.

-----Todays Total Profit was: 24.0 Taka

-----Best of luck for tomorrow-----