

OAuth 2.0 Device Flow

"On your Tablet, Phone or Computer, go to"

<https://www.google.com/device>

and enter the following code

WNRR-CHYB




Connect a device

Enter the code displayed on your device


Enter code

WNRR-CHYB

Next

 Sign in with Google

Hi Sergey

 sergey.kargopolov@swiftdeveloperblog.com

To continue, first verify it's you


Enter your password

.....



[Forgot password?](#)


Next

 Sign in with Google

project-14181410023 wants to access your Google Account

 sergey.kargopolov@swiftdeveloperblog.com

This will allow **project-14181410023** to:

- See, edit, create, and delete your spreadsheets in  Google Drive

Make sure you trust project-14181410023

You may be sharing sensitive info with this site or app.
Learn about how project-14181410023 will handle your
data by reviewing its terms of service and privacy policies.
You can always see or remove access in your
[Google Account](#).

[Learn about the risks](#)

Cancel

Allow



Success! Device connected

 sergey.kargopolov@swiftdeveloperblog.com



Continue on your device

To see all apps connected to your Google Account go to
[Google Account](#)

Requesting a Device Code

```
curl --location --request POST  
'https://oauth2.googleapis.com/device/code' \  
--header 'Content-Type: application/x-www-form-urlencoded' \  
--data-urlencode 'client_id=14181410...' \  
--data-urlencode  
'scope=https://www.googleapis.com/auth/userinfo.email'
```



```
{  
  "device_code":  
  "AH-1Ng0oneWhEfC6un25JN8v6vG9__TRoR3pLBySTGzgL6dib7A  
  HsF7rnIDb3FiBfVbM_2Hf9E9gM54IPWN0iIN3BtIH9AsATg",  
  "user_code": "GQSV-SBMX",  
  "expires_in": 1800,  
  "interval": 5,  
  "verification_url": "https://www.google.com/device"  
}
```

