









Variable	N	Hazard ratio	p
MITAScore			
<median	3382		Reference
>=median	3399		0.88 (0.81, 0.96) 0.005
Stage			
Low	4223		Reference
High	2558		2.39 (2.18, 2.61) <0.001
Age			
<65	3837		Reference
>=65	2944		1.98 (1.81, 2.16) <0.001
Gender			
Female	3452		Reference
Male	3329		1.34 (1.23, 1.47) <0.001
		1 1.5 2 2.5	