




Real-Time Crypto Analytics Dashboard

 Manual Refresh

☒ Auto-refresh every 2 seconds



Market Overview

Last update: 22:37:34 UTC

BTC/USDT

\$101,64...

↑ +0.68%

Details ▼

ETH/USDT

\$3,268.53

↑ +0.00%

Details ▼

XRP/USDT

\$2.21

↑ +0.94%

Details ▼

SOL/USDT

\$155.20

↑ +0.72%

Details ▼

DOGE/USDT

\$0.16

↓ -0.12%

Details ▼

BAT/USDT

\$0.20

↑ +0.36%

Details ▼

XYO/USDT

\$0.01

↑ +0.00%

Details ▼



Price & Volume Charts

Select symbols for price comparison

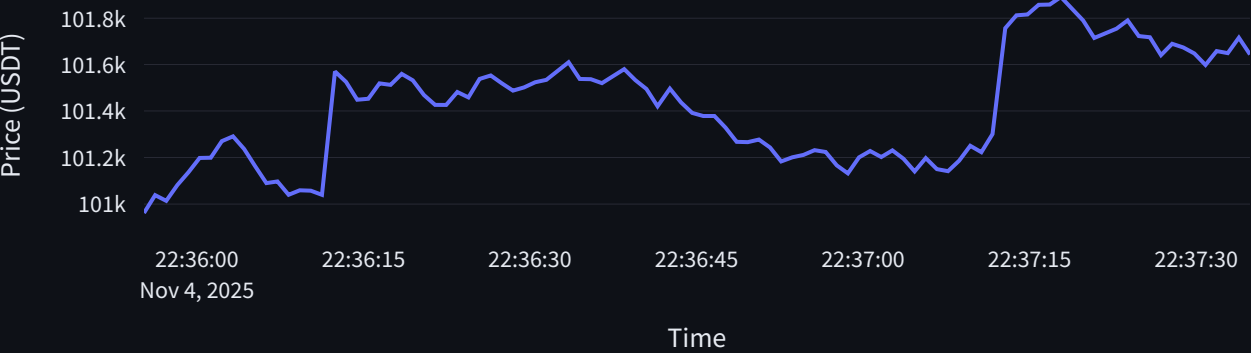
BTC/USDT × × ▼

Select symbol for volume view

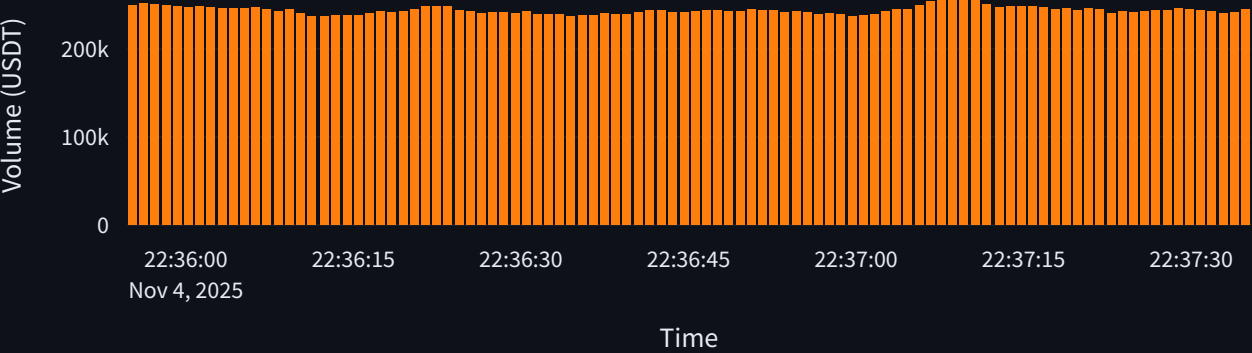
BTC/USDT ▼

☒ Use log scale ?

Price Movement



BTC/USDT Trading Volume



Recent Alerts

No recent alerts

Raw Metrics Data

	symbol	timestamp	current_price	price_change	price_change_pct	total_volume	avg_trade_size	volatility	period_high	period_low	buy_sell_ratio	trade_
34	XYO/USDT	2025-11-04T22:37:34.857491+00:00	0.0062	0	0	7,059.33	11,422.901	0	0.0062	0.0062	0.5	
29	BAT/USDT	2025-11-04T22:37:34.856353+00:00	0.1971	0.0007	0.36	22,605.05	1,149.158	0.05	0.1972	0.1963	0.51	
24	DOGE/USDT	2025-11-04T22:37:34.855183+00:00	0.1632	-0.0002	-0.12	43,201.95	2,649.3299	0.08	0.1637	0.1624	0.45	
19	SOL/USDT	2025-11-04T22:37:34.854019+00:00	155.2027	1.113	0.72	15,852.6	1.0246	0.07	155.3539	154.0764	0.54	
14	XRP/USDT	2025-11-04T22:37:34.852708+00:00	2.2124	0.0207	0.94	49,534.92	224.3442	0.1	2.2203	2.1891	0.59	
9	ETH/USDT	2025-11-04T22:37:34.851513+00:00	3,268.5255	0.1586	0	78,321.8	0.2391	0.05	3,285.63	3,267.0946	0.43	
4	BTC/USDT	2025-11-04T22:37:34.850100+00:00	101,643.5418	681.7441	0.68	244,357.84	0.0241	0.08	101,891.6731	100,961.7977	0.52	
33	XYO/USDT	2025-11-04T22:37:33.853194+00:00	0.0062	0	0	7,125.95	11,531.0456	0	0.0062	0.0062	0.49	
28	BAT/USDT	2025-11-04T22:37:33.852387+00:00	0.1971	0.0006	0.31	22,524.92	1,145.1346	0.05	0.1972	0.1963	0.51	
23	DOGE/USDT	2025-11-04T22:37:33.851565+00:00	0.1632	-0.0001	-0.06	43,059.84	2,640.6068	0.08	0.1637	0.1624	0.45	