

## Interview Insight

# Employees

158

# Consultations

5

# Interviews

1580

# Happy

497

# Neutral

522

# Unhappy

561

HUMAN RESOURCES



Happy



Neutral



Unhappy

Interview Outcome

All

Interview Number

All

Year

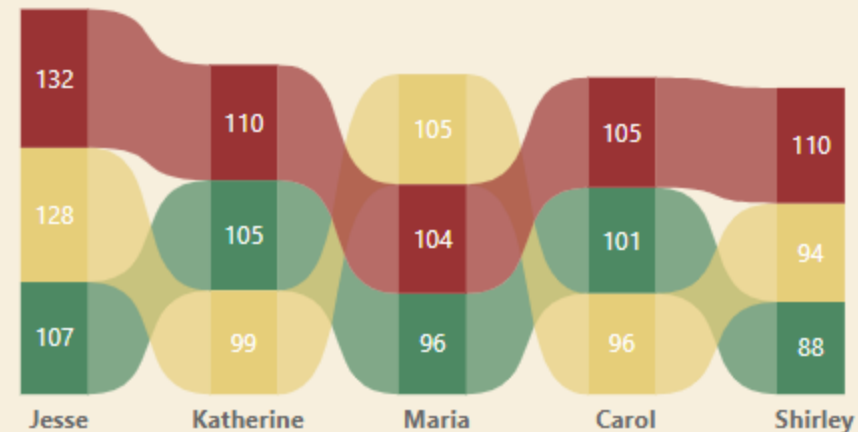
All

Clear all slicers

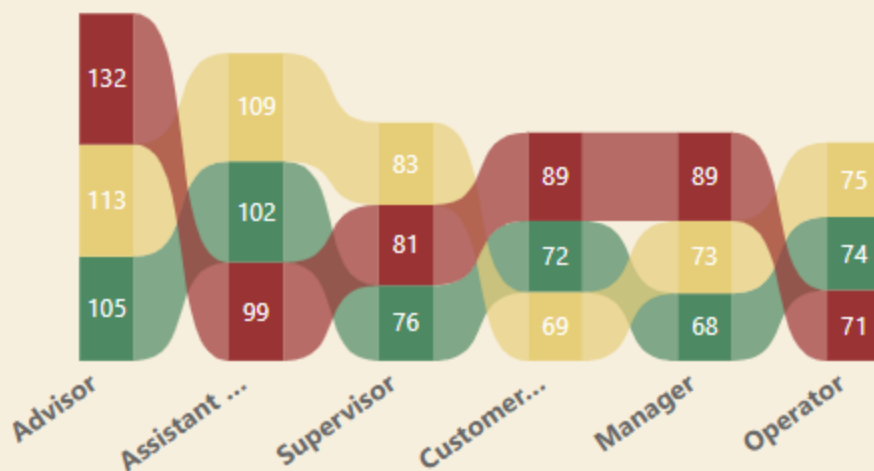
## CONSULTATIONS



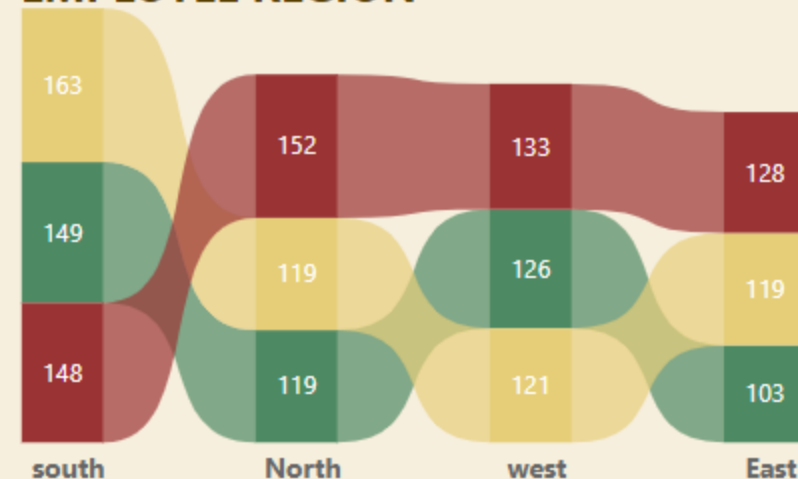
## INTERVIEWERS



## EMPLOYEE POSITION



## EMPLOYEE REGION





## Comparing between First Interview and Second Interview

# Interviews

1580

# Happy

497

# Neutral

522

# Unhappy

561



Happy

Neutral

Unhappy

### Consultations

Health

Pay Policy

Performance

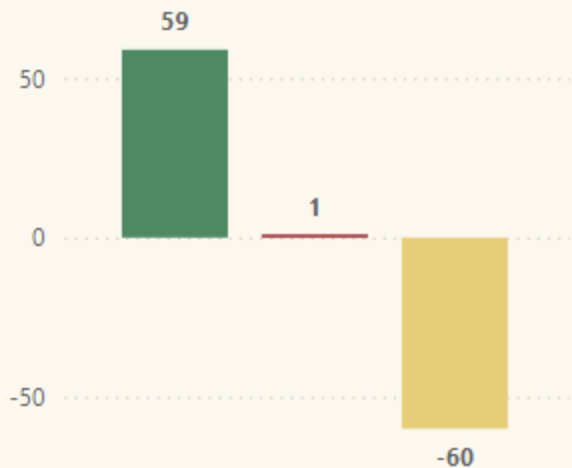
Safety

Working Hours

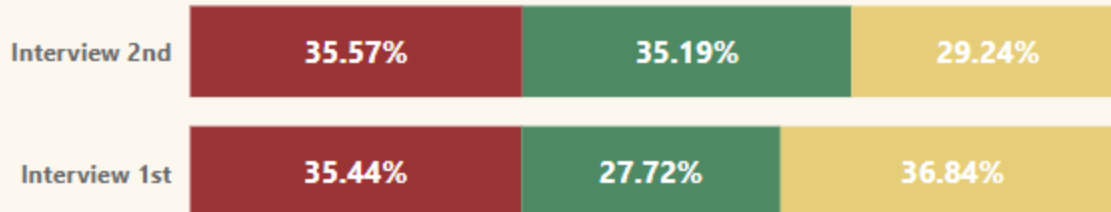
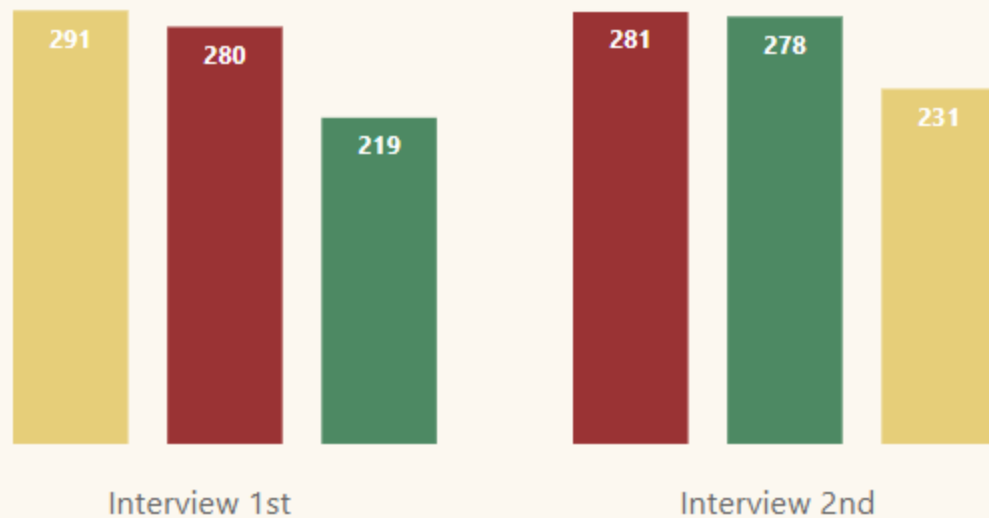
Clear all slicers

### OUTCOME BY INT2nd - INT1st

Outcome	Int2 - Int1
Happy	59
Unhappy	1
Neutral	-60

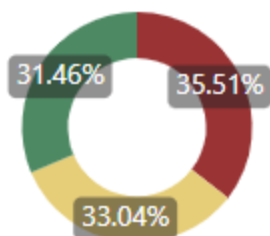


### OUTCOME BY INTERVIEW



# More About Employees

Outcome



Name

All

Position

All

Region

All

Year

All

Interview Number

All

Interview Outcome

All

Clear all slicers

Name # Happy

Adams	4
Alexander	2
Allen	3

Name # Neutral

Chapman	7
Gray	7
Barnes	6

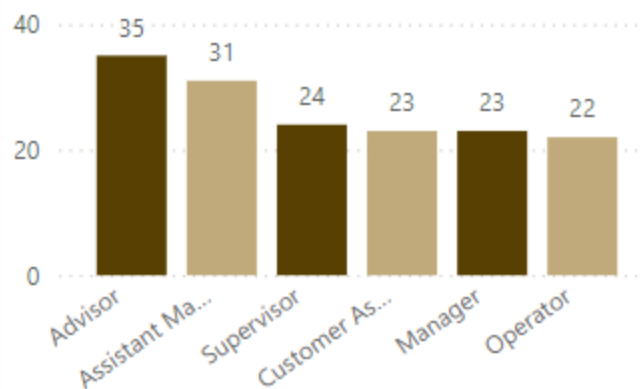
Name # Unhappy

Bailey	7
Martinez	7
Rivera	7

Employee Name Employee Position Employee Region # Outcome

Adams	Operator	North	10
Alexander	Operator	East	10
Allen	Supervisor	west	10
Alvarez	Supervisor	North	10
Anderson	Advisor	North	10
Andrews	Advisor	East	10

# Employees by Employee Position



# Employees by Employee Region

