


1. Go to Export Page.
2. Export Trans ALL or STK&PC ALL files.
3. Click Share Button at the top right corner.
4. File Explorer or File Chooser will be opened.
5. Go to Internal Storage/Download/Export.
6. Choose files (For multiple files -> Long press click and select multiple files)
7. After choose file, click select
8. Go back to app and choose google drive to share
9. Click Save files and files will be uploaded to Google Drive

← ICC(OLD MASTER) 

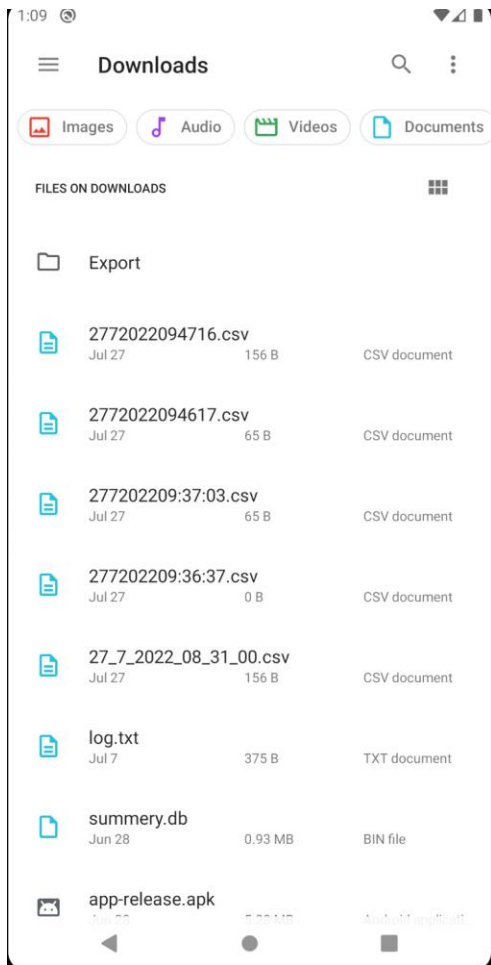
Click Item to Export Long Press to delete

SETTING

CheckDate	ST_CODE	BUSI_PRD	CORNER	Item
09/07/2020	10230029	AIL-	008	214








TRAN ALL

STK&PC ALL

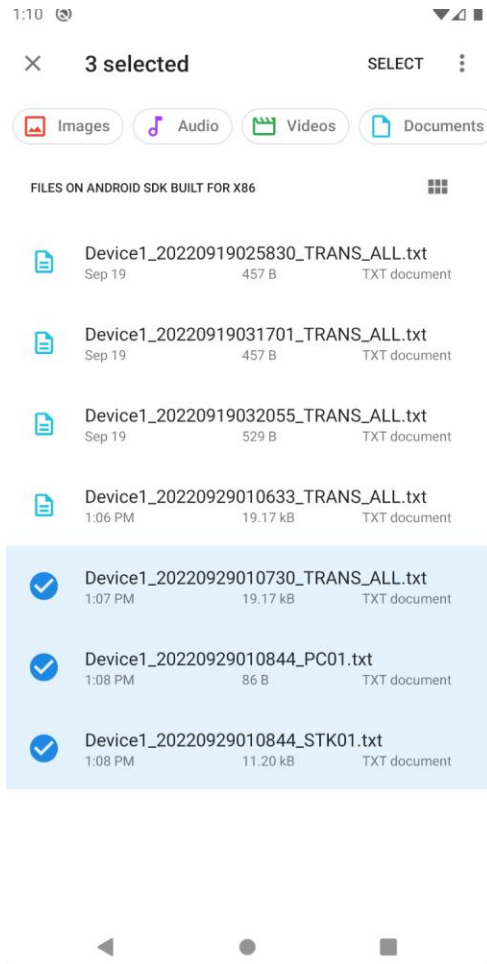


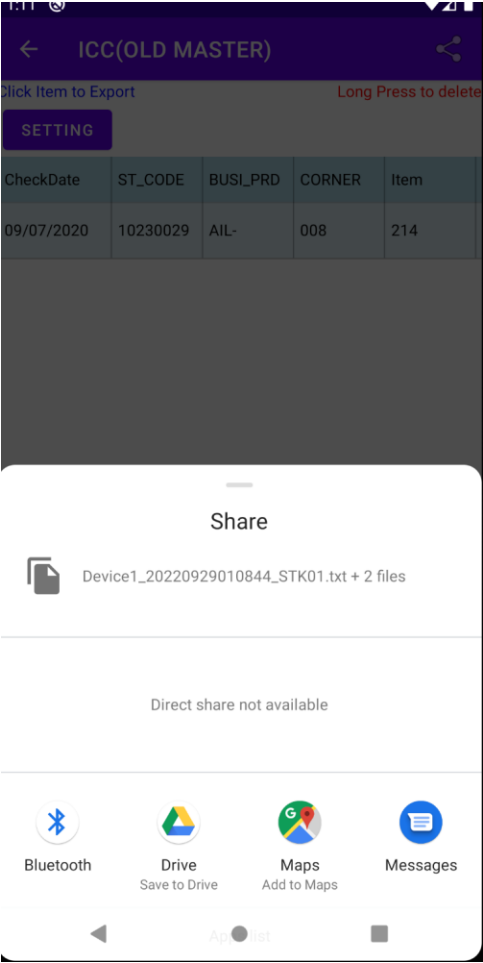
FILES ON ANDROID SDK BUILT FOR X86



-  Device1_20220919025830_TRANS_ALL.txt
Sep 19 457 B TXT document
-  Device1_20220919031701_TRANS_ALL.txt
Sep 19 457 B TXT document
-  Device1_20220919032055_TRANS_ALL.txt
Sep 19 529 B TXT document
-  Device1_20220929010633_TRANS_ALL.txt
1:06 PM 19.17 kB TXT document
-  Device1_20220929010730_TRANS_ALL.txt
1:07 PM 19.17 kB TXT document
-  Device1_20220929010844_PC01.txt
1:08 PM 86 B TXT document
-  Device1_20220929010844_STK01.txt
1:08 PM 11.20 kB TXT document







1:11



Save to Drive

Document titles

Device1_20220929010844_STK01.txt
Device1_20220929010844_PC01.txt
Device1_20220929010730_TRANS_ALL.tx
t

Account

niznimoo8882@gmail.com

Folder

 My Drive

Cancel Save



