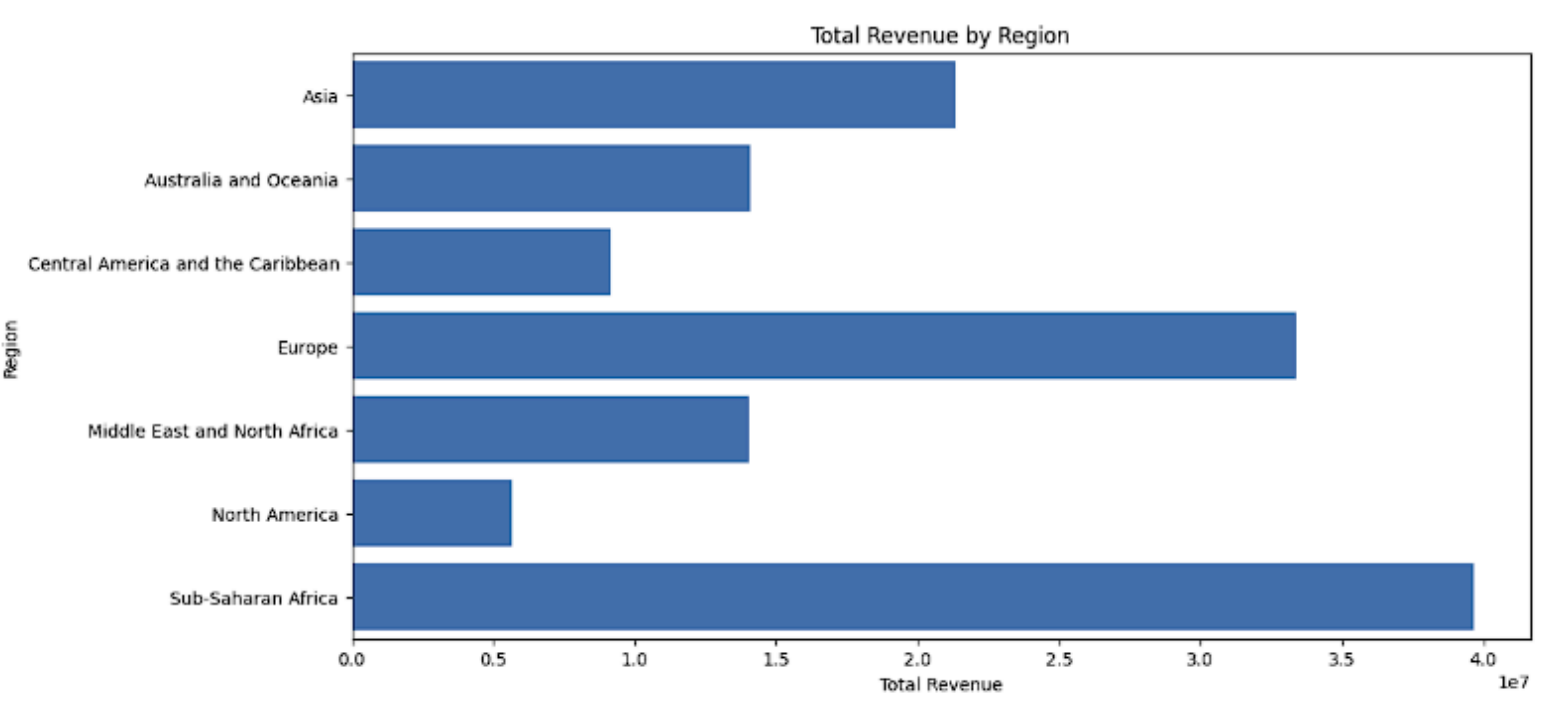
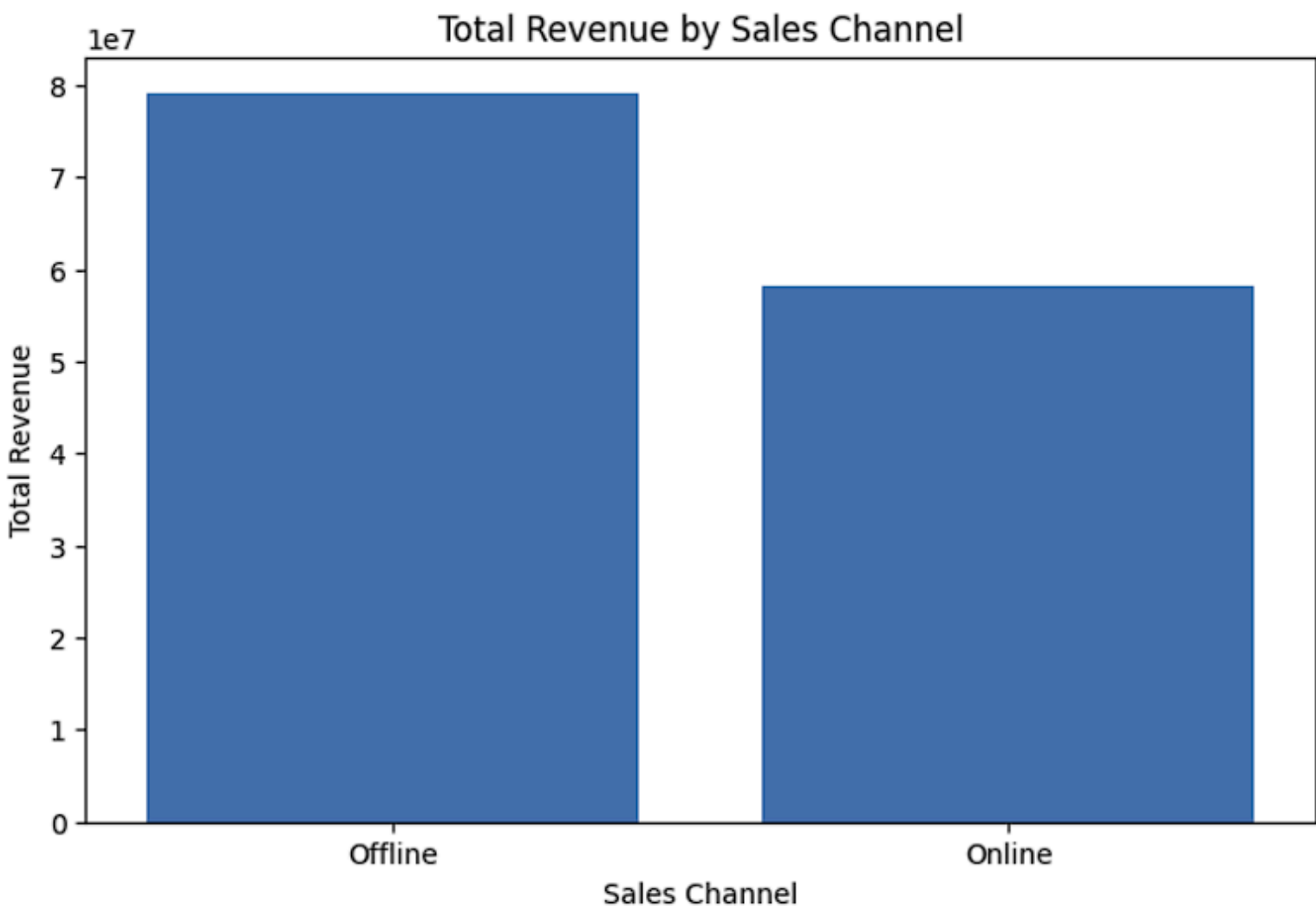


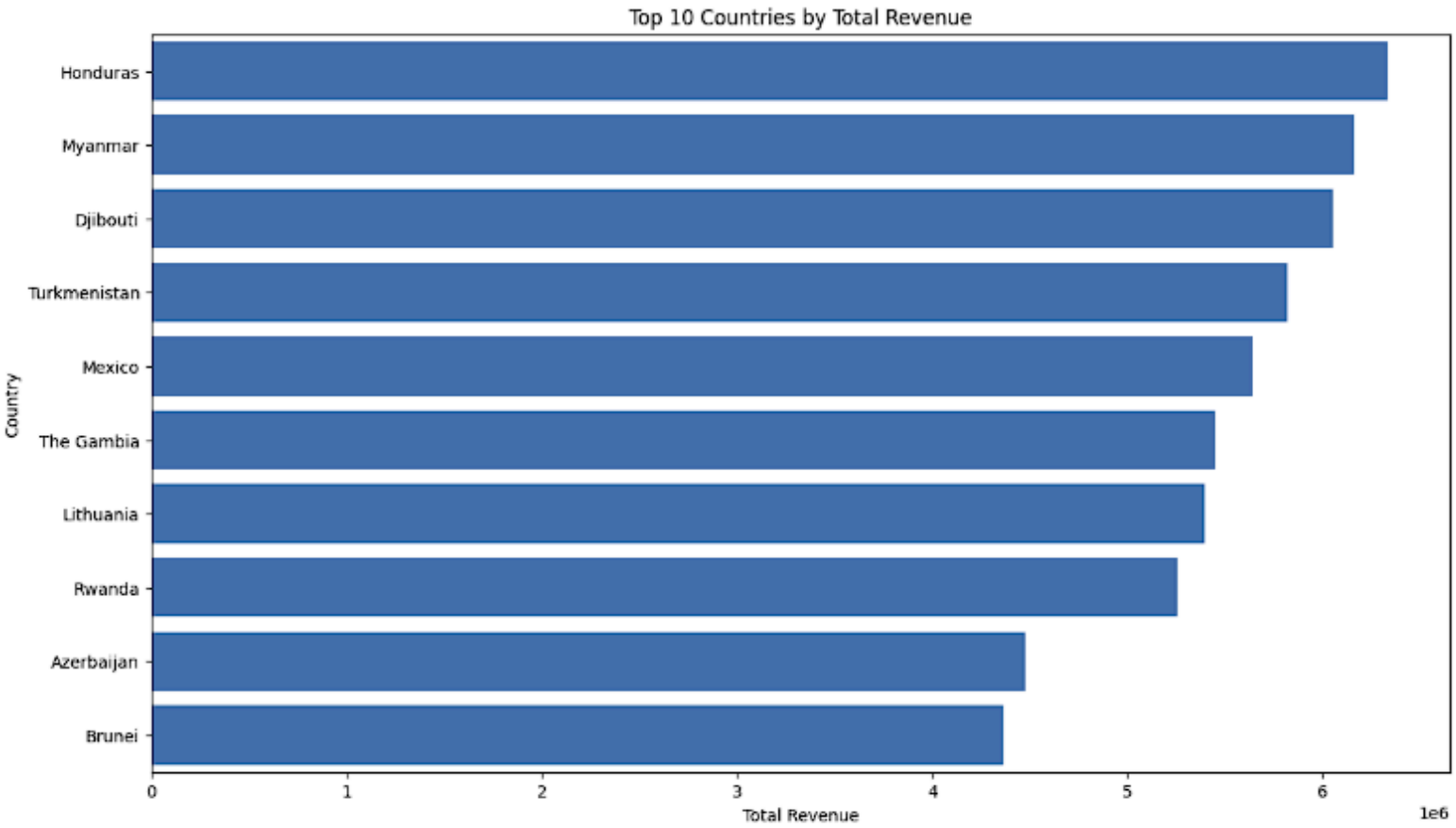
	Region	Total Revenue	Total Cost	Total Profit
0	Asia	21347091.02	15233245.15	6113845.87
1	Australia and Oceania	14094265.13	9372105.10	4722160.03
2	Central America and the Caribbean	9170385.49	6323477.64	2846907.85
3	Europe	33368932.11	22285993.48	11082938.63
4	Middle East and North Africa	14052706.58	8291514.72	5761191.86
5	North America	5643356.55	4185413.79	1457942.76
6	Sub-Saharan Africa	39672031.43	27488820.03	12183211.40



	Sales Channel	Total Revenue	Total Cost	Total Profit
0	Offline	79094809.20	54174082.53	24920726.67
1	Online	58253959.11	39006487.38	19247471.73



	Country	Total Revenue
24	Honduras	6336545.48
46	Myanmar	6161257.90
16	Djibouti	6052890.86
72	Turkmenistan	5822036.20
41	Mexico	5643356.55
71	The Gambia	5449517.95
35	Lithuania	5396577.27
56	Rwanda	5253769.42
4	Azerbaijan	4478800.21
7	Brunei	4368316.68



	Order Priority		Total Revenue	Total Cost	Total Profit
0	C		18855063.05	12106734.59	6748328.46
1	H		48749546.05	31857946.47	16891599.58
2	L		36628127.46	25769399.60	10858727.86
3	M		33116031.75	23446489.25	9669542.50



Out[15]:

	YearMonth	Total Revenue
0	2010-02	3410661.12
1	2010-05	2587973.26
2	2010-06	1082418.40
3	2010-10	6064933.75
4	2010-11	3458252.00
5	2010-12	2581786.39
6	2011-01	1042225.35
7	2011-02	387002.20
8	2011-04	2798046.49
9	2011-05	272410.45
10	2011-06	19103.44
11	2011-07	97040.64
12	2011-09	574951.92
13	2011-11	5938385.58

14	2012-01	1012884.00
15	2012-02	6707849.42
16	2012-03	994765.42
17	2012-04	4556012.38
18	2012-05	3782781.82
19	2012-06	2132075.27
20	2012-07	4445093.92
21	2012-08	576782.80
22	2012-09	4648152.72
23	2012-10	3042246.77
24	2013-02	3296425.02
25	2013-03	835759.10
26	2013-04	3262562.10
27	2013-06	1352867.40
28	2013-07	8545511.20

24	2013-02	3296425.02
25	2013-03	835759.10
26	2013-04	3262562.10
27	2013-06	1352867.40
28	2013-07	8545511.20
29	2013-08	89623.98
30	2013-09	71253.21
31	2013-10	2702770.40
32	2013-12	173676.25
33	2014-02	1819660.25
34	2014-04	4510578.10
35	2014-05	3060338.59
36	2014-06	75591.66
37	2014-07	688641.85
38	2014-08	455479.04
39	2014-09	20404.74

37	2014-07	688641.85
38	2014-08	455479.04
39	2014-09	20404.71
40	2014-10	1352370.65
41	2014-11	4647149.58
42	2015-01	5513227.50
43	2015-02	2003911.12
44	2015-04	1059987.26
45	2015-07	1292409.45
46	2015-08	6279.09
47	2015-10	1904138.04
48	2015-11	648030.40
49	2016-03	197883.40
50	2016-05	414371.10
51	2016-06	568269.60
52	2016-07	688641.85

45	2015-07	1292409.45
46	2015-08	6279.09
47	2015-10	1904138.04
48	2015-11	648030.40
49	2016-03	197883.40
50	2016-05	414371.10
51	2016-06	568269.60
52	2016-07	600821.44
53	2016-10	221117.00
54	2016-11	5876405.20
55	2016-12	4493999.48
56	2017-01	2914130.27
57	2017-02	7115008.64
58	2017-03	246415.95
59	2017-05	3097864.77

