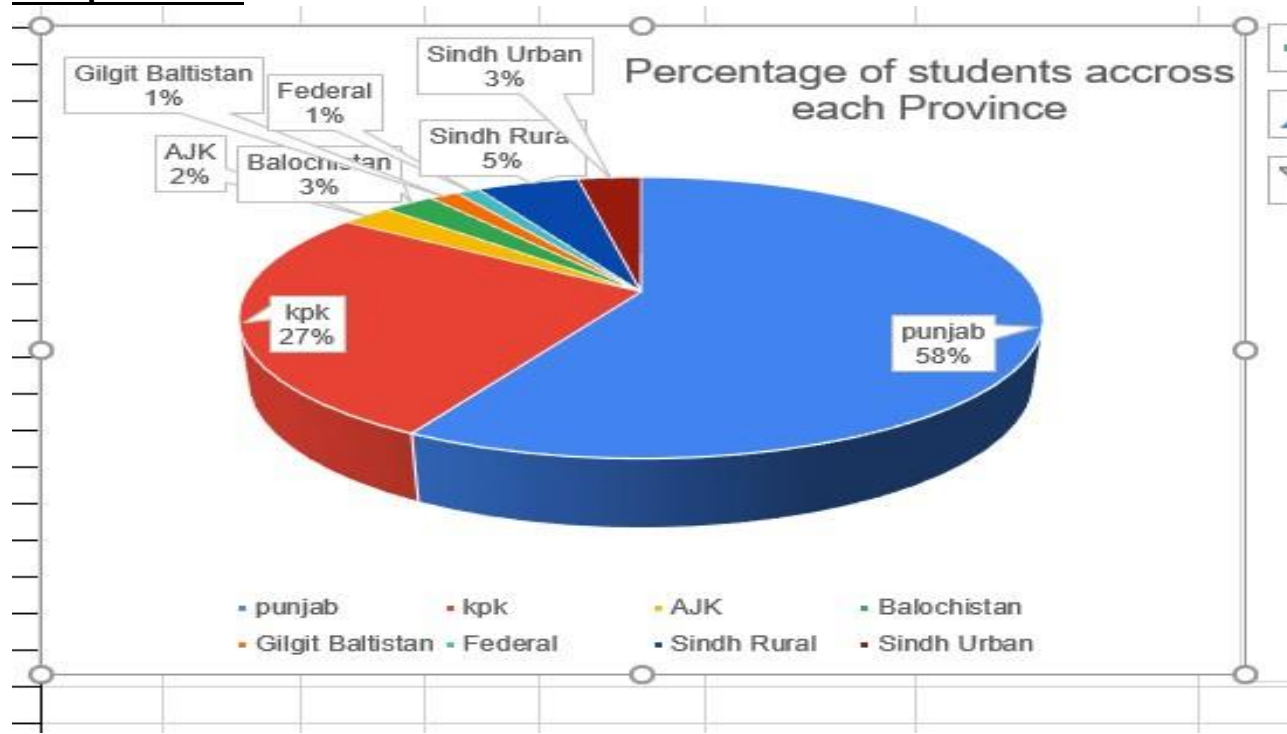


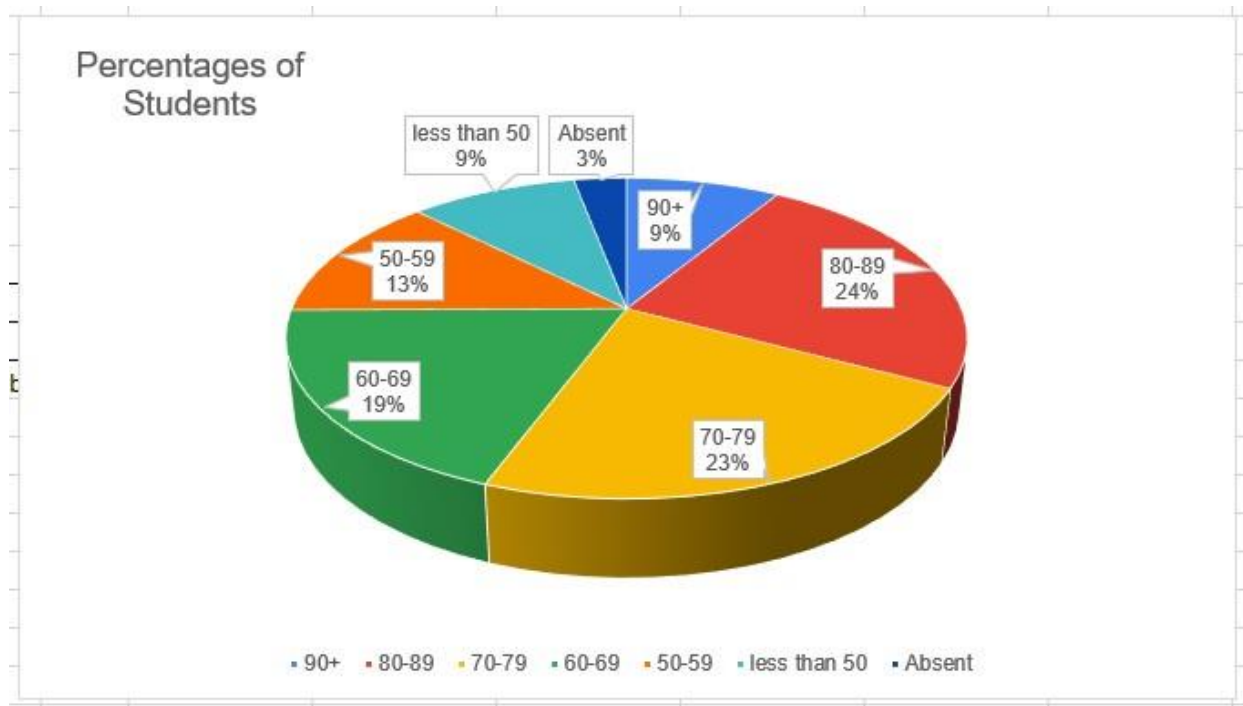
MDCAT Result 2020:

Roll Number	Student Name	Province	Marks	Percentage
1100001	AREEBA RIZWAN	PUNJAB	110	55
1100002	WAQAS RAHMAN	KHYBER PAKHTUNKHWA	161	80.5
1100003	AHMAD KHAN	KHYBER PAKHTUNKHWA	129	64.5
1100004	MAHNOOR	PUNJAB	132	66
1100005	KAMRAN SARWAR	PUNJAB	172	86
1100006	ABEERA	PUNJAB	127	63.5
1100007	FATIMA HASNAT	PUNJAB	165	82.5
1100008	AYMA AZHAR	PUNJAB	175	87.5
1100009	SHANZA BIBI	PUNJAB	Absent	Absent
1100010	JUNAID AHMAD	KHYBER PAKHTUNKHWA	144	72
1100011	ALI ASAD	PUNJAB	170	85
1100012	MUHAMMAD SHAIGAN ALI	PUNJAB	189	94.5
1100013	MALAICA IMTIAZ	PUNJAB	161	80.5
1100014	MUBASHIR RAZA	PUNJAB	158	79
1100015	MUHAMMAD FAHAD AKRAM	PUNJAB	176	88
1100016	MUHAMMAD UMER FAROOQ MUJAHID	PUNJAB	121	60.5
1100017	MUHAMMAD IBRAHIM CHEEMA	PUNJAB	161	80.5
1100018	TAWAKKAL HUSSAIN	PUNJAB	99	49.5
1100019	UNSA AZAM	PUNJAB	181	90.5
1100020	HASSAN NAWAZ	PUNJAB	95	47.5

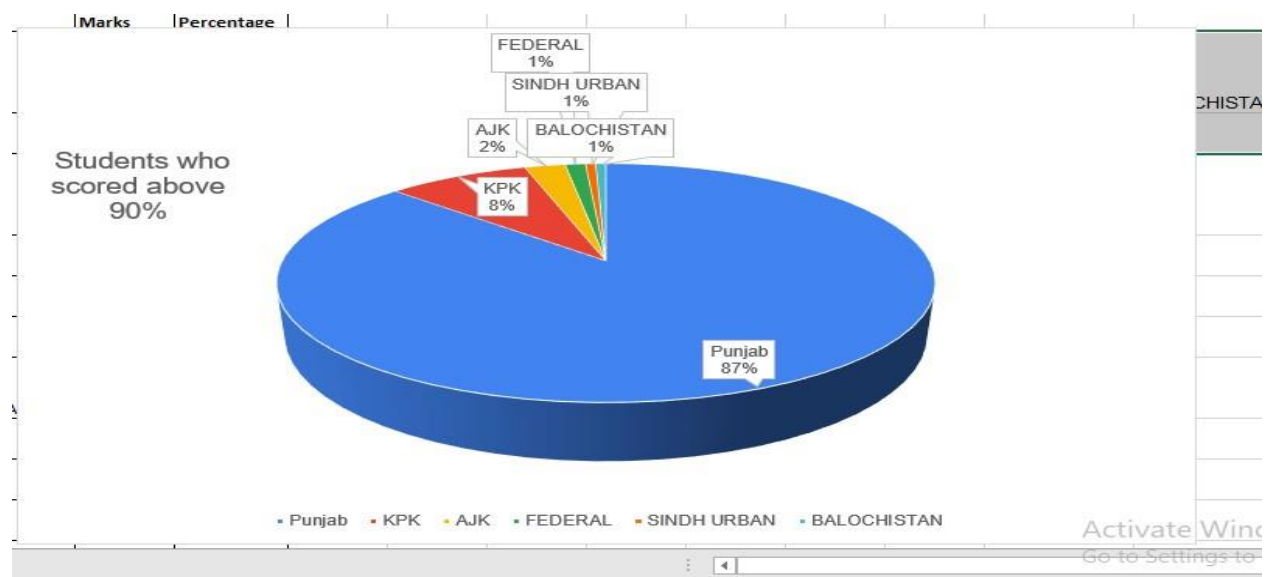
Interpretation:



By Analyzing the data of MDCAT 2020 We can say that most of the students are from Punjab and Khyber Pakhtunkhwa and very less from Gilgit Baltistan and Federal.



By analyzing this pie chart, we can say that most of the students MDCAT score lies in between (70-90%).



By analyzing this pie chart, we can say that most of the students who got 90+% marks are from Punjab.

1101193	ALEEZA SAFEER	PUNJAB	195	97.5		
1500729	AMBER FATIMA	PUNJAB	195	97.5		

Aleeza Safeer and Amber Fatima from Punjab topped the MCAT 2020 by taking 97.5% marks

