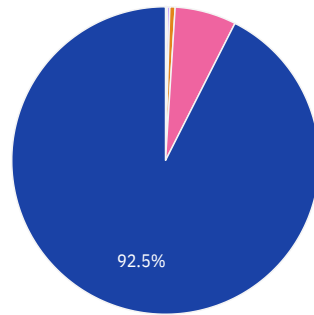


Tab 1

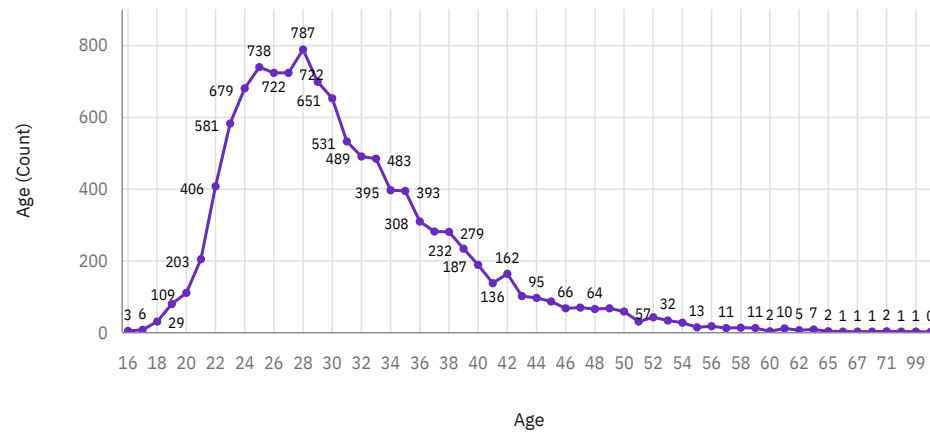
Respondent classified by Gender

Gender

- (no value)
- Woman;Man;Non-binary, genderqueer,...
- Woman;Non-binary, genderqueer,...
- Woman
- Man;Non-binary, genderqueer, or ...
- Man
- Woman;Man
- Non-binary, genderqueer, or gend...

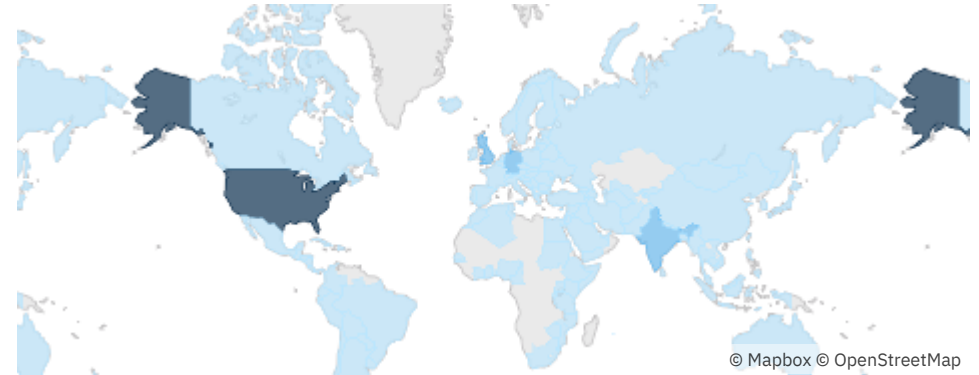


Number of Respondents by Age



Respondent by Country

Country (Count)



Gender by EdLevel colored by Gender

Gender

- (no value)
- Non-binary, genderqueer, or gend...
- Woman;Man;Non-binary, genderqueer,...
- Man
- Woman
- Man;Non-binary, genderqueer, or ...
- Woman;Man
- Woman;Non-binary, genderqueer,...

